

CIN No.: L51909GJ2014PLC078227

GST No.: 24AAECT8906D1ZG

Date: 26th July, 2023

BSE Limited 14th Floor, P. J. Towers, Dalal Street, Fort, Mumbai – 400001. Stock ID: TLL Scrip Code: 543616

Sub: Earnings Presentation-Q1FY24.

Pursuant to Regulation 30 of SEBI (Listing Obligations and Disclosure Requirements) Regulations, 2015, please find enclosed herewith Earnings Presentation for the quarter ended 30th June, 2023 (Q1FY24),

Kindly take the above on record.

Thanking You,

Yours faithfully,

For Trident Lifeline Limited

KUNAL AMRISHBHAI CHAUHAN Digitally signed by KUNAL AMRISHBHAI CHAUHAN Date: 2023.07.26 15:45:25 +05'30'

CS Kunal Amrishbhai Chauhan Company Secretary & Compliance Officer

Encl. As Above

Corporate Office: 2001, 2nd Floor, APMC, Krushi Bazar, Falsawadi, Ring Road, Surat-395003, Gujarat, INDIA. Tel: +91 261 2490224, 2490225





Inside the document

Pg. 03 _ Company Overview


Pg. 09 _ Expansive Product Portfolio

Pg. 14 _ Growing Global Footprint

Pg. 19 _ Leadership

Pg. 21 _ Strategy & Investment Rationale

Pg. 24 _ Financials & Management Commentary



Company Overview

Introduction to Trident Lifeline

About us

Trident Lifeline Limited ("Trident Lifeline" or "the Company") is a diversified pharmaceutical Company with business operations spanning manufacturing formulations under its own brands, loan license model and contract manufacturing model.

Trident has a formidable presence in India, as well as African, Latin America, and East Asian countries.

Vision

To be a leading pharmaceutical company globally by providing high-quality, affordable, and innovative solutions in medicine and treatment.

A growing force in **pharmaceutical formulations export**.

490

Export market products registered

1,261

Export market product registrations in process

27

Countries present in globally



Mission

To make a distinguished position in pharmaceutical exports through unparalleled quality and reliability.

Asset-light third-party contract manufacturing model.

Third-party

Contract manufacturing model

Strategic M&A

Strategic investments in valuable manufacturing assets to strengthen existing business model

Note – Product Registration Data as on March 31, 2023

Superior Business Model



490

Export market products registered 1,261

Export market product registrations in process

Countries present in globally

Asset-light

Contract manufacturing model, thus involving no investment in manufacturing capacities

State-of-art

State-of-art units catering to Trident's growing requirements

Strategic M&A

Strategic investments in valuable manufacturing assets to strengthen business model

Sales team

Dedicated sales and marketing team

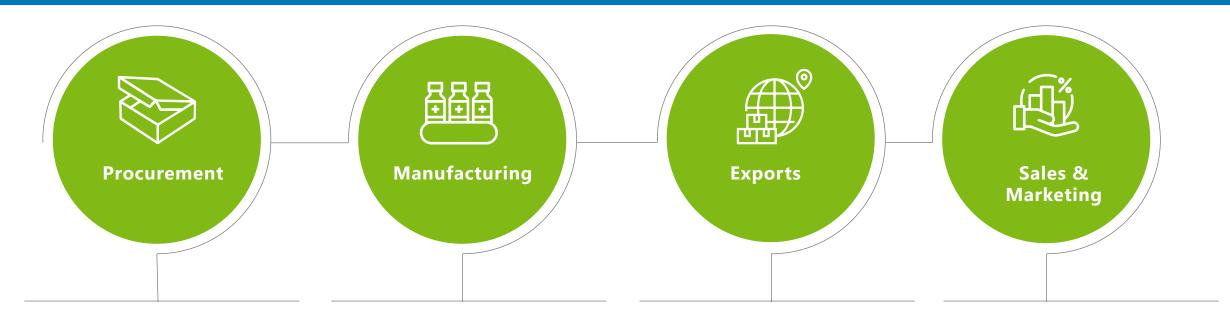
Distribution

Associated with many global dealers & distributors, B2B channel partners and merchant exporters

Regional heads

Dedicated country & continent heads to look after all key markets

Presence across Value Chain



Complete control over supplychain, procurement done by Trident Lifeline including:

- Raw Materials
- Packaging Materials

- Third-party contract manufacturing
- Contract manufacturing at multiple plants registered with respective foreign healthcare authorities
- Engaged in direct exports under own brands & product registrations
- In addition, also engages in bulk exports to B2B players, or via merchant exporters
- Dedicated sales & marketing team for branded sales
- On ground dealers & distributors
- Ultimate goal is to establish brand recall for own brands in each export market



Strengthening Presence Across Value Chain

Strategic Acquisition of TNS Pharma Private Limited



51%

Q2FY24

Expected Date of Commissioning Manufacturing Facility

Classified as a subsidiary with effect from 21st December 2022

Sachin GIDC
Upcoming Facility Located at:

Upcoming Manufacturing Capacity at TNS



Strengthening Presence Across Value Chain (continued)

Strategic Acquisition of **TLL Herbal Limited**

Strategic Acquisition of Tricorp Industries Limited

51%

Total Equity Stake Proposed To Be Acquired

In the business of herbal products.

18%

Total Equity Stake Acquired

In the business of intermediates for specialty chemicals, agrochemicals, adhesives, human & veterinary APIs.





Expansive Product Portfolio



Expansive Product Portfolio

The Company's growing portfolio of products spans over



Product categories

- ► Anti Bacterial
- ► Anti Diarrheal
- ► Anti Fungal
- ► Anti Malarial
- ► Anti Diabetic
- ► Dental Cure
- ► Proton Pump Inhibitor
- ► Anti Protozoal
- ► Anti Histamine
- ► Anti Hypertensive drugs
- ► Anti Lipidemic Drug
- ► Anti Parasitic
- ► Multivitamin
- ► Multimineral
- ► Nutraceutical
- ► Non-steroidal anti-inflammatory drug (NSAIDS)



Expansive Product Portfolio (continued)

The Company's growing portfolio of products spans over



Product Categories

12





Therapeutic Categories

16



Product categories

- ► Capsule
- ► Tablet
- ► Liquid Ointment
- ► Gel
- ► Ice Gel
- Mouthwash
- ► Paste
- ► Solution
- ► Suspension
- ► Toothpaste
- ► Syrup
- ► Cream







Expansive Product Portfolio (continued)











































Expansive Product Portfolio (continued)



Tablets are by far the largest product category



Followed by **capsules** being the second largest

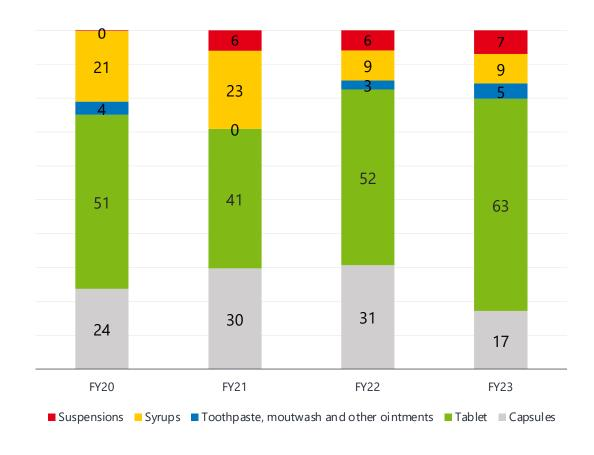






Going forward, the Company plans on adding more formulation categories in its portfolio.

Revenue Break-up: Product Categories (In %)







Growing Global Footprint



Growing Geographical Footprint

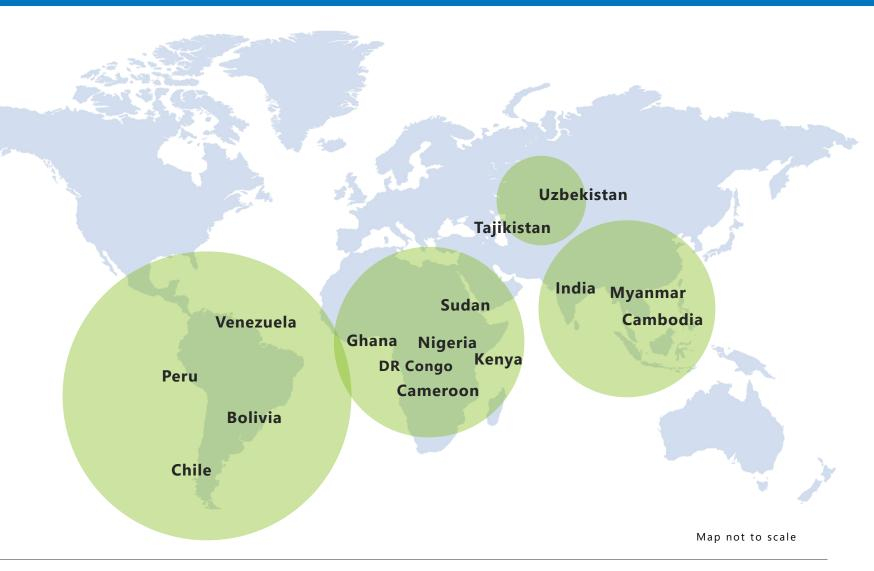
Trident Lifeline has a **growing** geographical footprint and a formidable presence export markets such as African, Latin American, CIS and East Asian countries.



Countries where products are registered



Countries where products are under registration





Geographical Revenue Mix

Being an export-oriented Company, Trident has been constantly increasing the share of exports in its revenue-mix The share of exports have increased from 55% in FY20 to 76% in FY23

- Africa is a major export market for the company
- Followed by increasing share in **Asian** countries such as Cambodia

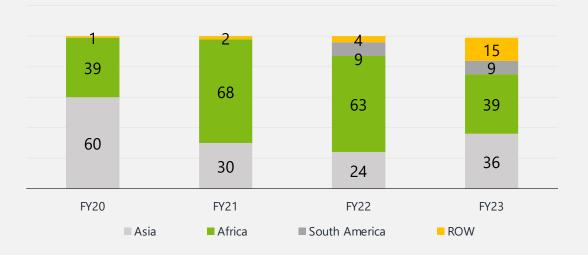
Other key markets for the Company include

- India
- Venezuela
- Cameroon

Revenue Break-up: Exports & Domestic



Revenue Break-up: Continent-wise



Note – Exports also includes merchant exports



Bolstering Export Growth



Trident Lifeline has been making consistent, upfront investments in **export product registrations** to bolster revenue growth



Export product registrations are a painstaking task, involving **significant gestation period** of 1.5 to 3 years.



The Company also needs to register the facilities of its contract manufacturing partners before beginning product registrations.



Till date, the Company has **1,751 product registration applications**, of which 490 have been registered, and many other applications are in advance stages of registrations

Note - Product Registration Data as on June 30, 2023





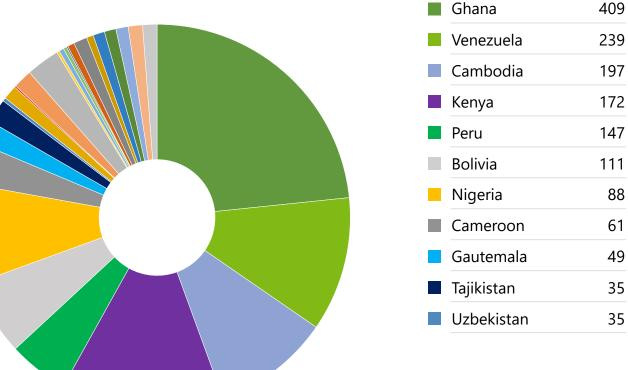
Bolstering Export Growth (continued)

Ghana, Venezuela, Cambodia & Kenya combined accounts for ~60% the total product registered and under registration.

Ghana has total 409 products registered & under registration, followed by Venezuela, Cambodia and Kenya.

Increasing efforts in markets like Peru, Cameroon, Guatemala, Tajikistan and Uzbekistan.







Note - Data as on March 31, 2023





Leadership



Board of Directors

Mr. Hardik Jigishkumar Desai

Mr. Hardik Jigishkumar aged 45 years is Promoter-Chairman and Executive Director of the Company.

He possess 9 years of experience in the field of pharmaceuticals and decades of experience in textiles. He is responsible for the overall management of the Company.

Mr. Shravan Harikrishna Patel

Mr. Shravan Harikrishna Patel aged 29 years is Managing Director of the Company. .

He possess 4 years of experience in the field of pharmaceuticals. He is responsible for the procurement function of the Company.

Mr. Mayurkumar Mansukhbhai Gajera

Mr. Mayurkumar Mansukhbhai Gajera aged 38 years is Whole Time Director of the Company.

He possess 4 years of experience in the field of pharmaceuticals. He is responsible for the sales & procurement function of the Company.

Mrs. Maniya Hardik Desai

Mrs. Maniya Hardik Desai aged 38 Years is Non- Executive Director of the Company.

She possess 6 years of experience in the field of pharmaceuticals.

Ms. Aena Surana

Ms. Aena Surana aged 24 years is an Independent Director of the Company.

She possess around a year of experience in the field of content strategy & copywriting.

Dr. Mishal Shailesh Patel

Dr. Mishal Shailesh Patel has been recently appointed as an Independent Director to the Company.

Dr. Patel is a consultant pediatric surgeon at numerous hospitals. His qualifications includes MBBS, MS (General Surgery), MCh (Pediatric Surgery) Gold Medalist, MRCS (Edinburgh)





Strategy & Investment Rationale



Strategic Priorities



Continuous investments in product registrations

- 300-400 additional product registrations
- outlay for product



Expanding intellectual property registrations



Strengthening supply chain



Building sales & marketing prowess



Expand product portfolio

- each year
- ₹5-6 crore of capital registrations each year
- Registering brand's trademark – over 64 brands registered
- Strengthen brand recall and build B2C business in export markets
- Strengthening strategic tie-ups with third-party contract manufacturers
- Getting contract manufacturers WHO-GMP certified, and accredited from global healthcare authorities
- · Expanding dedicated sales & marketing team
- Appoint country & geographical sales **heads** for every market
- Grow product portfolio in a clustered manner, with at least 50-**100 registrations** in each key market
- Add newer formulations & therapeutic categories in the portfolio
- Adding molecules going off-patent in coming years



Investment Rationale

- Trident's business model reaps backloaded investment benefits of product registrations
- Current product registration investments will reap benefits after 2-3 years
- Investments in manufacturing capacities are made by third-party contract manufacturers
- Trident's investments are limited to product registrations and sales & marketing efforts, allowing for superior ROCEs once the business scales-up



- 1,261 registrations in pipeline spread over 27 countries, with many registrations under advance stages of the approval
- Post registrations, potential to grow top line significantly
- The Company is increasing focus on molecules going off-patent in developed markets
- Introduction of these molecules in Company's market possesses superior growth opportunities & potential for better profitability margins



Financials & Management Commentary



Quarterly Profit & Loss Snapshot

(₹ in Lakh)

				(VIII Lakii)
Particulars	Q1FY24	Q4FY23	Q1FY23	YOY Change (%)
Total Revenue	897.14	909.51	598.08	50%
Total Operating Expenses	687.84	650.79	510.71	35%
EBITDA	209.3	258.72	87.37	140%
EBITDA (%)	23%	28%	15%	+872 BPS
Interest Cost	9.88	15.41	8.20	20%
Depreciation & Amortisation	13.34	11.76	9.12	46%
Profit Before Taxes	186.08	231.55	70.05	166%
Profit After Taxes	140.3	197.77	70.05	100%
Earning Per Share (₹)	1.22	1.72	0.88	39%

+50% YOY
Revenue growth in Q1FY24

+140% YOY EBITDA growth in Q1FY24

+ 100% YOY
PAT growth in Q1FY24

Management Commentary

- Trident Lifeline continues its impressive financial performance, commencing the new financial year on a high note. The company achieved a remarkable 50% year-on-year growth in its topline, with Total Income reaching ₹897.14 Lakh for the quarter.
- While the EBITDA margins experienced some compression on a quarter-on-quarter basis due to the higher base of Q4FY23, the company still managed to achieve a PAT of ₹140.30 Lakh for the quarter, showcasing a substantial 100% increase on a year-on-year basis.
- The Company's export market product registration efforts remain strong, with 79 new registrations received during the quarter. Moreover, Trident Lifeline boasts an extensive pipeline of 1,261 registrations, with many of them in advanced stages of approvals. During the quarter, the Company successfully entered two new export markets.
- The Company recently announced two significant developments. Firstly, it has proposed to acquire a majority 51% equity stake in TLL Herbal Limited, marking its expansion in the herbal products range. TLL Herbal has also recently received a USD 50,000 order. Secondly, Trident Lifeline acquired an 18% stake in Tricorp Industries Limited, a company building a unique value proposition in the intermediates industry, catering to pharmaceuticals, specialty chemicals, agrochemicals, adhesives, human & veterinary APIs applications.
- Robust Outlook: Looking ahead, Trident Lifeline maintains a strong outlook for FY24, building on its current growth momentum and strategic initiatives.



Annual Profit & Loss Snapshot

/				
(₹	in	l al	k	h١

Particulars	FY20	FY21	FY22	FY23
Total Revenue	505.63	978.12	2,237.14	3285.02
Total Operating Expenses	517.2	836.93	1,905.94	2544.14
EBITDA	-11.57	141.2	331.2	740.88
EBITDA (%)	-2%	14%	15%	23%
Interest Cost	76.21	41.23	12.58	46.59
Depreciation & Amortisation	11.54	14.38	20.26	36.47
Profit Before Taxes	-99.32	85.59	298.36	657.82
Profit After Taxes	-99.59	93.11	394.77	601.53
Earning Per Share (₹)	-3.21	2.26	6.92	6.23



Balance Sheet Snapshot

(₹ in Lakh)

Particulars	FY20	FY21	FY22	FY23
Shareholders Fund	-500.31	-217.21	477.57	4563.49
Non Current Liability	646.93	457.65	148.94	226.08
Current Liabilities	286.65	735.61	756.98	1094.90
Other Current Liabilities	103.24	333.81	234.10	613.82
Trade Payable	183.41	401.8	522.88	481.08
Total	433.27	976.05	1383.49	5884.47
Non Current Assets	161.42	143.57	316.92	1029.82
Current Assets	271.85	832.49	1066.57	4854.65
Other Current Assets	56.86	254.13	198.76	2925.98
Inventories	93.64	527.14	371.2	716.83
Trade Receivable	121.35	51.22	496.61	1211.84
Total	433.27	976.05	1,382.49	5884.47



Cash Flow Snapshot

(₹ in Lakh)

Particulars	FY20	FY21	FY22	FY23
Cash from Operating Activities	-81.86	-32.02	-21.47	-1744.38
Cash from Investing Activities	-13.63	24.79	-44.52	-693.97
Cash from Financing Activities	103.75	1.43	80.19	3799.99
Net Cash Flow	8.26	-5.8	14.20	1361.65
Net Cash at Beginning of Year	4.12	12.38	1.46	15.66
Net Cash at the End of Year	12.38	6.58	15.66	1377.30



Safe Harbour

Get in touch_

Kunal Chauhan
Company Secretary &
Compliance Officer
Trident Lifeline Limited
compliance@tridentlifeline.com

No representation or warranty, express or implied, is made as to, and no reliance should be placed on, the fairness, accuracy, completeness or correctness of the information or opinions contained in this presentation. Such information and opinions are in all events not current after the date of this presentation. Certain statements made in this presentation may not be based on historical information or facts and may be "forward looking statements" based on the currently held beliefs and assumptions of the management of Trident Lifeline Limited ("Company" or "Trident" or "Trident Lifeline"), which are expressed in good faith and in their opinion reasonable, including those relating to the Company's general business plans and strategy, its future financial condition and growth prospects and future developments in its industry and its competitive and regulatory environment. Forward-looking statements involve known and unknown risks, uncertainties and other factors, which may cause the actual results, financial condition, performance or achievements of the Company or industry results to differ materially from the results, financial condition, performance or achievements expressed or implied by such forward-looking statements, including future changes or developments in the Company's business, its competitive environment and political, economic, legal and social conditions. Further, past performance is not necessarily indicative of future results. Given these risks, uncertainties and other factors, viewers of this presentation are cautioned not to place undue reliance on these forward-looking statements. The Company disclaims any obligation to update these forward-looking statements to reflect future events or developments. This presentation is for general information purposes only, without regard to any specific objectives, financial situations or informational needs of any particular person. This presentation does not constitute an offer or invitation to purchase or subscribe for any securities in any jurisdiction. No part of it should form the basis of or be relied upon in connection with any investment decision or any contract or commitment to purchase or subscribe for any securities. This presentation may not be copied or disseminated, in whole or in part, and in any manner.