

Date: August 24, 2022

To,
BSE Limited
Phiroze Jeejeebhoy Towers,
Dalal Street,
Mumbai 400 001

To,
National Stock Exchange of India Ltd.
Exchange Plaza, Plot No. C/1, G Block,
Bandra-Kurla Complex, Bandra (East),
Mumbai 400 051

Scrip Code: 503162

Trading Symbol: RELCHEMQ

Dear Sir/Madam,

Sub: Investors Presentation – Unaudited Financial Results for the Quarter Ended 30th June, 2022

In terms of Regulation 30 of Securities and Exchange Board of India (Listing Obligations and Disclosure Requirements) Regulations, 2015, please find enclosed Investors Presentation on unaudited financial results for the quarter ended on 30th June, 2022.

The same has also been uploaded on the Company's website www.reliancechemotex.com

Kindly take the above information on record.

Thanking You,

For Reliance Chemotex Industries Ltd.

Utkarsh Gaur

Company Secretary & Compliance Officer

Membership No.: A60237



Safe Harbour



This presentation and the accompanying slides (the "Presentation"), which have been prepared by Reliance Chemotex Industries Limited (the "Company"), have been prepared solely for information purposes and do not constitute any offer, recommendation or invitation to purchase or subscribe for any securities, and shall not form the basis or be relied on in connection with any contract or binding commitment what so ever. No offering of securities of the Company will be made except by means of a statutory offering document containing detailed information about the Company.

This Presentation has been prepared by the Company based on information and data which the Company considers reliable, but the Company makes no representation or warranty, express or implied, whatsoever, and no reliance shall be placed on, the truth, accuracy, completeness, fairness and reasonableness of the contents of this Presentation. This Presentation may not be all inclusive and may not contain all of the information that you may consider

material. Any liability in respect of the contents of, or any omission from, this

Presentation is expressly excluded.

Certain matters discussed in this Presentation may contain statements regarding the Company's market opportunity and business prospects that are individually and collectively forward-looking statements. Such forward-looking statements are not guarantees of future performance and are subject to known and unknown risks, uncertainties and assumptions that are difficult to predict. These risks and uncertainties include, but are not limited to, the performance of the Indian economy and of the economies of various international markets, the performance of the industry in India and world-wide, competition, the company's ability to successfully implement its strategy, the Company's future levels of growth and expansion, technological implementation, changes and advancements, changes in revenue, income or cash flows, the Company's market preferences and its exposure to market risks, as well as other risks.



The Company's actual results, levels of activity, performance or achievements could differ materially and adversely from results expressed in or implied by this Presentation. The Company assumes no obligation to update any forward-looking information contained in this Presentation. Any forward-looking statements and projections made by third parties included in this Presentation are not adopted by the Company and the Company is not responsible for such third party statements and projections.

RCIL: A Leading Synthetic Yarn Manufacturer





Our Competitive Edge





Quality

At RCIL, we are all united in our relentless pursuit of quality. This is made possible by our years of industry experience, our state-of-the-art manufacturing and a change-oriented work culture which focuses on lean ideologies and continuous improvement.



Customer Centricity

We have forged meaningful relationships with key customers built on the solid foundation of Quality, Mutual Learning, Respect and Trust.



We have been consistently delivering yarns that are the products of choice in the most demanding applications across an imposing breadth of textile-related industries around the world.



Unique Approach to Research and Product Development

Our strong Research and Development efforts together with our uncharacteristically close collaborations with our customers helps us to create, develop, fine-tune and streamline products, and in many cases, even our customer's subsequent processes.







Q1 FY23

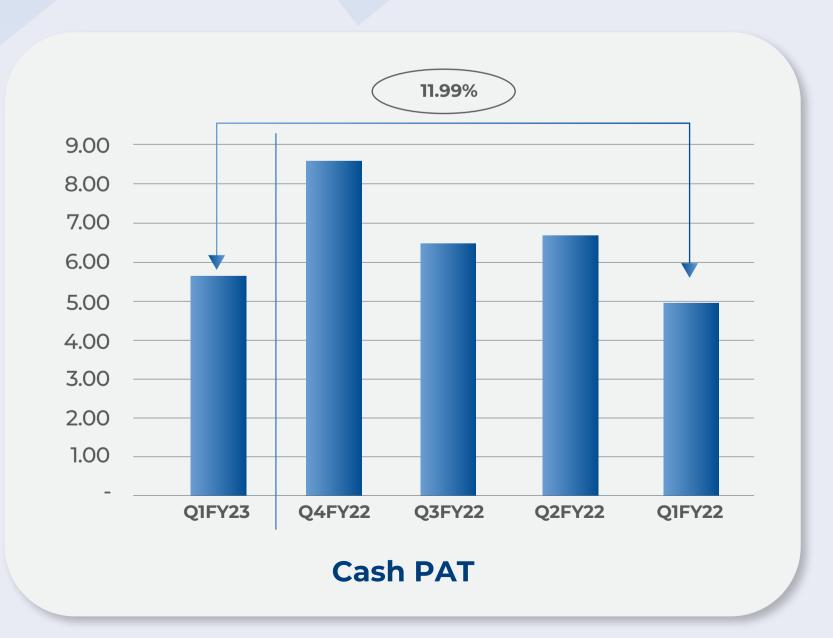
Q1FY23 Financial Highlights











Profit & Loss Statement - Quarter



Rs. Crores	Q1FY23	Q4FY22	Q-o-Q Growth	Q3FY22	Q2FY22	Q1FY22	Y-o-Y Growth	FY22
Net Revenue	100.49	103.51	-2.92%	86.85	88.98	82.42	21.92%	361.77
Other Income	0.59	3.83	-84.48%	1.33	0.92	0.51	15.63%	6.59
Total Revenue	101.08	107.34	-5.84%	88.18	89.90	82.93	21.88%	368.36
Direct Expenses Employee Expenses Power & Fuel Other Expenses	52.94 11.77 7.09 19.53	51.16 14.32 7.69 18.87	3.46% -17.84% -7.73% 3.45%	39.84 11.11 7.65 17.35	41.66 11.18 7.99 14.89	41.88 10.49 7.47 13.77	26.41% 12.12% -5.06% 41.75%	177.54 47.11 30.80 64.89
EBITDA EBITDA Margin	9.76 9.66%	15.30 14.25%	-36.20% -32.25%	12.22 13.86%	11.18 12.44%	9.32 11.24%	4.74% -14.07%	48.02 13.04%
Depreciation Finance Costs	2.34 3.10	2.13 3.20	9.63% -3.05%	2.22 3.62	2.28 2.63	1.89 2.70	23.52% 15.18%	8.53 12.14
PBT PBT Margin	4.32 5.70%	9.96 9.28%	-56.68% -38.58%	6.38 7.24%	6.27 6.97%	4.73 5.70%	-8.74% 0.00%	27.35 7.42%
Tax	1.11	3.59	-69.11%	2.08	1.87	1.67	-33.60%	9.21
PAT PAT Margin	3.21 3.17%	6.37 5.93%	-49.67% -46.55%	4.31 4.88%	4.4 4.89%	3.06 3.69%	4.85% -13.94%	18.14 4.92%
Other Comprehensive Income (net of tax)	0.10	0.35	-70.47%	0.02	0.02	0.02	380.84%	0.41
Total Comprehensive Income for the Period	3.31	6.72	-50.75%	4.33	4.42	3.08	7.47 %	18.55

Balance Sheet

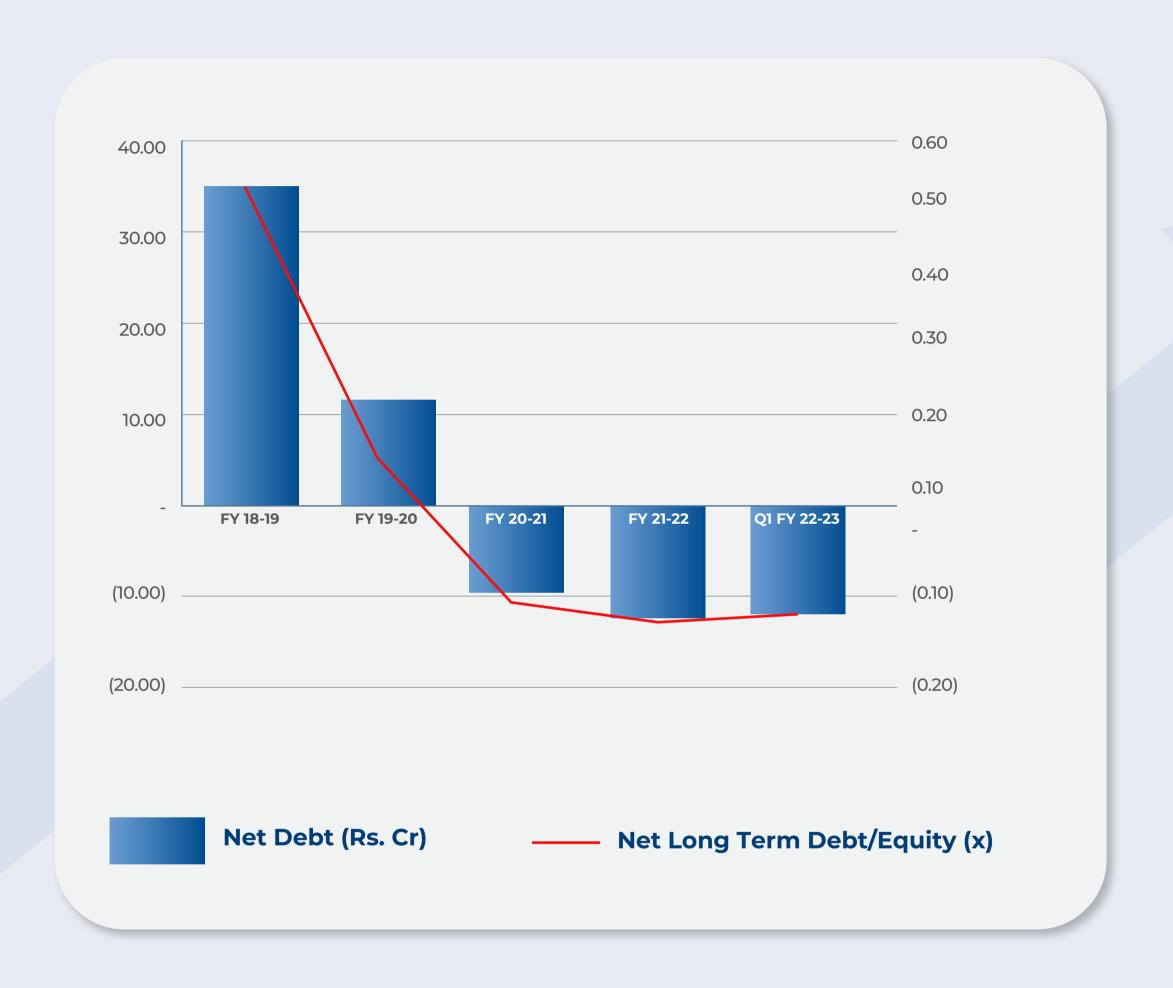


Rs. Crores	Jun-22 Unaudited	Mar-22 Audited	Dec-21 Unaudited	
Shareholders Fund	124.73	121.42	114.71	
Share Capital	7.56	7.56	7.56	
Other Equity	117.17	113.86	107.15	
Non-Current Liabilities	79.88	75.08	72.05	
Financial liabilities Borrowings Other financial liabilities Provisions Deferred tax liabilities (net)	51.64 2.25 0.49 25.49	47.05 2.52 0.49 25.02	45.80 2.78 0.45 23.03	
Current Liabilities	132.38	136.70	147.17	
Financial liabilities Borrowings Trade payables Other financial liabilities Other current liabilities Provisions	79.82 19.97 22.43 9.14 1.02	70.80 30.03 24.31 10.71 0.86	94.63 26.25 19.41 5.50 1.38	
TOTAL EQUITY & LIABILITIES	336.99	333.21	333.93	

Rs. Crores	Jun-22 Unaudited	Mar-22 Audited	Dec-21 Unaudited	
Non-Current Assets	197.92	202.33	191.40	
Property, plant and equipment	146.77	139.02	137.71	
Capital Work In Progress	4.78	10.16	4.54	
Investment – Property	2.02	2.03	2.04	
Other intangible assets	0.05	0.05	0.06	
Right of use assets	39.40	39.81	40.21	
Financial assets				
Other financial assets	4.89 5.99		4.79	
Other Non Current assets	-	5.27	2.05	
Current Assets	139.08	130.88	142.53	
Inventories	42.61	44.44	52.11	
Financial assets				
Investments	-	-	0.10	
Trade receivables	7.65	5.43	4.08	
Cash and cash equivalents	0.08	0.07	0.10	
Bank balances	57.88	57.73	61.06	
Other financial assets	5.66	6.43	7.35	
Current Tax Assets (Net)	0.44	0.56	0.15	
Other current assets	24.76	16.21	17.59	
TOTAL ASSETS	336.99	333.21	333.93	

Strong Balance Sheet: Low Net-Debt





- The effective cost of the Company's Long-Term Debt is approximately 2%
- The Company has consistently been paying Dividend over the last two decades.

Strong Balance Sheet: Efficiently-Managed Working Capital





 The Company has decreased its Debtor Days and Inventory Holding Days to further reduce its working capital cycle.





RCIL Surging Ahead on Strong Tailwinds

Future Growth



- The Company has embarked on an expansion project with a total project cost of Rs 100 crores
- This project will:
 - Expand the Company's capacity by 12,480 spindles i.e. ~24%
 - Modernise and Expand Company's dyeing facilities
 - Add machinery to help debottleneck certain production processes
 - Focus on the production of technical textiles and other value-added products.
- The project is being implemented in 2 Phases of 6,240 spindles each.
- Implementation has begun and the project is progressing well.
- This project will increase operational efficiencies, reduce operating costs, improve profitability and further increase the flexibility of the company's manufacturing capabilities.

Enhancing Solar Power Capacity




- The Company remains committed to expanding its Solar Power Capacity.
- We have enhanced our Solar Power Capacity to 3.5 MW and will be strategically scaling this capacity up to 5 MW.
- This will reduce the Company's carbon footprint, lead to significant cost savings and will, to a certain extent, insulate the Company from fluctuations in Industrial Power Tariff Rates.



Led by Industry Veterans and an Experienced Management Team





Mr. S. L. ShroffChairman Emeritus

A first generation entrepreneur, Mr. SL Shroff began his business career as a stock broker in 1950s and established business interests in textiles in 1960s with the export of jute fibre to United States and over the decades diversified into yarn, fabric, readymade garments and home textiles. He established RCIL in 1977.



Mr. Sanjiv Shroff Managing Director

A Bachelor of Science in
Chemistry (Honours) from
Kolkata University, Sanjiv has
been the Managing Director of
the Company since 1988. His
thorough operational
expertise, industry insight and
uncompromising value system
have moulded Reliance
Chemotex Industries Limited
into the widely-respected
organisation it is today.



Mr. Rahul Shroff
Executive Director

An SB and MEng from MIT,
USA, Rahul joined the
company in 2010 and has been
instrumental in streamlining
the company's manufacturing
processes with a focus on lean
ideologies and the Toyota
Production System. He has
spearheaded the company's
export sales and its
diversification into technical,
industrial and medical textiles.

Led by Industry Veterans and an Experienced Management Team





Mr. Ameya Shroff
Executive Director

An SB and MEng from MIT,
USA, Ameya joined the
company in 2013 and has
spearheaded the company's
Financial Management, MIS
and strategic cost-reduction
efforts. He has focussed on
research and development, on
expanding the company's
value-added product offering
and has revitalised sales in the
domestic market.



Mr. Chandrasekaran Rajagopalan Chief Financial Officer

A Chartered Accountant and
Company Secretary, he has
more than 30 years of
experience in various
management positions in
Finance and Accounts. In his
past role, he was instrumental in
the turnaround of IG
Petrochemicals Ltd..



For further information, please contact:

Reliance Chemotex Industries Ltd.

CIN: L40102RJ1977PLC001994

Mr. Chandrasekaran Rajagopalan

Email: finance@reliancechemotex.com

www.reliancechemotex.com