

To,
National Stock Exchange of India Limited
Exchange Plaza, Plot No.C/1, G Block,
Bandra Kurla Complex (E),
Mumbai-400051,

Symbol: HITECH

Subject: Result updates Presentation

Dear Sir/ Madam,

In reference to the above captioned subject, please find enclosed herewith Result update Presentation with respect to the Audited Standalone and Consolidated Financial Results for the Quarter and Year ended 31st March, 2019.

Kindly take the above information on record and oblige.

Thanks and Regards
For Hi-Tech Pipes Limited

Arun Kumar Company Secretary & Compliance Officer

Encl: As above



Hi-Tech Pipes Ltd. Regd. Office: 505, Pearls Omaxe Tower,

Netaji Subhash Place, Pitampura, New Delhi - 110034

CIN: L27202DL1985PLC019750

Tel: +91-11-48440050 Fax: +91-11-48440055

Works: Plot No. 10, Sikandrabad Industrial Area, (U.P.) - 203205
Web: www.hitechpipes.in | Email: info@hitechpipes.in

25th May, 2019



Forward Looking and cautionary statement

Certain statements in this report concerning our future growth prospects are forward looking statements, which involve a number of risks, and uncertainties that could cause actual results to differ materially from those in such forward looking statements. The risk and uncertainties relating to these statements include, but are not limited to risks and uncertainties regarding fluctuations in earnings, our ability to manage growth, intense competition within Steel industry including those factors which may affect our cost advantage, wage increases in India, our ability to attract and retain highly skilled professionals, time and cost overruns on fixed-price, fixed-time frame contracts, our ability to commission mines within contemplated time and costs, our ability to raise the finance within time and cost client concentration, restrictions on immigration, our ability to manage our internal operations, reduced demand for steel, our ability to successfully complete and integrate potential acquisitions, liability for damages on our service contracts, the success of the companies in which the Company has made strategic investments, withdrawal of fiscal/governmental incentives, impact of regulatory measures, political instability, legal restrictions on raising capital or acquiring companies outside India, unauthorized use of our intellectual property and general economic conditions affecting our industry. The company does not undertake to update any forward looking statements that may be made from time to time by or on behalf of the company.



Table of Contents



Company Overview



Chairman's Message



Consolidated Financial Highlights



Business Overview



Way Ahead





Company Overview

Chairman's Message

Consolidated Financial Highlights

Business Overview

Way Ahead

Company Overview

5,00,000*

mtpa

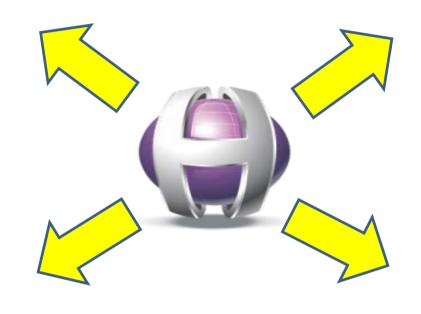
Installed Capacity

33+

Years of Experience

350+

Distributors across India



4Manufacturing Plants

1100+

Workforce

550+

SKU's

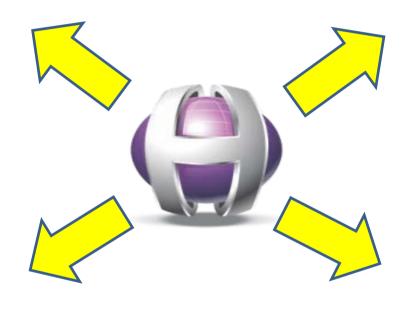


Our USP

Technology driven system for monitoring orders & updating Customers

Regular Interaction of Promoters with Dealers to ensure their Loyalty

Designing and
Customisation of Products
as per Customer Needs



Regional Plants & Own Logistics to give Prompt service to Customers

Weekly PPC System in Co-ordination with Customers

Regional Sales Office set up for Regular market update & interaction



Company Overview





Incorporated in 1985

- Amongst leading steel processing companies in India providing world class innovative products for nearly 3 decades
- **▼** Powerhouse of Engineering Excellence
 - Presence in steel pipes, hollow sections, tubes, cold rolled coils & strips, road crash barriers, solar mounting structures and a variety of other galvanised products
- Strategically located state of the art manufacturing facilities
 - Four state of the art integrated manufacturing units located at Sikandrabad (two units), Sanand (Gujarat) & Hindupur (Andhra Pradesh)
 - Total installed capacity of 5,00,000 mtpa*
- Multi product Company
 - Multi product Company catering to diverse steel needs
 - Application in high-rise buildings ,metro stations , bridges, dams, refineries, telecom, airports, highways and power projects
- Pan-India presence
 - Direct marketing presence in over 17 states
 - More than 350 plus distributors across country





Company Overview

Chairman's Message

Consolidated Financial Highlights

Business Overview

Way Ahead

Chairman's Message



Commenting on the quarterly and yearly results, Mr. Ajay Kumar Bansal Chairman and Managing Director HI - Tech Pipes Limited said:

"We endeavour to create Hitech Pipes as the most preferred brand by customers. The essence of our paradigm shift is already being reflected in our constant growth and we are constantly striving to leave the footprints of our legacy for the upcoming generations to follow.

Company's EBIDTA margin Per Metric Ton is continuously increasing since last three years and in the current financial year EBIDTA margin PMT has increased to Rs. 2789/-as against EBIDTA margin PMT of Rs. RS.2661/- in the previous financial year.

With company's continuous thrust on sales & marketing of High Value Added products viz Pre Galvanised Pipes, Galvanised Pipes, Productivity improvement, cost reduction etc, it is expected that in FY 20 also, EBIDTA margin PMT will further increase.

The company is delighted to be facilitated by SAIL, by receiving Top Performer Award & we will continue our journey of success by adopting latest technology, doing continuous product innovation and having customer centric approach





Company Overview

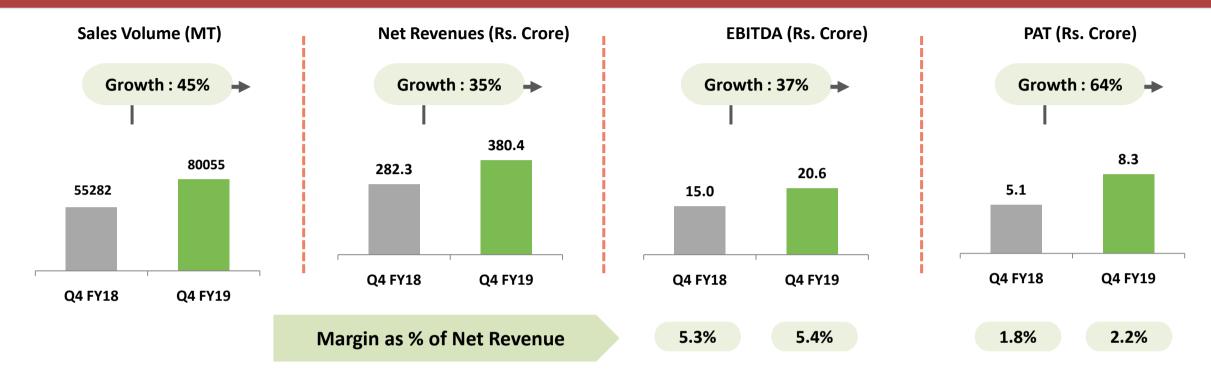
Chairman's Message

Consolidated Financial Highlights

Business Overview

Way Ahead

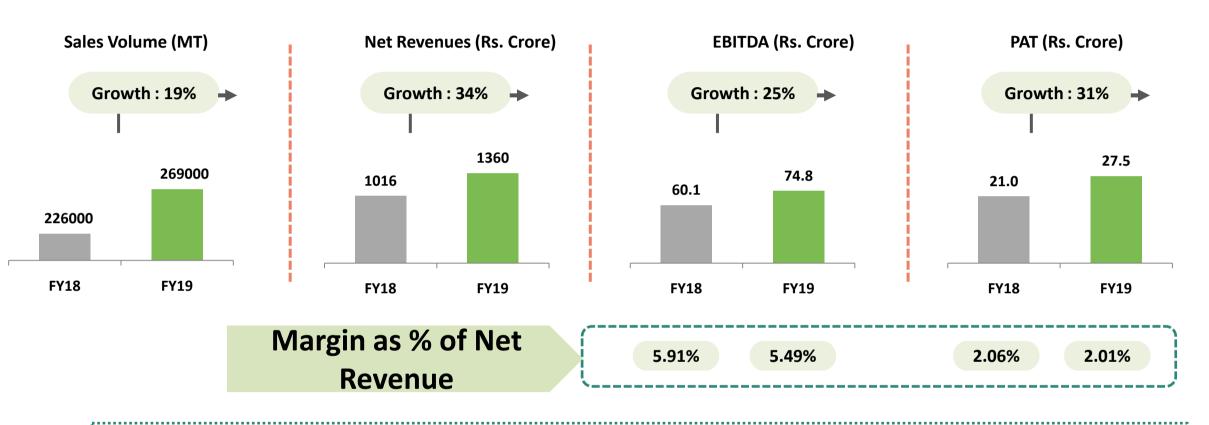
Consolidated P&L Highlights – Q4 FY19 vs. Q4 FY18



- Growth in revenue driven by Increase in volumes and higher realizations
- Higher contribution of value added products and better operational efficiencies leading to increase in EBITDA points



Consolidated P&L Highlights – FY19 vs. FY18



Growth in revenue on account of increase in contribution of value added products

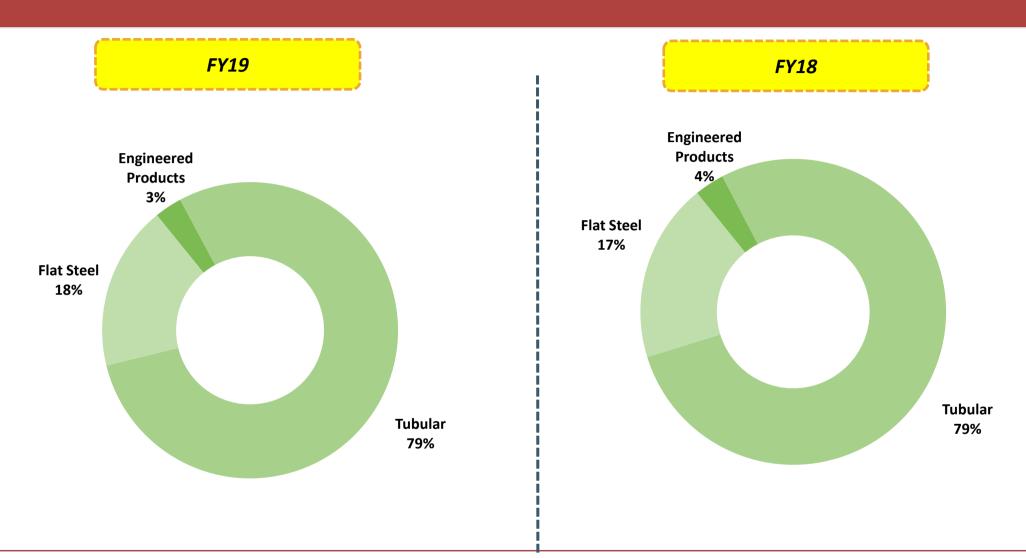


Consolidated Quarterly & Year ended P&L Highlights

Rs. in Cr	Q4 FY19	Q4 FY18	Y-o-Y %	Q3 FY19	Q-o-Q %	FY19	FY18	Y-o-Y %
Total Income from Operations	380.4	282.3	34.7%	319.1	19.2%	1360.4	1015.7	33.9%
Raw Materials	346.3	255.9		288.6		1236.4	913.3	
Employee Cost	3.3	3.0		3.5		13.7	12.1	
Other Cost	10.3	8.4		8.9		35.6	30.1	
Total Expenditure	359.9	267.3		301.2		1285.7	955.5	
EBITDA	20.5	15	36.7%	18.1	13.3%	74.8	60.1	24.5%
Other Income	1.0	0.4		0.1		1.4	1.3	
Depreciation	1.3	1.1		1.3		5.3	4.0	
Interest	7.5	7.0		7.9		29.9	27.4	
Profit Before Tax	12.7	7.3	73.9%	8.9	42.7	40.9	30.0	36.3%
Tax	4.5	2.2		2.9		13.6	9.0	
Profit After Tax	8.2	5.1		6.1	34.4%	27.3	21.0	
Other Comprehensive income	0.2	0.00		0.00		0.2	0.00	
Total Comprehensive Income	8.4	5.1	64.0%	6.1	38%	27.5	21.0	31.0%
Basic EPS (in Rs.)	7.79	4.93		5.65		25.8	20.39	



Segment wise Volume Breakup –FY 19 & FY 18





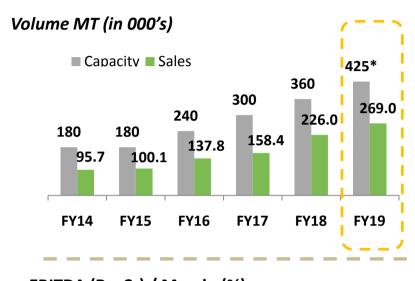
Consolidated Balance Sheet

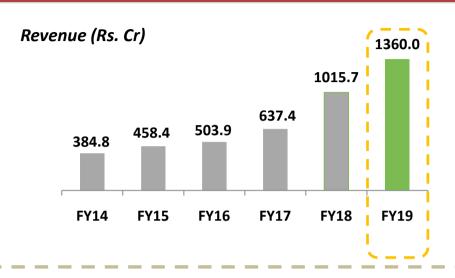
Rs. in Cr	As on 31 st Mar – 19	As on 31 st March – 18	
Equity	146.7	113.6	
Equity Share Capital	10.7	10.5	
Other Equity	136.1	103.1	
Liabilities			
Non Current Liabilities	84.7	83.8	
Financial Liabilities			
Borrowing	71.7	70.4	
Other Financial liabilities	1.0	6.4	
Provisions	0.6	0.6	
Deferred Tax Liabilities (Net)	11.4	6.4	
Current Liabilities	273.7	251.2	
Financial Liabilities			
Borrowings	186.5	172.1	
Trade Payables	59.1	45.4	
Other Financial Liabilities	14.8	13.1	
Other Current Liabilities	5.1	16.0	
Provisions	3.8	1.2	
Current Tax Liabilities (Net)	4.3	3.3	
Total	505.1	448.6	

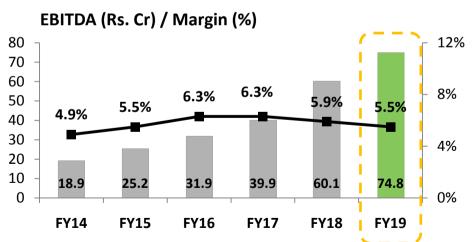
Rs. in Cr	As on 31 st Mar – 19	As on 31 st March – 18
Non-current Assets	177.4	149.4
Property, Plant and Equipment	169.1	123.9
Capital Work in Progress	3.7	17.4
Other Intangible asset	0.1	0.1
Investments	0.0	0.0
Loans	2.9	2.7
Other Non Current Assets	1.6	5.3
Current Assets	327.8	299.2
Inventories	151.2	154.3
Financial Assets		
Investments	0.0	0.0
Trade Receivables	137.4	103.9
Cash & Cash Equivalent	0.8	0.9
Bank Balance other than above	15.2	11.9
Other Current Assets	23.2	28.1
Total Assets	505.2	448.6

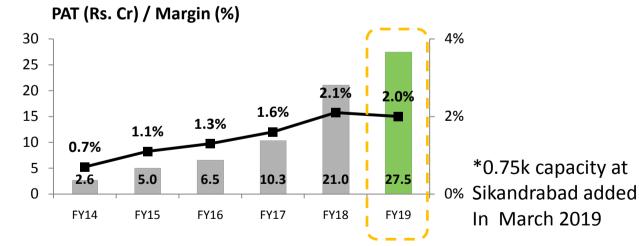


Consolidated Financial Highlights



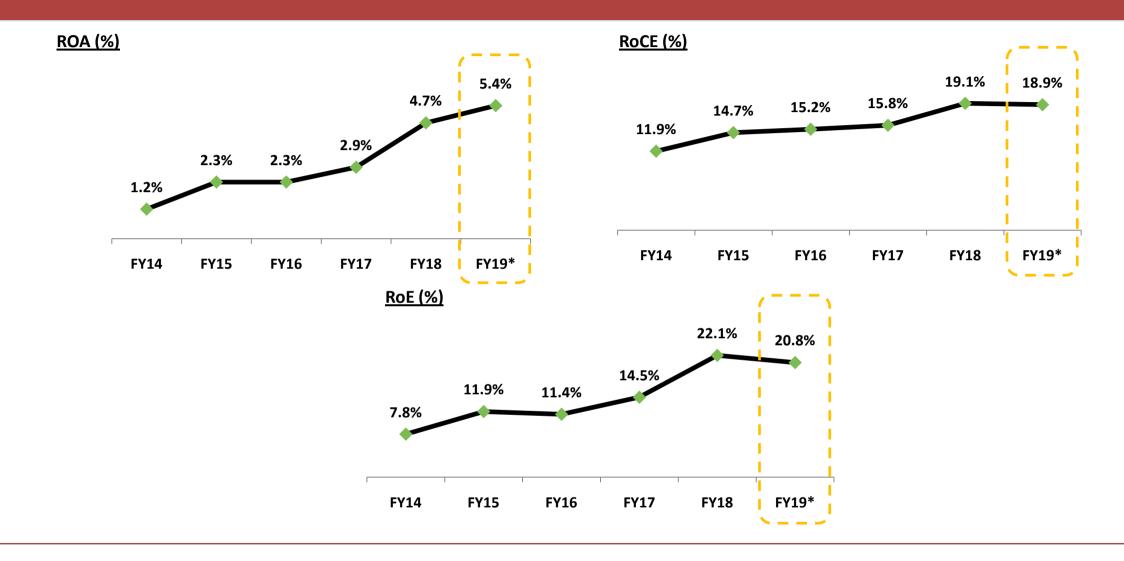








Consolidated Financial Ratios






Consolidated Annual P&L Highlights

Rs. in Cr	FY19	FY18	Y-o-Y % 19.01%	
Sales Volume (in MT)	269,000	226,023		
Total Income from Operations	1360.4	1015.7	33.9%	
Raw Materials	1236.4	913.3		
Employee Cost	13.7	12.1		
Other Cost	35.6	30.1		
Total Expenditure	1285.7	955.5		
EBITDA	74.8	60.1	24.5%	
Other Income	1.4	1.3		
Depreciation	5.3	4.0		
Interest	29.9	27.4		
Profit Before Tax	40.9	30.0	36.3%	
Tax	13.6	9.0		
Profit After Tax	27.3	21.0		
Other Comprehensive Income	0.2	0.00		
Total Comprehensive Income	27.5	21.0	31.0%	
Basic EPS (in Rs.)	25.8	20.39		



Journey So far....





- Installation of Hot Dipped Galvanised Facility
- Started production of Highway Crash Barriers
- Started production of Hollow sections and Solar Mounting sections



- Commenced Operations at Hindupur(A.P.)
- Modernisation of Cold Rolling Mill at Sikandrabad Plant
- Commissioning ERW Pipe manufacturing at Hindupur
- 3rd Company to Migrate to NSE Main Board - May 2018





1988 - 96

2001 - 10

2012-16

2017-18

2018 - 19

- Started manufacturing MS pipes at Sikandrabad- Unit 1
- Started manufacturing Cold Rolled coils & strips





- Unit 2 at Sikandrabad to manufacture steel tubes & hollow sections
- Started commercial production of Steel tubes & hollow section at State of Art Sanand (Gujarat) facility
- Listing in NSE-SME



- Started Tube Mill 3 at Sanand.
- Installed Solar Project at Sanand and Hindupur facility
- Received Secondary Steel sector Award from Ministry of Steel
- Received Top Performer award from SAIL.



Professional Management

Mr. Ajay Kumar Bansal Chairman cum Managing Director

> Mr. Anish Bansal Executive Director

Mr. Ashok Aggarwal
Commercial Head

Mr. Arvind Bansal Chief Financial Officer

- Commerce Graduate from Delhi University
- Industry Stalwart with more than 35 years of rich experience
- Nominated as Chairman of Federation of Indian Industries (Steel Tube Panel) representing entire steel tubes industries at various National and International Summits, Seminars and Conferences
- Leading the Tube and Pipes Industry with dynamic approach
- Strategic Planning and identifying new growth drivers for Company
- B.Sc Economics in Banking and Finance from Cardiff University U.K in 2005
- Rich experience of more than 12 years in Administration and Business Development
- Responsible in taking care of entire area of Corporate Finance and Business Strategies
- Graduated from Delhi University
- More than 32 years of experience in area of procurement of Steels from primary steel producers at competitive prices
- Qualified Chartered Accountant with over 20 years of experience in matters related to Corporate Finance, Corporate Restructuring, Taxation, Capital Market, Management Information System and Accounting





Company Overview

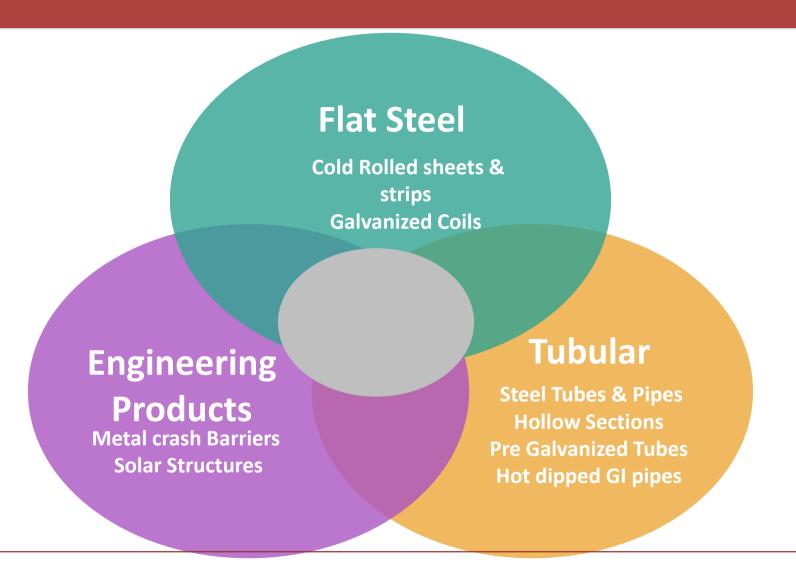
Chairman's Message

Consolidated Financial Highlights

Business Overview


Way Ahead


Business Overview





FLAT STEEL PRODUCTS







CR Sheets & Strips

Stampings
Auto & Auto Ancillaries
Transmission Chain
Bicycle Parts
Fine Blanking
Bearings

Galvanized Coils

Construction
Agriculture
Automobile
Domestic & Outdoor
Electric Appliance
Furniture & Fixtures
Industry

Cold Formed Sections

Automobile Industry
Civil Construction
Solar Mounting Structures
Strut Support Systems
Storage Systems
Furniture & Office Equipments



TUBULAR STEEL PRODUCTS






Hollow Sections

Water Gas & Air Pipeline
Automobiles
Power & Industrial Boilers
Transformers
Superheaters
Economisers
Heat Exchangers
Railway
Electrification and
Furniture Applications etc.


Steel Tubes & Pipes

Casing Columns & Fence Handrails Load Bearing Structure Piling Posts Poles Railings Scaffolding Skywalks, Towers etc.



Pre Galvanized Tubes

HVAC
Cladding
Roofing
Building Accessory
Partition
False Ceilings
Household Appliances (Washing
Machine/ A.C etc)
Railway Carriages, Road Signs
Containers, Furniture etc.



Hot Dipped GI Pipes

Agriculture
Plumbing
Green Houses
Irrigation
Hand Pumps
Bore
Tubewell




ENGINEERING PRODUCTS



Metal Crash Barriers

Water Gas & Air Pipeline
Automobiles
Power & Industrial Boilers
Transformers
Superheaters
Economisers
Heat Exchangers
Bicycles
Railways
Electrification and Furniture



Solar Structures

Ground mounted solar
power plants
Rooftop solar
Street lighting
Solar water pumps
Solar street lighting



Key Business Strengths

Pre-galvanized

Tubes

Clientele

Strategic

Engineering products

Location

- Manufacturing facilities strategically located in key high growth markets of North & West India
- Resulting in increased operational efficiencies
 - Market leader in Crash Barrier segment
 - Strong presence in fast growing Solar Structures segment

- Entered into Pre-galvanized tube-Value added product
- Huge demand from coastal areas and green houses

- Diversified, specialized products
- Catering to wide array of sector applications

- Supplies to leading Infrastructure companies such as LNT, Adani Ports, NTPC, Powergrid, BHEL, Bh arti Infratel, Ashok Leyland amongst others
- Approved vendor for major public sector undertakings like BHEL, Powergrid, AAI, DMRC & **MMRDA**



State-of-Art Manufacturing Facilities

- Manufacturing plant Sikandrabad, Uttar Pradesh (UP)
- Installed capacity of 2,55,000* mtpa





- Manufacturing unit in Sanand (Gujarat)
- Installed capacity of 1,25,000 mtpa

- Manufacturing unit in Hindupur
- Installed capacity of 1,20,000 mtpa





Awards & Recognition

DNV BUSINESS ASSURANCE CERTIFICATE



BEST COMPANY OF THE YEAR AWARD IBC CORPORATION, USA



CERTIFICATE OF RECOGNITION MINISTRY OF COMMERCE INDUSTRY



EXEMPLARY GROWTH & INNOVATION AWARD SUPER SME



PERFORMANCE EXCELLENCE AWARD MINISRY OF STEEL, GOVERNMENT OF INDIA





AMONG TOP 100 SMEs SKOCH GROUP



TOP PERFORMER AWARD FROM SAIL





Media Coverage



Our Esteemed Customers





















































Marquee Projects using Hi-tech products



Grandstand Roofing Structure-Buddh International Circuit



Toll Plaza- Bandra-Worli Sea Link



Tensile Membrane Structures- Mumbai Airport



Main Supporting Structures- Common Wealth Stadium



Station Structure & Railing- Delhi Metro



Structural Support Members- Foot Over Bridges in Delhi



Module Mounting Structures- Gujarat Solar Park



Marquee Projects using Hi-tech products



Fire Fighting Pipes- Seven Hills Hospital Mumbai



Crash Barriers- Yamuna Expressway



Towers- Suzlon Wind Farms



Curtain Walling Structure- Mumbai New Airport Terminal



Structural Glazing Structure- Delhi T3 Terminal



Walkways - Mumbai Skywalks



Substation Tubular Structure- Powergrid Corporation Ltd.





Company Overview

Chairman's Message

Consolidated Financial Highlights

Business Overview

Way Ahead

Government Impetus creating significant industry growth opportunity



- MS Black Tubes & Hollow Section for Roofing, Rails, Grills, Gate Etc.
- Tubes And Pipes Used for Prefab home and shelters
- Large Hollow Section Pipe & Poles Used in Infrastructure Projects, Street Lighting, Sewage
- Power Transmission & Distribution Structures and Poles.
- Road Crash Barrier for Highway Safety
- Solar Mounting Structures Used For Supporting Solar Panels
- Casing Pipe and Galvanised Pipes for Boring and tube well
- Hollow Section Used in Prefab Toilets
- CR Square Tube Used For Rickshaw Frame

... Hi-tech uniquely positioned to leverage upon these opportunities – to emerge as a leading player in India



Future Demand Drivers

DEFENCE

GREEN HOUSE

AIRPORT

TELECOM

DRINKING METRO RAIL WATER SUPPLY





With an increased focus on the Defence sector on part of the the government, the looks company generate incremental revenue from the sector.

Today India needs to help With a successful track its farmers with smooth record and effective irrigation facility. The sector immense promises potential.

of delivering products for quality different airport needs, the company is well-positioned to cash in the upcoming opportunities

The telecom sector is at the verge consolidation and quality of service only is going to be the norm. This is likely to lead to some uptick in the telecom sector.

With India striving hard to make clean pure drinking reach every water of the corner the sector country, promises to be a good avenue for growth for the company.

We have delivered the roofing station structuring projects for Delhi Metro Rail Corp.



Way Ahead







For further information, please contact:

Mr. Arvind Bansal Chief Financial Officer

cfo@hitechpipes.in http://www.hitechpipes.in