

RDL/076/2023-24 Date: 06.11.2023

To,
National Stock Exchange of India Ltd.
Exchange Plaza,
Bandra – Kurla Complex,
Bandra (E), Mumbai – 400 051
NSE EQUITY SYMBOL: RUSHIL

To, BSE Limited Phiroze Jeejeebhoy Towers, Dalal Street, Mumbai- 400 001 BSE SCRIPT CODE: 533470

ISIN: INE573K01017

Sub: Submission of Q2 F.Y. 2023-24 Investor Presentation.

Dear Sir / Madam,

We are enclosing herewith a copy of the Q2 & H1 - FY 2023-24 Presentation regarding the financial performance of the company and other highlights for the period ended on 30<sup>th</sup> September, 2023.

Please take the same in your records and do the needful.

Thanking you

Yours Faithfully,

For, Rushil Decor Limited

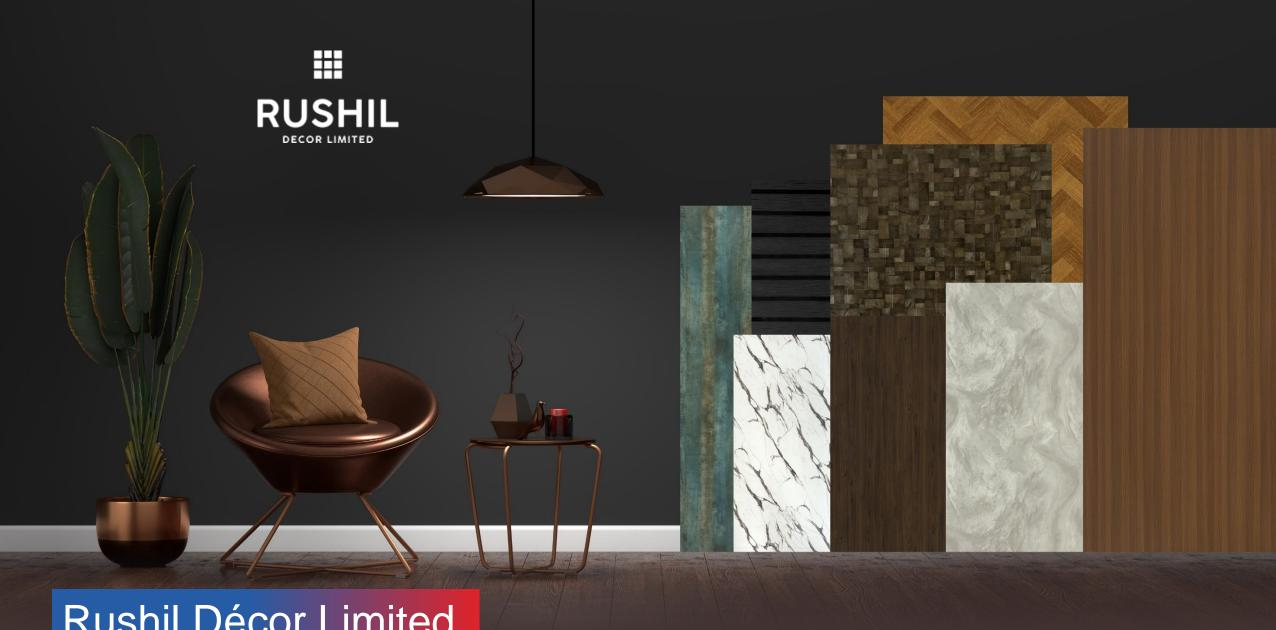
Hasmukh K. Modi Company Secretary

Encl: as above









Rushil Décor Limited

**Investor Presentation | November 2023** 



### **Table of Contents**

This presentation has been prepared by Rushil Décor Limited (the "Company") solely for information purposes and does not constitute any offer, recommendation or invitation to purchase or subscribe for any securities, and shall not form the basis or be relied on in connection with any contract or binding commitment what so ever. No offering of securities of the Company will be made except by means of statutory offering document containing detailed information about the Company.

This Presentation has been prepared by the Company based on information and data which the Company considers reliable, but the Company makes no representation or warranty, express or implied, whatsoever, and no reliance shall be placed on, the truth. completeness. fairness reasonableness of the contents of this Presentation. This Presentation may not be all inclusive and may not contain all of the information that you may consider material. Any liability in respect of the contents of, or any omission from, this Presentation is expressly excluded.

Certain matters discussed in this Presentation may contain statements regarding the Company's market opportunity and business prospects that

are individually and collectively forwardlooking statements. Such forward-looking statements are not quarantees of future performance and are subject to known and unknown risks, uncertainties and assumptions that are difficult to predict. These risks and uncertainties include, but are not limited to, the performance of the Indian economy and of the economies of various international markets, the performance of the industry in India and world- wide, competition, the company's ability to successfully implement its strategy, the Company's future levels of growth and expansion, technological implementation, changes advancements, changes in revenue, income or cash flows, the Company's market preferences and its exposure to market risks, as well as other risks. The Company's actual results, levels of activity, performance or achievements could differ materially and adversely from results expressed in or implied by this Presentation. The Company assumes no obligation to update any forward-looking information contained in this Presentation. Any forward-looking statements and projections made by third parties included in this Presentation are not adopted by the Company and the Company is not responsible for such third party statements and projections.

01

Chairman's Message Page: 4 02

Company Overview

Page: 7

03

Industry Overview Page: 21

04

Q2FY24 Financial Highlights

Page: 25

### Highlights on the Past Quarter




- Rushil Décor has successfully positioned itself as one of the leading supplier of high-quality MDF and laminates, delivering high quality products and fostering a strong base of repeat business.
- Our commitment to green ecology is evident in our meticulous sourcing of raw materials ensuring responsible forest management and reduced carbon footprint. The extensive range of our Laminates and MDF boards are designed with sustainability in mind.
- The Laminates and MDF Boards portfolio exhibited a notable volume growth of 6% and 11%, respectively. This growth underscores our capacity to expand our market presence and establish a significant foothold within the industry. Our performance during the quarter was satisfactory despite the challenges posed by prolonged monsoons and imports. As a result, our revenues stood at INR 204.6 crore, a marginal growth of 0.6% Y-o-Y and 6.1% sequentially.
- Additionally, it's important to note that as our volumes and revenues grow, we maintain a steadfast commitment to broadening our product
  portfolio, optimizing manufacturing efficiency, and cost reduction. Notably, our EBITDA margins for the quarter stood at 14.14%. We remain
  resolute in our focus and are actively working to boost our margins, primarily by emphasizing the sale of value-added products.
- Our recent achievement of a 3-star export recognition is a significant milestone, affirming our readiness to harness our capabilities and serve
  the global export market. This recognition serves as a clear testament to our commitment to international quality standards and our relentless
  pursuit of excellence in the field of exports. We anticipate that exports will play a key role, contributing an estimated INR 250 crores to our
  revenue by FY24.
- The increased demand for products in the market is primarily driven by the surge in urbanization and infrastructure development, coupled with a notable uptick in consumer spending on home renovation projects. This convergence of factors not only amplifies the demand for our products but also firmly establishes our position as a pivotal player in these thriving markets.

### Chairman's Message







Navigating the first half of the year, we encountered numerous challenges and hereby managed to achieve a year-on-year volume growth in MDF and Laminates segment

We have observed robust enthusiasm and a notable surge in demand for our value-added and sustainable products, both in the domestic market and on the global front. Consequently, our MDF and Laminates segments have experienced a noteworthy increase in volumes.

Looking ahead to the next five years, by 2029, our ambitious goal is to achieve a threefold increase in our turnover to more than INR 2,500 crore. This vision reflects our dedication to sustained growth and expansion. While we aim to capitalize on emerging opportunities, we aspire to uphold our debt-to-equity ratio within 1, ensuring a balanced and responsible financial structure

The recent mandatory implementation of BIS certification for wood panel products and furniture imports marks a pivotal development in the industry. This move is expected to contribute to a reduction in imports, creating a favourable environment for domestic players and fostering an atmosphere conducive to the growth and development of the local industry.

## Fund Raising Objectives

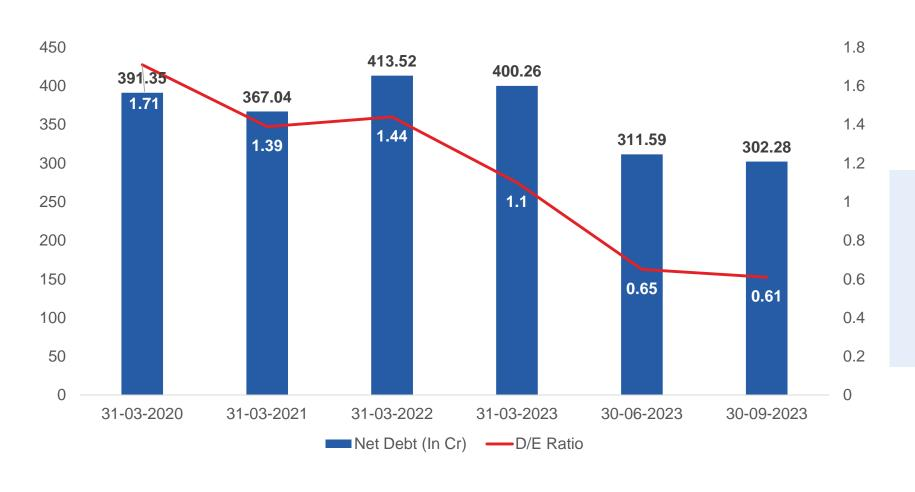


Sr. No	Particulars	Amount Upto (Rs. In Cr)	Tentative Time Frame for Utilisation
1.	Decorative laminates including bigger size (Jumbo size) laminates manufacturing Project at Mansa	90	Upto 2 years from the date of receipt of fund
2.	Working Capital Margin Requirement	10	Upto 2 years from the date of receipt of fund
3.	MDF Plant & Machinery as well as Civil Work for existing MDF Manufacturing Plants	10	Upto 2 years from the date of receipt of fund
4.	General Corporate Purpose	14.74	Upto 2 years from the date of receipt of fund
	TOTAL	124.74	

These additional resources will play a pivotal role in propelling our growth strategies, enhancing our product offerings, and expanding our market reach.

## Debt Profile - Significantly Reduced Debt to Equity Ratio





While we aim to capitalize on emerging opportunities, we aspire to uphold our debt-to-equity ratio within 1, ensuring a balanced and responsible financial structure

### Rushil at a Glance



100+ Year

lineage of wood engineering.

25+ Years

in Decorative Laminates & MDF Boards

2nd Largest

manufacturer of MDF boards and one the largest player in organized laminates.

5 State-of-the-art

manufacturing facilities across India, strategically positioned to deliver customised products to its customers.



**1,200** + SKUs / Designs



6
Distinct Brands



550 +
Direct Distributors



4,000 +



3 Star
Export House Recognition



3,000 +

Rushil Décor stands as a prominent luminary in the wood panel sector, manufacturing exquisite laminates and MDF boards

## Offering Specialized Products - Laminates





**APPLICATION** 

Home Furniture

**Cabinet Doors** 

Desktops

Wardrobes

Wall Paneling

Commercial Furniture

## Through State-of-the-art Manufacturing Facilities - Laminates





Production

34.92 lakh

sheets per annum

#### UNIT 1



RDL, 608, GIDC Mansa, Dist. Gandhi Nagar, Gujarat

#### UNIT 2



MRPL, Dholakuva Patia, Gandhinagar-Mansa Road, Mansa, Dist. Gandhinagar

#### UNIT 3



RHPL, Survey No. 125, Nr. Kalyanpura Patia, Gandhinagar-Mansa Road, Village Itla, Tal. Kalol



### Laminates Expansion Plan For Export Growth





~28 lakh

sheets per annum



RDL, 608, GIDC Mansa, Dist. Gandhi Nagar, Gujarat

Expected Revenue Potential in FY25

60-80 Cr

Expected Revenue Potential in FY26

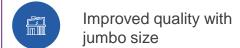
160-180 Cr

Expected Margins %

~12-15%

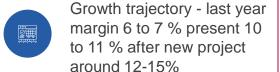
#### **Benefits**













### Offering Specialized Products - MDF





### **APPLICATION**

Residential & Commercial furniture

Wall Paneling

Architectural Moldings

Industrial Products

**Sports Goods** 

Display Cabinets

**CNC** Routing

Flooring

Doors & Partition Cornices

## Technically Advanced MDF Manufacturing Plant



Production

3,30,000 lakh

#### UNIT 1



Chikmagalur, Karnataka Installed Capacity 90,000 CBM per Annum

Utilization (Q2 FY24) 83%



#### UNIT 2



Vishakhapatnam, Andhra Pradesh Installed Capacity
2,40,000
CBM per Annum

Utilization (Q2 FY24) 72%





### Farm to Furniture - Step towards Sustainable Sourcing and Delivering Quality



27,000
Hectares of land cultivated

~6.4 Lakh

Farmers provided with Saplings

~135 mn

Trees planted in Karnataka and Andhra Pradesh

~8 mn

Saplings to be planted by FY24

ENSURING SUSTAINABLE SUPPLY OF WOOD



# Benefits to Farmers

Famers can now use their wastelands for agro-forestry

A Supplementary Revenue Stream as RDL Procures Wood at Competitive Prices

Agroforestry practices contribute to sustainable land management and can improve the long-term productivity of farmland

# Benefits to Community

Conservation of natural resources & forest

Economic momentum, sustainable livelihoods, and employment opportunities for thousands of skilled and unskilled individuals

Environmental protection security

### Benefits to Rushil Décor Limited

Ensures consistent supply of raw materials from farmers

Plants are strategically located nearer to agro-forestry plantations helps in reduce transportation, lower emissions

We are committed to promoting agroforestry to sequester carbon and to broaden the social, economic and environmental sustainability of rural development

Agroforestry diversifies offering vital social, economic, and environmental benefits, shaping a greener planet and a better future for all

Source: Company Data

### Farm to Furniture – Institutional Partners



- Networking with Indian Paper Manufacturers Association (IPMA) for encouraging plantation in commanding areas of Rushil Décor Ltd.'s units.
- Learning and practicing with Wood is Good magazine and development of National working plant code for forest management standards (IWST/ IPIRTI, Autonomous body of Ministry of Environment Forest and Climate Change)
- Efforts for minimizing import with AIPM and DGTR
- Knowledge sharing with Central Pulp and Paper Research Institute (CPPRI – Ministry of Industry and Commerce)

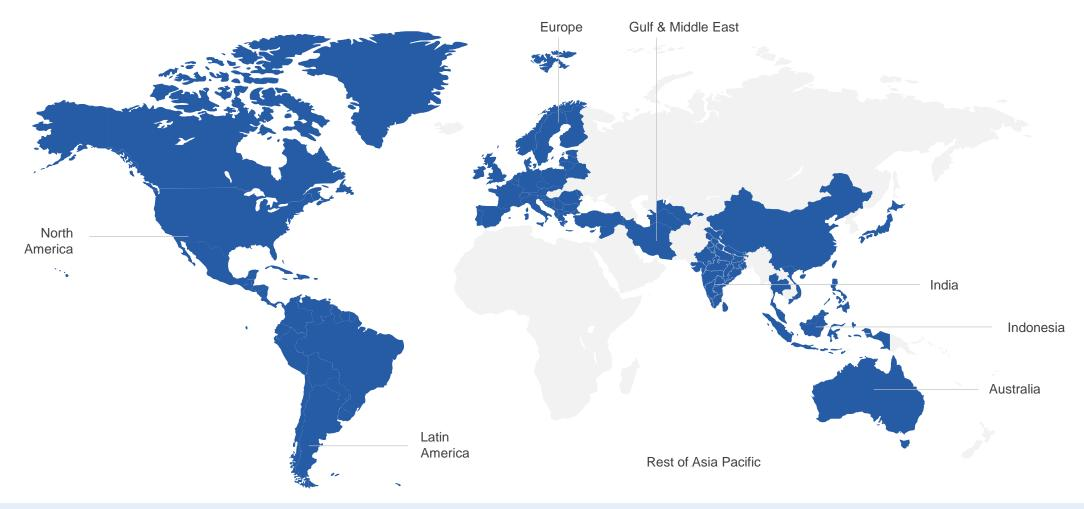




Source: Company Data

## **Expanding Footprints to 50+ Countries**





As we embark on our expansion into newer regions, we see significant opportunities for our value-added products. We continue to prioritize product development and innovation and ensure that our products meet the demands of the new market.

### **Our Core Competencies**





# Product Innovation & Value Engineering

We persistently prioritize design and quality in our product innovation, aiming to make our brand stand out in the market.



### Strategically Located Manufacturing Plants

Strategically situating our manufacturing facilities near raw material sources guarantees a steady, cost-effective supply chain, ensuring operational efficiency for Rushil Decor.



Through a vast network of 550+ distributors and 4,000+ retailers nationwide, Rushil Decor achieves efficient customer reach across diverse locations, solidifying its domestic presence.



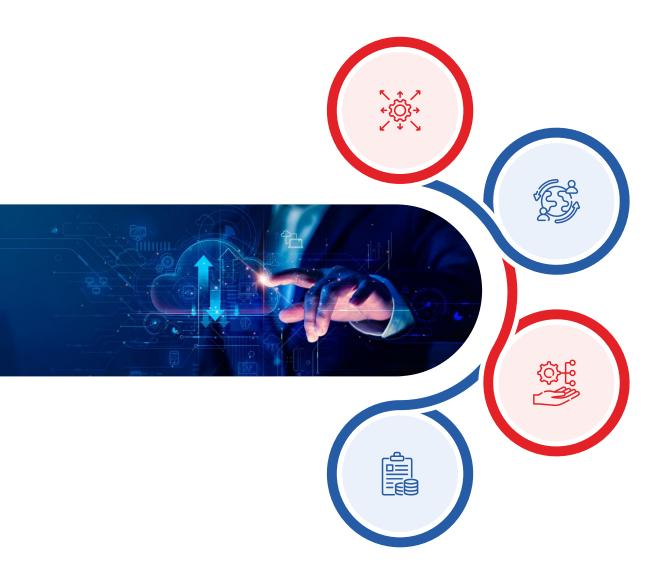
# Significant Export Presence

We've expanded to 50+ countries, building a strong export brand, which not only fuels growth but also diversifies risk for sustainable expansion.



### Digital Parivartan with SAP S/4 Hana





### SAP Implementation Scope

Comprehensive implementation of SAP across entire organization including 5 state-of-the-art manufacturing plants, warehouses, CNF Agents, head office and branches

### Migration

Historical reliance on Tally for over 30 years Successful migration to SAP, representing a significant transformation

### **Speedy Implementation**

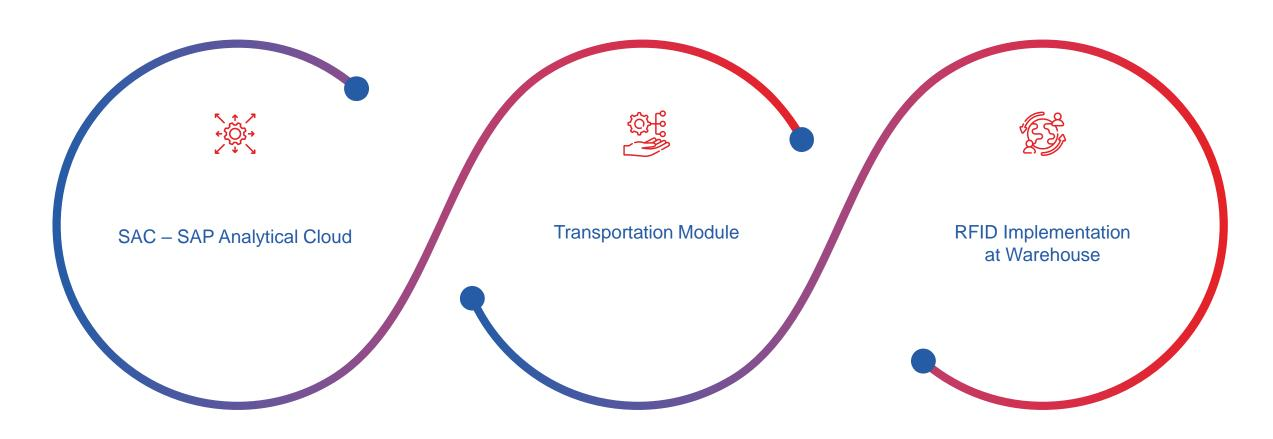
Implementing SAP in a record time of just 7 months
Highlights organization's commitment to efficient
project management and execution

#### Financial Results from SAP

The financial results for 30th June 2023, obtained through SAP Become more efficient, leading to better resource utilization

## Digital Parivartan – Phase 2





Implementation of SAP phase 2 supports business transformation and innovation, ultimately contributing to organization's long-term success

## Led by Strong and Experienced Management Team





Mr. Krupeshbhai G. Thakkar Chairman

Bachelor's degree in commerce from Gujarat University

30+ years of experience in laminates and other allied products

Manages and leads operations



Mr. Rushill Thakkar Director

Graduate with over 9 years of experience

Played significant role in setting up new MDF facility in Andhra Pradesh

Responsible for logistics & warehousing, exports



Mr. Keyur M. Gajjar Chief Executive Officer

Bachelor's degree in engineering and MBA

Over 2 decade of experience

Responsible for planning and overall functioning of organization



Mr. Hiren Padhya Chief Financial Officer

Qualified Chartered Accountant, Company Secretary and Cost Accountant

30 years of experience in financial management



Mr. Hasmukh K. Modi Company Secretary

Associated with Company for the last 14 years

Commerce graduate and Company Secretary qualifications

Completed ICMAI in 2011

### **Branding Activities**







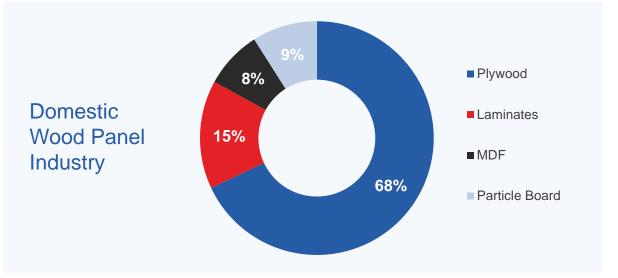
- The new TV commercial (TVC) effectively demonstrates the capabilities of MDF, positioning it as a superior alternative to plywood and other wood-based panels.
- The commercial aimed at encouraging carpenters, interior decorators and other professionals to adopt VIR MDF for crafting durable and stylish furniture, shelves, doors, cabinets and various other applications.

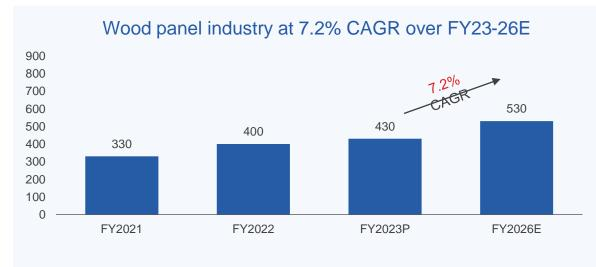


### Indian Wood Panel Industry Overview











Indian Furniture industry expected to accelerate to CAGR of 6.0% over FY21-27 to reach USD 32.8 bn



Real estate market in India is expected to grow at ~20% CAGR over CY21-30E and reach USD1tn by 2030.



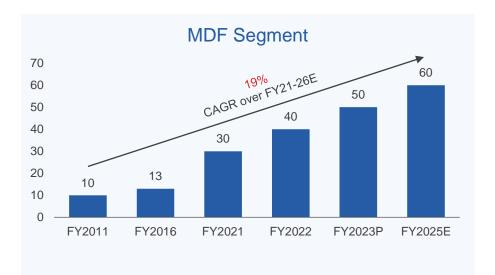
The Market is mainly growing on account of:

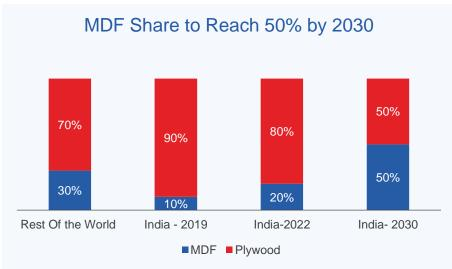
- Urbanization
- Large scale young population
- Rising disposable income

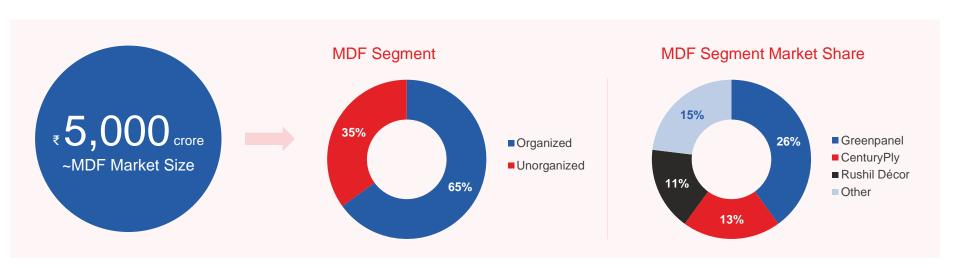
Industry Data, Industry Reports, PL, Axis Capital, Haitong Securities

### **MDF** Industry Overview









**Growth Drivers** Growth in the Real **Estate Sector** Modernization of Furniture Industry Rapid Pace of Urbanisation Changing demographics of Young Population Sustainability and Green Building Practices Reduction in Furniture Cycle Time

Source: PL report, Industry Report, Company Data

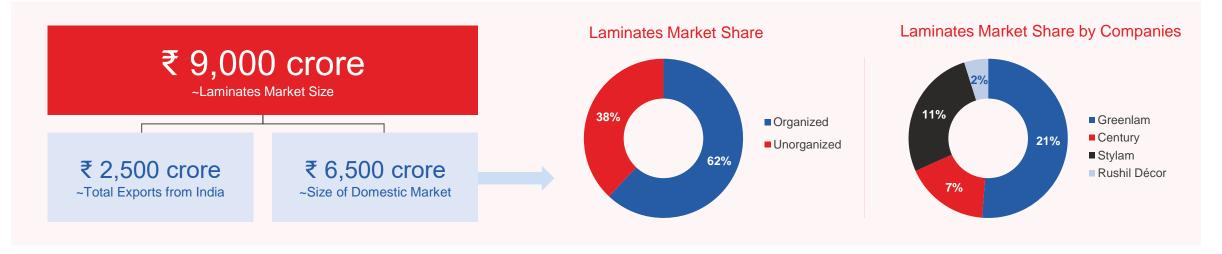
## **Laminates Industry Overview**





# Laminates business at 11.5% CAGR over FY23-26E

The laminates market is growing due to higher living standards, a preference for modern home furnishings, and increased urbanization



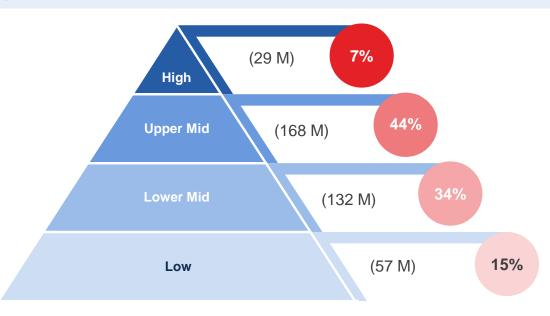
Source: PL report, Industry Report, Company Data

## Woodpanel - To Grow on the back of Rising Middle Income Household



### Increasing share of middle-class households (Est 2030)

286 M
Total Household



Favorable demographic (India's population in age group 25-64 years reached >65%) Rapid Urbanisation (India's (36% in CY22; Expected to reach >50% by CY45)

Expected to reach USD 3,300 by CY25)

The surge in demand stems from both the residential and commercial real estate segments. Middle-class earnings have tripled from FY 13 to FY 22, growing from 4.4 lakhs to 13 lakhs.

Rising accessibility through deferred payment options is propelling the need for ready-to-assemble furniture, especially among young urban buyers

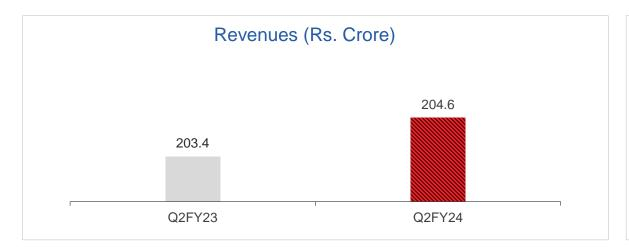
The ascent of e-commerce, or online retail, is propelling the share of online transactions in the Indian furniture sector from 3% to an estimated 5-6% by FY27.

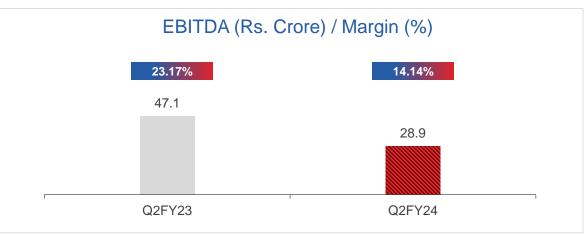
Real estate sector expects ~20% CAGR over CY21-30E to reach USD1trn in market size.

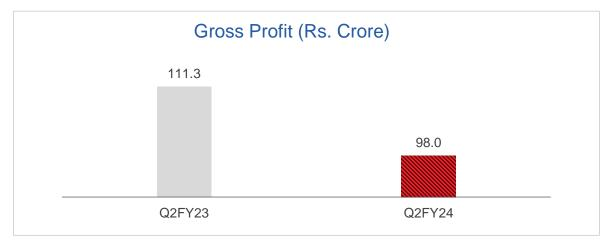
Source: PL Report, Industry Data

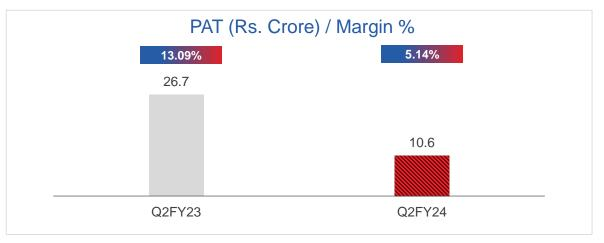
## Q2 FY24 Financial Highlights











Gross Profit -Revenue from operations -Total raw material cost

## Q2 FY24 Segment Overview - Laminates



Particulars (Rs. Crore)	Q2 FY24	Q1 FY24	Q2 FY23	Y-o-Y (%)
Revenue from Laminates	49.08	41.51	52.12	-5.83
Domestic	17.03	15.24	18.71	
Export	32.05	26.27	33.41	
EBITDA Margin %	10.51	8.67	5.78	
Sales Volume (Sheets)	7,74,032	6,08,264	7,28,714	6.22
Domestic	3,28,562	2,52,525	3,21,748	
Export	4,45,470	3,55,739	4,06,966	
Capacity Utilisation	82%	79%	85%	
Blended Realisation (Rs. Per Sheet)	634	683	715	-11.33
Domestic Realisation (Rs. Per Sheet)	518	604	583	-11.15
Export Realisation (Rs. Per Sheet)	720	738	820	-12.20

Particulars (Rs. Crore)	H1 FY24	H1 FY23	Y-o-Y (%)
Revenue from Laminates	90.60	99.55	-8.99
Domestic	32.27	35.57	
Export	58.32	63.98	
EBITDA Margin %	9.67	6.03	
Sales Volume (Sheets)	13,82,296	13,64,984	1.27
Domestic	5,81,087	5,99,928	
Export	8,01,209	7,65,056	
Capacity Utilisation	81%	84%	
Blended Realisation (Rs. Per Sheet)	655	729	-10.15
Domestic Realisation (Rs. Per Sheet)	555	593	-6.41
Export Realisation (Rs. Per Sheet)	728	836	-12.92

Strong demand for company's product in global market led to increase in volumes of laminates by 6.2%

## Q2 FY24 Segment Overview - MDF



Particulars (Rs. Crore)	Q2 FY24	Q1 FY24	Q2 FY23	Y-o-Y (%)
Revenue from MDF	149.65	147.64	148.92	0.48
Domestic	120.00	117.82	127.74	
Export	29.64	28.92	21.18	
EBITDA Margin %	16.51	16.93	29.73	
Sales Volume (CBM)	60,413	59,090	54,344	11.17
Domestic	45,921	44,033	44,481	
Export	14,492	15,056	9,864	
Capacity Utilisation	75%	70%	74%	
Blended Realisation (Rs. Per CBM)	24,770	24,883	27,402	-9.61
Domestic Realisation (Rs. Per CBM)	26,132	26,756	28,717	-9.00
Export Realisation (Rs. Per CBM)	20,455	19,208	21,474	-4.75

Particulars (Rs. Crore)	H1 FY24	H1 FY23	Y-o-Y (%)
Revenue from MDF	296.38	309.65	-4.29
Domestic	237.82	261.96	
Export	58.56	47.69	
EBITDA Margin %	16.90	28.60	
Sales Volume (CBM)	1,19,502	1,13,089	5.7
Domestic	89,954	91,909	
Export	29,548	21,180	
Capacity Utilisation	73%	75%	
Blended Realisation (Rs. Per CBM)	24,801	27,831	-10.89
Domestic Realisation (Rs. Per CBM)	26,438	28,503	-7.24
Export Realisation (Rs. Per CBM)	19,819	22,514	-11.97

Strong demand for company's product in global market led to increase in volumes of MDF by 11.2%

### Profit & Loss Statement for Q2 & H1FY24



Particulars (Rs. Crore)	Q2 FY24	Q1 FY24	Q2 FY23	Y-o-Y (%)	H1 FY24	H1 FY23	Y-o-Y (%)
Revenue	204.61	192.82	203.39	0.60%	397.43	414.17	-4.04%
Cost of Materials Consumed	109.72	104.75	103.02		214.48	208.41	
Changes in Inventories	-3.10	-6.24	-10.97		-9.34	-21.40	
Employee Cost	14.07	12.78	11.79		26.88	22.71	
Other Expenses	54.98	52.63	52.43		107.61	109.81	
EBITDA	28.93	28.91	47.13	-38.60%	57.84	94.65	-38.89%
EBITDA Margin	14.14%	14.99%	23.17%		14.55%	22.85%	
Other Income	0.53	2.27	0.45		2.80	0.62	
Depreciation	7.36	7.24	6.48		14.59	12.60	
Finance Cost	8.34	7.52	5.65		15.86	10.51	
Exceptional Items	0.0	0.0	0.0		0.0	0.0	
PBT	13.76	16.42	35.45		30.18	72.16	
Tax	3.21	4.22	8.77		7.44	18.28	
PAT	10.55	12.20	26.68	-60.45%	22.75	53.88	-57.78%
PAT Margin	5.14%	6.25%	13.09%		5.68%	12.99%	

# Balance Sheet as at 30<sup>th</sup> September, 2023

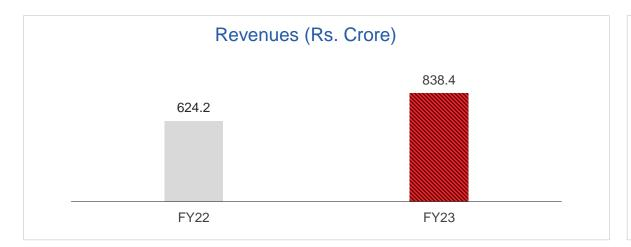


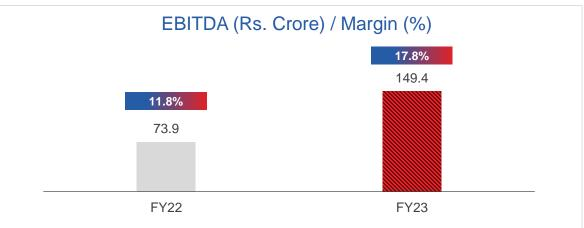
Rs. Crore	As on 30 <sup>th</sup> Sept 2023	As on 30 <sup>th</sup> Sept 2022
Equity	492.00	339.63
Equity Share Capital	26.54	19.91
Other Equity	465.46	319.72
Non-Current Liabilities	255.69	346.33
Long Term Borrowings	187.50	284.18
Other Financial Liabilities	8.72	8.84
Provisions	3.01	2.91
Deferred Tax Liabilities (Net)	52.38	44.39
Other Non-Current Liabilities	4.08	6.01
Current Liabilities	279.39	283.39
Short Term Borrowings	120.35	132.96
Trade Payables		
Dues to micro & small enterprises	6.64	5.70
Dues to other than micro & small enterprises	127.49	88.95
Other Financial Liabilities	0.08	0.45
Other Current Liabilities	11.26	28.65
Provisions	13.57	19.04
Current Tax Liability (Net)		7.65
Total Equity & Liabilities	1,027.08	969.35

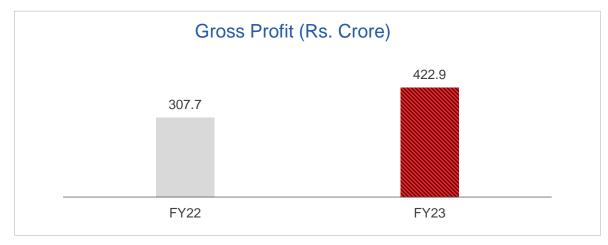
Rs. Crore	As on 30 <sup>th</sup> Sept 2023	As on 30 <sup>th</sup> Sept 2022
Non-current Assets	657.65	653.55
Property, Plant and Equipment	626.50	628.85
Capital WIP	3.88	0.14
Other Intangible Assets	6.29	6.87
Financial Assets		
Investments	0.01	0.01
Trade Receivables	3.67	2.26
Loans	0.08	0.08
Other Financial Assets	9.75	10.30
Other Non-Current Assets	7.46	5.02
Current Assets	369.43	315.80
Inventories	208.78	183.03
Financial Assets		
Trade Receivables	123.79	100.28
Cash & Cash Equivalent	0.51	0.54
Bank Balance other than Cash	5.05	5.71
Other Current Assets / Loans	31.30	26.25
Total Assets	1,027.08	969.35

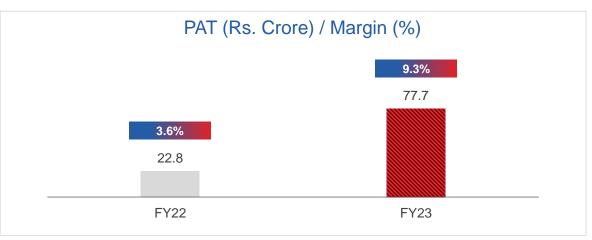
# FY23 Financial Highlights







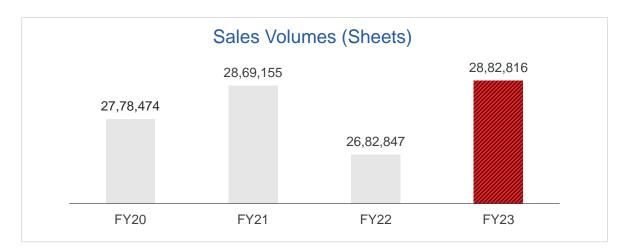


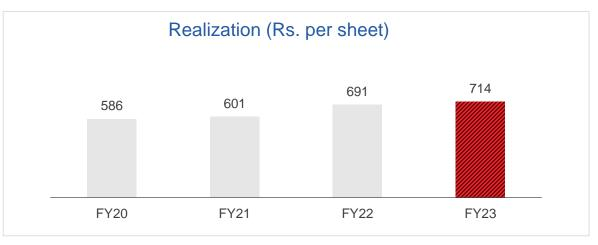


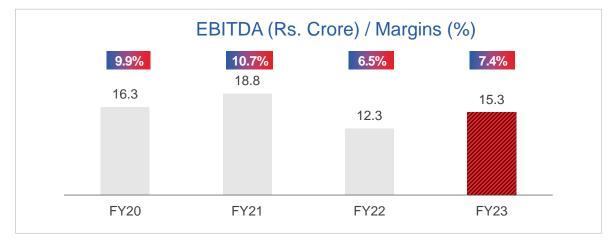
Gross Profit - Revenue from operations - TAotal raw material cost

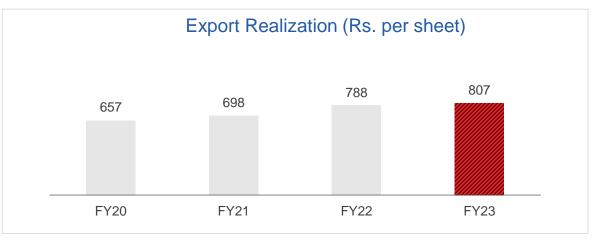
# Annual Highlights – Laminates





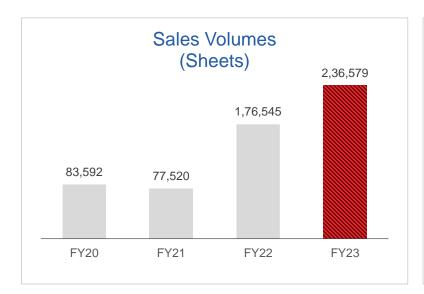


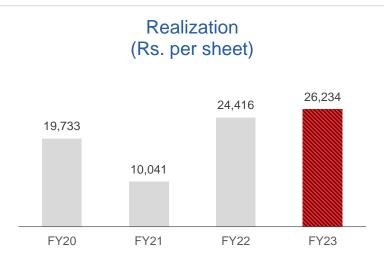


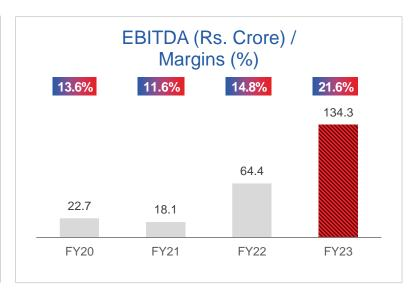


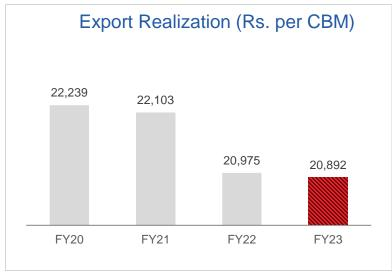
## Annual Highlights – MDF

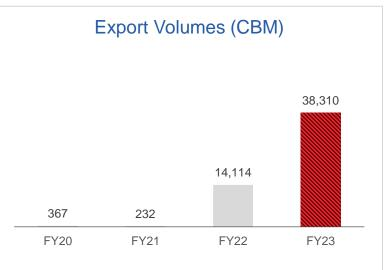












## **Key Financial Ratios**







ROE - PAT/Shareholders Fund; ROCE - EBIT/(Shareholders Fund+Total Debt - Investments); Debt to Equity - Total Debt/ Equity







THANK YOU

#### **Rushil Décor Limited**

Mr. Hiren Padhya, Chief Financial Officer

Email: hiren.padhya@rushil.com | Website: www.rushil.com

**Phone:** +91 79 6140 0400

### **Het Choksey Advisors**

Mr. Nikunj Seth

Email: <u>ir-advisors@hetchoksey.com</u>

**Phone:** +91 9773397958