
## **Career Point Limited**





Investors Update (Q4 / FY2019-20)

## Service Offering - KG to PhD



#### **Formal Education Division Informal Education (Test-Prep division) School Education University Education Tutorial Service eLearning Service CAREER POINT eCareerPoint CAREER POINT** GL©BAL KIDS UNIVERSITY version 2.0 from the house of CAREER POIN — КОТА —— CPLive CPClassroom **CAREER POINT** NEET, JEE, NTSE & Olympiad Live Online Classes CAREER POI **UNIVERSI CP**Franchise WORLD SCHOOL **CPeTutor** NEET, JEE, NTSE & Olympiad -HAMIRPUR-Recorded Video Lectures **CAREER POINT** C-P-I-S-D **CP**SynchroSchool Career Point School Integrated Coaching Programs CPeDLP Institute of SCHOOL Skill Development Online Test, DPP & eBooks **RESIDENTIAL & DAY BOARDING** K CP PUBLICATION

Integrated Solution Provider across Education value chain throughout the Life Cycle of a Student.

## Financial Highlights FY2019-20



| Standalone | EBITDA (Rs Cr):<br>EBITDA Growth: |                    |             | EBITDA (Rs Cr):<br>EBITDA Growth: | Rs 43.5 Cr<br>+ 41.6% |  |
|------------|-----------------------------------|--------------------|-------------|-----------------------------------|-----------------------|--|
|            | EBITDA Margin:<br>Margin Growth:  | 18.8%<br>+ 722 bps | Consolidate | EBITDA Margin:<br>Margin Growth:  |                       |  |
|            | EPS (Rs):<br>EPS Growth:          | 9.05<br>+ 61.8%    |             | EPS (Rs):<br>PAT Growth:          | 14.97<br>+ 12.6%      |  |

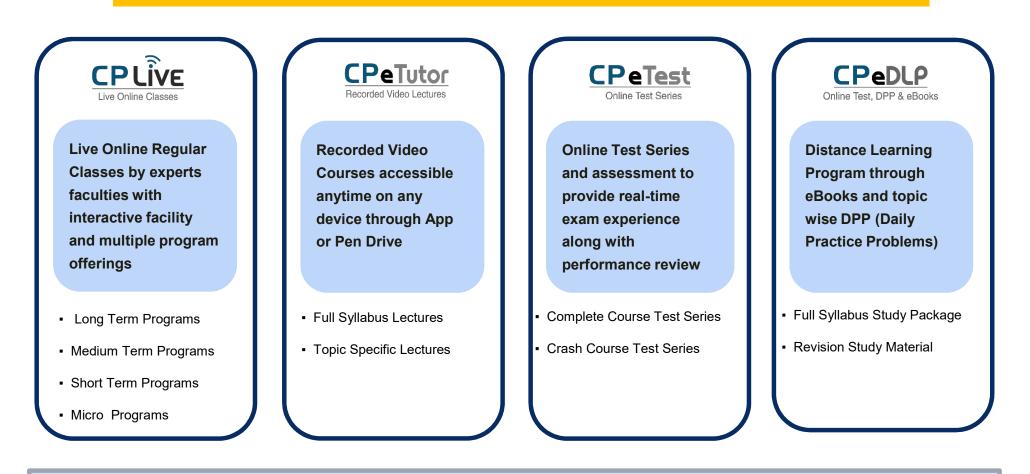
All growth numbers are year-on-year

Growth momentum continued...

#### Key Highlight 4Q FY2019-20



#### More than 300K+ existing users including 50K+ App downloads



Career Point eLearning Division product catalogue has a mix of different categories to serve the masses.

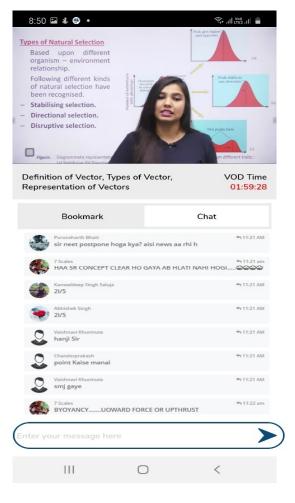
Long term courses to short term or micro courses offer choice to customers as per their need and affordability.

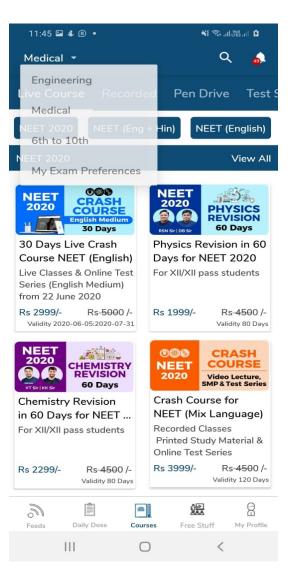
### New Launch

## eCareerPoint – The Learning App



- Add any exam category within the same app without mixing it with other streams.
- Live Interactive Classes with live Chat, Book Mark features
- Recorded Video Streaming with Pre-defined Book Mark and user defined book mark
- Online Assessment System with feedback
- Add to Notes feature to mark important topics, key concepts for quick revision later
- Doubt Solving Section
- Online Live Quiz section
- Free Stuff Section
- · Daily Dose Section





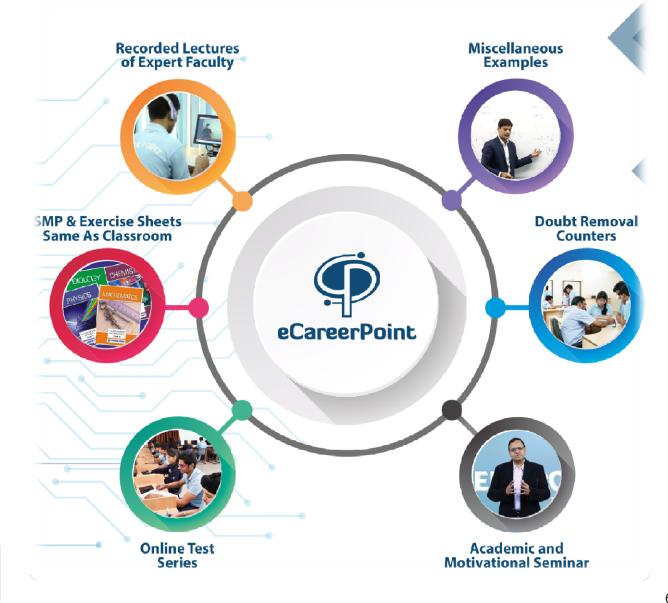
### New Initiative

### **eCareerPoint** – Replica of Classroom Coaching



- This is company EdTech initiative to provide coaching services "Direct to Home" with all features of classroom coaching. (On App and Web)
- Under this format, company securely provides Online Live Tutoring, Recorded Video Lectures and other digital content on USB drive, SD Card and online streaming using technological solution.
- The product covers best features of offline & online coaching in an efficient & cost effective manner.
- This Expand company reach to students across geographies.

More details visit http://ecareerpoint.com





- Company launched Career Point Version 2.0 to empower students with best quality education at advanced flexibility and efficiency.
- Through expansion of new tutorial franchisees and school association centers; Career Point group network is now reached at 86 different units in 73 cities across 21 states of the country.
- In addition to reforms in test-prep division by Version 2.0; Career Point's growth is **continually fueled by Formal education division** that is highly sustainable and annuity driven.
- Total enrollments were reported at 25,623 (9MFY2020: 24,093) including 11,814 in formal education; 13,024 in Tutorial education division and 785 in Pre-schools.
- Growth in enrollment at higher education institutions is coming by way of higher capacity utilization in existing courses as well as addition of new courses i.e. Pharmacy, Agri., IT etc.
- Career Point University has record placements of more than 1800 students placed in 250+ top MNCs across multiple sectors



- Income from operations for the period (FY2019-20) is rupees 104.6 crores on consol basis and rupees 52.1 crores at standalone level.
- Total revenue, including other income, is reported of rupees 109.9 crores on consol basis and rupees 72.8 crores at standalone level.
- Reported EBITDA (including other income) of rupees 30.5 crores on standalone numbers with an impressive y-o-y growth of 37.8% resulted an EBITDA Margin of 41.9% (FY2018-19: 26.7%).
- A remarkable improvement of 1517 basis points was reported in EBITDA margin against previous year is a result of initial outcomes from successful launch of Coaching version 2.0.
- Net income was reported at rupees 16.4 crores and EPS (Earning per share) of rupees 9.05 on standalone with year on year growth of 61.8%.
- At consol level, the company reported net income of rupees 27.2 crores and EPS of rupees 14.97 with y-o-y growth of 12.6%.
- As on 31st March 2020, Net worth of the company was reported of rupees 449 crores and Book value per share of rupees 247 against rupees 428 crores and rupees 236 respectively by 31st March 2019.
- During the year, the company board had distributed 3 interim dividends of 10% on face value each time.



- Career Point's legacy of educational brand with expertise in creating the exemplary learning techniques is enabling the company for next growth trajectory in e-Learning space. Management is quite optimistic with initial results of newly launched **eCareerPoint**.
- Adoption of new format under Coaching version 2.0 ensures larger potential for scale the tutorial division without compromising on profitability. The new format is more aligned with current industry dynamics and students preferences.
- Larger growth in higher education and addition of courses year on year ascertain growth and sustainability to the businesses. Profitability of the formal education division is further fuelled by school education and vocational education.
- As per strategy of the Company; the investments in NBFC business has been delivering significant returns. The plan to de-merge the NBFC subsidiary from education businesses is also among the next priorities of the company management.
- On COVID-19, the management is in opinion that the pandemic has created short term challenges for the sector, but at the same time – the situation has opened the doors to take advantage of the multiple opportunities still untapped in the education sector.

#### Key Highlights FY2019-20

# **COVID Impact Analysis**



- On COVID-19, the management is in opinion that the pandemic has impacted the global economy and the education sector is also affected by the outbreak. It has created short-term challenges for the industry.
- However, the education sector has also been dramatically transformed as a result of the Covid19. The situation has opened the doors to take advantage of the multiple opportunities still untapped in the education sector.
- A blessing in disguise, the Covid outbreak has benefitted Career Point's ed-tech initiatives to a large extent. eCareerPoint App was launched in midst of the crisis.
- A dynamic approach and quick execution of the team resulted, Career Point to achieve its top position in online coaching among other Kota coaching institutes.
- A division-wise description of Covid19 impact along with strategies to tap potential new opportunities is also chartered.

## **Enrolments Split** FY2019-20 (Standalone)



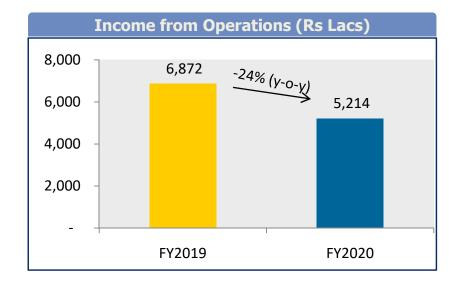
| Enrollments         | FY2013  | FY2014 | FY2015 | FY2016 | FY2017 | FY2018 | FY2019 | FY2020 |
|---------------------|---------|--------|--------|--------|--------|--------|--------|--------|
| Total               | 29,398  | 24,120 | 27,366 | 30,857 | 29,086 | 29,509 | 29,642 | 25,623 |
| Tutorial Division   | 27,257  | 20,655 | 22,412 | 23,010 | 21,057 | 18,235 | 15,162 | 13,024 |
| Formal Education    | 2,141   | 3,465  | 4,954  | 7,847  | 8,029  | 11,274 | 13,772 | 11,814 |
| Pre-School          |         |        |        |        |        |        | 708    | 785    |
| Tutorial Enrollment | s Split |        |        |        |        |        |        |        |
| Branches-LT CR      | 17,262  | 11,122 | 12,946 | 13,688 | 10,689 | 5,836  | 5,100  | 3,023  |
| Branches-ST CR      | 2,978   | 1,169  | 1,333  | 1,011  | 625    | 516    | 121    | 15     |
| Franchisees-LT CR   | 1,754   | 1,764  | 1,576  | 1,395  | 1,605  | 2,049  | 3,512  | 3,917  |
| Franchisees-ST CR   | 381     | 23     | 87     | 52     | -      | 138    | -      | 33     |
| School Associations |         |        |        | 458    | 1,801  | 3,726  | 2,523  | 3,007  |
| Distance Learning   | 4,882   | 6,577  | 6,470  | 6,406  | 6,337  | 5,970  | 3,906  | 3,029  |
| Formal Break-up     |         |        |        |        |        |        |        |        |
| Higher Education    | 741     | 1,642  | 2,327  | 3,455  | 3,738  | 4,822  | 5,706  | 6,505  |
| School Education    | 1,400   | 1,823  | 2,627  | 3,372  | 3,451  | 4,142  | 3,752  | 3,688  |
| Vocational Educatio | n       |        |        | 1,020  | 840    | 2,310  | 4,314  | 1,621  |

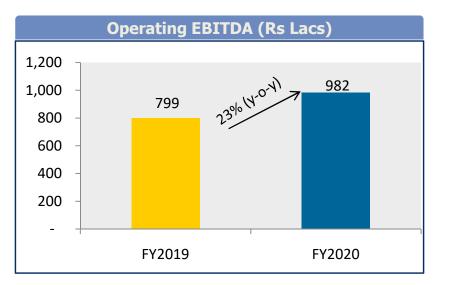


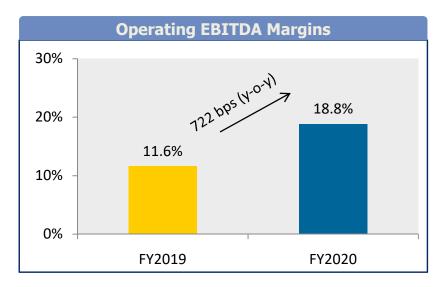
LTCR: Long-Term Classroom, STCR: Short-Term Classroom

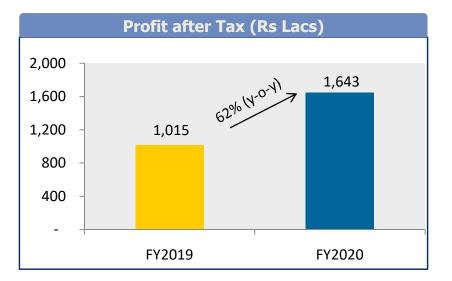
## Financial Highlights: FY2019-20 (Standalone)





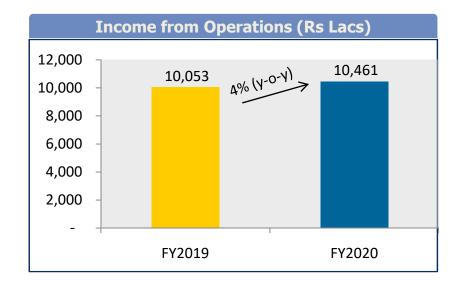


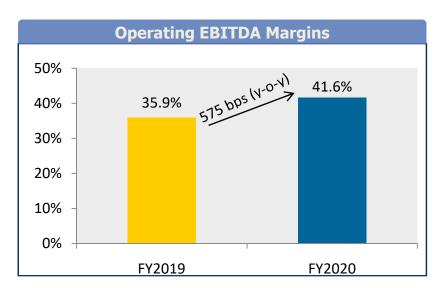


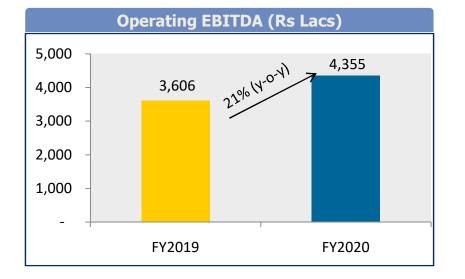


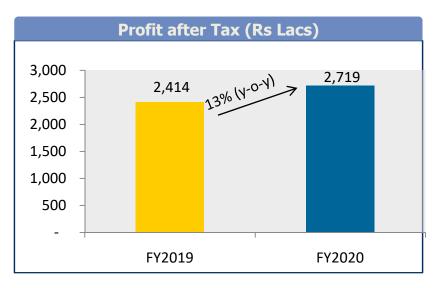
## Financial Highlights: FY2019-20 (Consolidated)











## Income Statement (Standalone)



| Income Statement       | <       |         | Standalone |         | >       |
|------------------------|---------|---------|------------|---------|---------|
| Rs Lakhs               | Q4FY19  | Q3FY20  | Q4FY20     | FY2019  | FY2020  |
| Income                 | Ind AS  | Ind AS  | Ind AS     | Ind AS  | Ind AS  |
| Income from Operation  | 1,533.0 | 1,395.4 | 802.8      | 6,872.2 | 5,214.2 |
| Other Income           | 380.5   | 583.8   | 578.0      | 1,411.9 | 2,063.9 |
| Total Income           | 1,913.6 | 1,979.2 | 1,380.8    | 8,284.1 | 7,278.1 |
| Expenditure            |         |         |            |         |         |
| Cost of Study Material | 99.5    | 24.0    | 35.2       | 333.3   | 172.9   |
| Employees Cost         | 924.4   | 738.2   | 634.7      | 3,794.8 | 2,756.1 |
| G&A and other expenses | 521.6   | 298.4   | 338.1      | 1,945.4 | 1,302.9 |
| Dep. & Amort.          | 100.0   | 102.7   | 97.1       | 410.9   | 398.9   |
| Finance Charges        | 152.7   | 147.6   | 122.7      | 547.1   | 589.1   |
| Total Expenditure      | 1,798.3 | 1,310.8 | 1,227.8    | 7,031.5 | 5,219.9 |
|                        |         |         |            |         |         |
| EBITDA                 | 368.0   | 918.6   | 372.8      | 2,210.6 | 3,046.2 |
| EBITDA Margin          | 19.2%   | 46.4%   | 27.0%      | 26.7%   | 41.9%   |
|                        |         |         |            |         |         |
| Operating EBITDA       | (12.5)  | 334.8   | (205.2)    | 798.7   | 982.3   |
| Op. EBITDA margin      | -0.8%   | 24.0%   | -25.6%     | 11.6%   | 18.8%   |
| Profit Before Tax      | 115.3   | 668.4   | 153.0      | 1,252.6 | 2,058.2 |
| PBT Margin             | 6.0%    | 33.8%   | 11.1%      | 15.1%   | 28.3%   |
|                        |         |         | 400.0      |         | 1.010.0 |
| Profit After Tax       | 68.0    | 568.1   | 180.0      | 1,015.2 | 1,642.9 |
| PAT Margin             | 3.6%    | 28.7%   | 13.0%      | 12.3%   | 22.6%   |
| EPS (Rs)               | 0.37    | 3.13    | 0.99       | 5.59    | 9.05    |

### Income Statement (Consolidated)



| Income Statement       | <       |         | Consolidated |          | >        |
|------------------------|---------|---------|--------------|----------|----------|
| <u>Rs Lakhs</u>        | Q4FY19  | Q3FY20  | Q4FY20       | FY2019   | FY2020   |
| Income                 | Ind AS  | Ind AS  | Ind AS       | Ind AS   | Ind AS   |
| Income from Operation  | 2,421.8 | 3,421.1 | 1,635.8      | 10,053.3 | 10,461.3 |
| Other Income           | 211.1   | 123.4   | 171.1        | 652.9    | 531.4    |
| Total Income           | 2,632.9 | 3,544.5 | 1,806.9      | 10,706.2 | 10,992.7 |
| Francisco di terres    |         |         |              |          |          |
| Expenditure            | 400.5   | 4 050 4 | 00.0         | 504.0    | 4 000 5  |
| Cost of Study Material | 126.5   | 1,050.4 | 80.0         | 534.3    | 1,829.5  |
| Employees Cost         | 939.3   | 760.0   | 654.3        | 3,855.5  | 2,842.1  |
| G&A and other expenses | 563.0   | 324.5   | 367.7        | 2,057.1  | 1,435.0  |
| Dep. & Amort.          | 108.7   | 113.5   | 105.3        | 445.9    | 441.0    |
| Finance Charges        | 166.4   | 163.0   | 145.7        | 642.0    | 664.7    |
| Total Expenditure      | 1,903.9 | 2,411.4 | 1,353.1      | 7,534.8  | 7,212.3  |
|                        |         |         |              |          |          |
| EBITDA                 | 1,004.1 | 1,409.6 | 704.8        | 4,259.2  | 4,886.1  |
| EBITDA Margin          | 38.1%   | 39.8%   | 39.0%        | 39.8%    | 44.4%    |
| Operating EBITDA       | 793.0   | 1,286.2 | 533.8        | 3,606.4  | 4,354.7  |
| Op. EBITDA margin      | 32.7%   | 37.6%   | 32.6%        | 35.9%    | 41.6%    |
|                        |         |         |              |          |          |
| Profit Before Tax      | 729.0   | 1,133.1 | 453.8        | 3,171.4  | 3,780.4  |
| PBT Margin             | 27.7%   | 32.0%   | 25.1%        | 29.6%    | 34.4%    |
| Profit After Tax       | 530.4   | 870.4   | 351.7        | 2,414.0  | 2,718.6  |
| PAT Margin             | 20.1%   | 24.6%   | 19.5%        | 22.5%    | 24.7%    |
| EPS (Rs)               | 2.92    | 4.79    | 1.94         | 13.29    | 14.97    |

### Balance Sheet (Latest)



| Balance Sheet            | <> Standalone> |             |             | <> Consolidated> |             |             |
|--------------------------|----------------|-------------|-------------|------------------|-------------|-------------|
| <u>Rs Lakhs</u>          | 31-Mar-2019    | 31-Dec-2019 | 31-Mar-2020 | 31-Mar-2019      | 31-Dec-2019 | 31-Mar-2020 |
|                          | Ind AS         | Ind AS      | Ind AS      | Ind AS           | Ind AS      | Ind AS      |
| Liabilities              |                |             |             |                  |             |             |
| Shareholders' fund       | 39,535         | 40,635      | 40,649      | 42,826           | 44,754      | 44,893      |
| (a) Share Capital        | 1,816          | 1,816       | 1,816       | 1,816            | 1,816       | 1,816       |
| (b) Reserve and Surplus  | 37,719         | 38,818      | 38,833      | 41,010           | 42,938      | 43,076      |
| Non-current Liabilities  | 734            | 893         | 856         | 660              | 950         | 921         |
| (a) Def. Tax Liabilities | 664            | 808         | 792         | 539              | 810         | 801         |
| (b) Provisions & Others  | 70             | 85          | 64          | 122              | 141         | 120         |
| Current Liabilities      | 2,167          | 1,914       | 1,510       | 2,380            | 2,272       | 1,818       |
| (a) Current Liabilities  | 1,863          | 1,706       | 1,502       | 1,995            | 1,962       | 1,764       |
| (b) Provisions           | 304            | 208         | 7           | 385              | 310         | 54          |
| Borrowings               | 6,458          | 5,848       | 5,663       | 7,034            | 6,634       | 6,720       |
| Total Liabilities        | 48,894         | 49,290      | 48,678      | 52,901           | 54,611      | 54,352      |
| <u>Assets</u>            |                |             |             |                  |             |             |
| Fixed Assets (inc. WIP)  | 13,672         | 13,646      | 13,646      | 19,119           | 19,428      | 19,446      |
| Non-current Assets       | 19,702         | 18,363      | 18,325      | 10,153           | 10,029      | 9,833       |
| (a) Loans and Advances   | 1,370          | 941         | 872         | 6,487            | 7,919       | 8,205       |
| (b) Investments          | 18,332         | 17,422      | 17,453      | 2,993            | 1,963       | 1,628       |
| (c) Other Assets         | -              | -           | -           | 674              | 147         | -           |
| Current Assets           | 15,520         | 17,281      | 16,707      | 23,628           | 25,154      | 25,073      |
| (a) Inventories          | 99             | 115         | 95          | 244              | 478         | 501         |
| (b) Sundry Debtors       | 1,198          | 830         | 1,219       | 5,131            | 4,757       | 4,945       |
| (c) Cash & Bank Balances | 102            | 231         | 254         | 829              | 1,018       | 1,187       |
| (d) Current Investments  | 921            | 1,360       | 1,385       | 942              | 1,009       | 1,405       |
| (e) Loans and Advances   | 13,201         | 14,745      | 13,754      | 16,483           | 17,893      | 17,034      |
| Total Assets             | 48,894         | 49,290      | 48,678      | 52,901           | 54,611      | 54,352      |

## **Thank You**



### **Career Point Limited**

Corporate & Reg. Office: CP Tower, Road No-1, IPIA, Kota (Rajasthan) India | Ph: +91 744 3040000

#### **Investor Contact Details**

Mr. Pramod Maheshwari | Chairman & Managing Director | pramod@cpil.in

Mr. Mahesh Bhangriya | Vice President - Corporate Strategy | mahesh@cpil.in

Mr. Tarun Jain | Company Secretary | tarun.jain@cpil.in

| Visit us at                                       | YouTube links            |                       |
|---|--------------------------|-----------------------|
| www.cpil.in   www.careerpoint.ac.in               | Career Point:            | bit.ly/CareerPoint    |
| Higher and Vocational Education                   | CP Gurukul :             | bit.ly/CPGurukul      |
| www.cpuniverse.in www.cpisd.in                    | Gurukul Kota:            | bit.ly/CPGurukul_Kota |
| Preschool and K12                                 | Career Point University: | bit.ly/CPUKR          |
| www.globalkidsworld.in   www.careerpointschool.in | Find us at               |                       |
| e-Learning Solutions                              | 🚮/cpkota                 | Ŵ/cpkota              |
| www.ecareerpoint.com   www.cplive.in              | 👛 / careerpoint labs     | Careerpointkota       |