Godrej Agrovet Ltd. Registered Office: Godrej One, 3rd Floor, Pirojshanagar, Eastern Express Highway, Vikhroli (E), Mumbai 400 079, India.

Tel.: +91-22-2518 8010/8020/8030

Fax: +91-22-2519 5124

Email: gavlho@godrejagrovet.com Website: www.godrejagrovet.com CIN: L15410MH1991PLC135359

Date: February 5, 2020

To, **BSE Limited** 

P. J. Towers, Dalal Street, Fort Mumbai – 400 001

Ref.: BSE Scrip Code No. "540743"

To,

National Stock Exchange of India Limited Exchange Plaza, Bandra - Kurla Complex, Bandra (East), Mumbai-400 051

Ref.: "GODREJAGRO"

**Sub: Presentation to Investors & Analysts** 

Dear Sir(s),

The Board of Directors of Godrej Agrovet Limited ("The Company") at its Meeting held today, i.e. on Wednesday, February 5, 2020, has approved the Unaudited Financial Results (both Standalone and Consolidated) as per the (IND AS) for the Quarter and Nine Months' period ended December 31, 2019.

We enclose a copy of the presentation for the Investors and Analysts and the same is being placed on the website of the Company i.e., <a href="https://www.godrejagrovet.com">www.godrejagrovet.com</a>.

Kindly take the above on your record.

Thanking you,

Yours sincerely,

For Godrej Agrovet Limited

Vivek Raizada Head- Legal & Company Secretary & Compliance Officer

Encl: As above





# **GODREJ AGROVET LIMITED**

PERFORMANCE UPDATE - 3QFY20 & 9MFY20

February 05, 2020





# **GAVL PERFORMANCE HIGHLIGHTS**

# **3QFY20 FINANCIALS – Key Highlights**



Particulars	Standalone			Consolidated		
(Rs crore, unless stated)	3QFY20	3QFY19	% Growth	3QFY20	3QFY19	% Growth
Total Income	1,340.6	1,061.0	26.4%	1,792.0	1,459.0	22.8%
Earnings before interest, tax and Depreciation (EBITDA)	89.0	64.5	38.0%	109.9	105.8	3.9%
EBITDA Margin (%)	6.6%	6.1%		6.1%	7.3%	
Profit before tax (PBT)	62.1	42.5	46.3%	68.0	72.9	(6.8%)
PBT Margin (%)	4.6%	4.0%		3.8%	5.0%	
Profit after tax (PAT)	45.4	27.9	62.4%	51.2	48.6	5.3%
PAT Margin (%)	3.4%	2.6%		2.9%	3.3%	
Earning Per Share (Rs.)	2.36	1.42		2.69	2.09	

#### Notes:

<sup>(1)</sup> Consolidated PBT includes share of profit from associates.

<sup>(2)</sup> Consolidated 3QFY20 results include results of Godrej Tyson Foods Ltd and Godrej Maxximilk Private Limited which became subsidiaries on 27<sup>th</sup> March 2019. Thus, the consolidated results for the current quarter are not comparable with the previous period results.

# 9MFY20 FINANCIALS – Key Highlights



Particulars		Standalon	е	Consolidated			
(Rs crore, unless stated)	9MFY20	9MFY19	% Growth	9MFY20	9MFY19	% Growth	
Total Income	3,994.1	3,392.7	17.7%	5,367.2	4,569.3	17.5%	
Earnings before interest, tax and Depreciation (EBITDA)	335.0	339.6	(1.4%)	393.1	423.4	(7.2%)	
EBITDA Margin (%)	8.4%	10.0%		7.3%	9.3%		
Profit before tax (PBT)	257.4	280.1	(8.1%)	262.5	337.6	(22.2%)	
PBT Margin (%)	6.4%	8.3%		4.9%	7.4%		
Profit after tax (PAT)	214.2	190.1	12.7%	231.4	228.7	1.2%	
PAT Margin (%)	5.4%	5.6%		4.3%	5.0%		
Earning Per Share (Rs.)	11.16	9.79		12.06	11.11		

#### Notes:

<sup>(1)</sup> Consolidated PBT includes share of profit from associates.

<sup>(2)</sup> Consolidated 9MFY20 results include results of Godrej Tyson Foods Ltd and Godrej Maxximilk Private Limited which became subsidiaries on 27<sup>th</sup> March 2019. Thus, the consolidated results for nine months are not comparable with the previous period results.

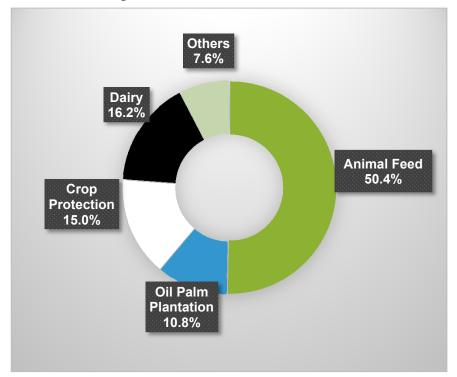
<sup>(3)</sup> Reported EBITDA and PBT for 9MFY19 includes non-recurring income of Rs.29.9 crore pertaining to profit earned on sale of land (net of expenses); Reported PAT includes net of taxes non-recurring income of Rs.23.0 crore (net of expenses)

<sup>4</sup> I Godrej Agrovet

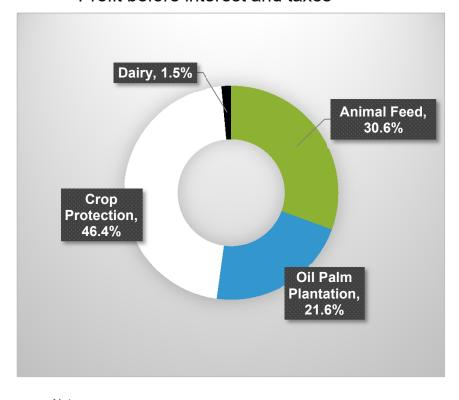


# 9MFY20 SEGMENT-WISE REVENUE AND PBIT

Segment Revenue Mix (1)



#### Profit before interest and taxes (2)



#### Note:

- (1) As % of total consolidated segment revenues
- (2) As % of total consolidated segment profit before interest and taxes excluding non-recurring income
- (3)'Others' includes financials of Godrej Tyson Foods Ltd and Godrej Maxximilk Private Limited



# **SEGMENT-WISE PERFORMANCE UPDATE**

# **ANIMAL FEED**





Leading compound feed play across Cattle (Milk), Broiler, Layer, Fish and Shrimp feed in India

Particulars	3Q FY20	3Q FY19	Growth	9MFY20	9MFY19	Growth
Sales Volume (tons)	3,50,290	3,24,261	8.0%	10,06,623	9,32,704	7.9%
Segment Revenue (Cr)	1013.0	766.0	32.2%	2,836.7	2,214.7	28.1%
Segment Result (Cr)	35.0	23.7	47.5%	120.4	82.4	46.2%
Segment Margin (%)	3.5%	3.1%		4.2%	3.7%	

- Animal feed volume growth was at 8.0% and 7.9% for 3QFY20 and 9MFY20, respectively, driven by growth in layer and fish feed segments
- Price hikes taken for end products led to significant improvement in profitability
  - Segment results increased by 47.5% and 46.2%, respectively, in 3QFY20 and 9MFY20
- However, prices for key raw materials continue to remain firm on a year-on- year basis







Largest domestic producer of Crude Palm oil and Palm Kernel Oil

Particulars	3Q FY20	3Q FY19	Growth	9MFY20	9MFY19	Growth
Segment Revenue (Cr)	225.0	181.2	24.2%	607.0	615.9	(1.5%)
Segment Result (Cr)	43.6	31.9	36.6%	85.0	113.6	(25.1%)
Segment Margin (%)	19.4%	17.6%		14.0%	18.4%	

- Higher volumes and sequential price recovery during the third quarter supported quarterly revenue and profitability growth
- However, lower end product prices and lower oil content in the peak season (first half of the year)
  adversely impacted the nine months performance Crude Palm Oil prices and Palm Kernel Oil were
  lower by 16% and 32%, respectively, in the first half
- Emphasis continues to remain on increasing the area under coverage and on improving yields





# CROP PROTECTION BUSINESS A





Agrochemical products produced cater to the entire crop lifecycles

Particulars	3Q FY20	3Q FY19	Growth	9MFY20	9MFY19	Growth
Segment Revenue (Cr)	91.2	108.2	(15.7%)	500.8	504.2	(0.7%)
Segment Result (Cr)	18.5	21.8	(15.2%)	148.0	151.2	(2.1%)
Segment Margin (%)	20.3%	20.1%		29.5%	30.0%	

Extended monsoon resulted in delayed sowing which impacted sales and profitability in 3QFY20

Launch of new products in the last nine months is expected to contribute to growth in the near-term

☐ Herbicides : Hitweed Maxx, Bloxit, Veteran

Insecticides: Prudens, Kliftan, Hanabi

☐ Fungicide : Rohelus



# ASTEC LIFESCIENCES





Manufactures a wide range of agrochemical active ingredients and pharmaceutical intermediates

Particulars	3Q FY20	3Q FY19	Growth	9MFY20	9MFY19	Growth
Revenue (Cr)	124.8	119.4	4.5%	342.0	297.1	15.1%
EBITDA (Cr)	24.8	24.3	1.9%	49.2	58.8	(16.3%)
EBITDA Margin (%)	19.8%	20.4%		14.4%	19.4%	

- In 3QFY20 and 9MFY20, revenue growth is mainly driven by enterprise sales, especially in the domestic markets
- However, margins have been adversely impacted by lower realisation, increase in input prices and deferral of export orders
- Continuous investments is being made in expanding capacities and backward integration projects which will support growth and margins in the medium-term

# **CREAMLINE DAIRY**





Particulars	3Q FY20	3Q FY19	Growth	9MFY20	9MFY19	Growth
Revenue (Cr)	285.5	278.0	2.7%	912.2	890.4	2.4%
EBITDA (Cr)	7.2	17.9	(59.6%)	30.2	30.0	0.6%
EBITDA Margin (%)	2.5%	6.4%		3.3%	3.4%	

- Revenue growth remain modest for 3QFY20 and 9MFY20, however, share of value added products has increased compared to the same period last year
- EBITDA declined year-on-year in the current quarter mainly due to sharp increase in the procurement costs
- Focus remains on strengthening the Jersey brand with continued marketing investment and new launches across product categories





# **GODREJ TYSON FOODS LIMITED**





Particulars	3Q FY20	3Q FY19	Growth	9MFY20	9MFY19	Growth
Revenue (Cr)	158.1	127.9	23.6%	401.5	366.7	9.5%
EBITDA (Cr)	(9.4)	10.9	(189.0%)	(14.4)	20.3	(171.1%)

- Revenue growth in current quarter is supported by growth in the Live Bird and Yummiez businesses
- EBITDA was significantly lower than last year on account of increase in cost of live birds

# **JOINT VENTURE**

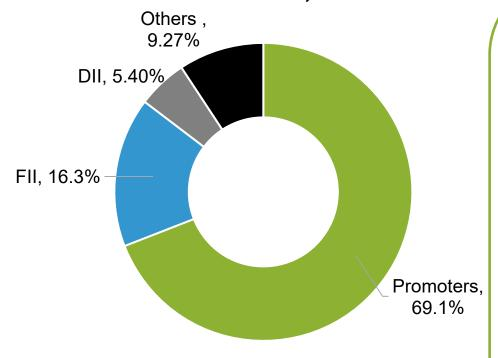
## **ACI GODREJ AGROVET PRIVATE LIMITED - BANGLADESH**

Particulars	3Q FY20	3Q FY19	Growth	9MFY20	9MFY19	Growth
Revenue (Cr)	254.0	140.8	80.4%	738.7	497.5	48.5%



## **GAVL SHAREHOLDING PATTERN**

# Shareholding pattern as on December 31, 2019



## **Major Investors**

- Temasek
- Aberdeen
- Vanguard
- J P Morgan
- IIFL Fund
- Kotak MF
- ICICI Prudential MF
- Tata MF
- Bajaj Holdings
- Life Insurance Corporation of India

### **CONTACT US**



## To know more, visit us at:

www.godrejagrovet.com

S Varadaraj Email: s.varadaraj@godrejagrovet.com gavlinvestors@godrejagrovet.com Chhavi Agarwal Email: chhavi.agarwal@godrejagrovet.com gavlinvestors@godrejagrovet.com



#### DISCLAIMER

Some of the statements in this communication may be forward looking statements within the meaning of applicable laws and regulations. Actual results might differ substantially from those expressed or implied. Important developments that could affect the Company's operations include changes in the industry structure, significant changes in political and economic environment in India, tax laws, import duties, litigation and labour relations



### THANK YOU FOR YOUR TIME AND CONSIDERATION