#### **CG Power and Industrial Solutions Limited**

Registered Office: CG House, 6th Floor, Dr Annie Besant Road, Worli, Mumbai 400 030, India T: +91 22 2423 7777 F: +91 22 2423 7733 W: www.cgglobal.com Corporate Identity Number: L99999MH1937PLC002641



Our Ref: COSEC/50/2019-20

August 27, 2019

By portal

The Corporate Relationship Department

BSE Limited

1st Floor, New Trading Ring
Rotunda Building,
Phiroze Jeejeebhoy Towers
Dalal Street, Mumbai 400 001

Scrip Code: 500093

The Assistant Manager – Listing

National Stock Exchange of India Ltd. Exchange Plaza, Bandra-Kurla Complex Bandra (East) Mumbai 400 051

Scrip Id: CGPOWER

Dear Sir/Madam,

### Sub: Schedule of Analyst call and Investor Presentation

Pursuant to Regulation 30 read with para A of Part A of Schedule III of the Securities and Exchange Board of India (Listing Obligations and Disclosure Requirements) Regulations, 2015 as amended from time to time, we wish to inform you that conference call with analyst / institutional investors is scheduled to be held on Wednesday, August 28, 2019, 10:00 a.m. (IST) onwards. The investor presentation for the call is attached herewith.

Please note that the above schedule is subject to changes due to exigencies on part of the Analysts/ Institutional Investors/the Company.

We would appreciate if you could take the same on record.

Thanking you

Yours faithfully,

For CG Power and Industrial Solutions Limited

Shikha Kapadia

Company Secretary and Compliance Officer

ACS no. 20733

Enct: As above







# CG Power and Industrial Solutions Limited

Company Update August 2019



### **Disclaimer**





This presentation may include statements which may constitute forward-looking statements. All statements that address expectations or projections about the future, including, but not limited to, statements about the strategy for growth, business development, market position, expenditures, and financial results, are forward looking statements. Forward looking statements are based on certain assumptions and expectations of future events and involves known and unknown risks, uncertainties and other factors. The Company cannot guarantee that these assumptions and expectations are accurate or exhaustive or will be realized. The actual results, performance or achievements, could thus differ materially from those projected in any such forward-looking statements. No obligation is assumed by the Company to update the forward-looking statements contained herein.

The information contained in these materials has not been independently verified. None of the information and analysis set out herein should be construed as admission of any facts or liability by the Company or on behalf of its subsidiaries. None of the Company, its Directors, Promoter or affiliates, nor any of its or their respective employees, advisers or representatives or any other person accepts any responsibility or liability whatsoever, whether arising in tort, contract or otherwise, for any errors, omissions or inaccuracies in such information or opinions or for any loss, cost or damage suffered or incurred howsoever arising, directly or indirectly, from any use of this document or its contents or otherwise in connection with this document, and makes no representation or warranty, express or implied, for the contents of this document including its accuracy, fairness, completeness or verification or for any other statement made or purported to be made by any of them, or on behalf of them, and nothing in this document or at this presentation shall be relied upon as a promise or representation in this respect, whether as to the past or the future. The information and opinions contained in this presentation are current, and if not stated otherwise, as of the date of this presentation. The Company relies on information or the opinions expressed in this presentation as a result of new information, future events or otherwise. Any opinions or information expressed in this presentation are subject to change without notice.

This presentation does not constitute or form part of any offer or invitation or inducement to sell or issue, or any solicitation of any offer to purchase or subscribe for, any securities of CG Power and Industrial Solutions Ltd (the "Company"), nor shall it or any part of it or the fact of its distribution form the basis of, or be relied on in connection with, any contract or commitment or to be relied in connection with an investment decision in relation to the securities of the Company therefore any person/ party intending to provide finance / invest in the shares/businesses of the Company shall do so after seeking their own professional advice and after carrying out their own due diligence procedure to ensure that they are making an informed decision. Neither the delivery of this document nor any further discussions by the Company with any of the recipients shall, under any circumstances, create any implication that there has been no change in the affairs of the Company since that date. This presentation is strictly confidential and may not be copied or disseminated, in whole or in part, and in any manner or for any purpose. No person is authorized to give any information or to make any representation not contained in or inconsistent with this presentation and if given or made, such information or representation must not be relied upon as having been authorized by any person. Failure to comply with this restriction may constitute a violation of the applicable securities laws. The distribution of this document in certain jurisdictions may be restricted by law and persons into whose possession this presentation comes should inform themselves about and observe any such restrictions.

## **Table of Contents**





- **Key Updates**
- II Business Section
- III Leadership & Shareholding
- **IV** Key Findings and Financial Impact
- V Annexure







## **Key Updates in Last Few Months**





### Leadership Update

- Narayan Seshadri has been appointed as independent director and chairman of operating committee
- Sudhir Mathur erstwhile independent director has been redesignated as a whole time executive director
- ◆ B Hariharan has resigned as non-executive director
- K. Neelkant, MD was away from day to day management during the period of investigation and continues to be away
- V. R. Venkatesh, CFO is serving notice period till the finalization of annual accounts for FY19

### **Other Updates**

- SRBC&COLLP has been appointed as a Joint Auditor
- Kanjurmarg facility is in the process of being transferred to facilitate monetization of land
  - Some of the orders have been transitioned to Indonesian and Bhopal facilities
- Royalty payment to Avantha Holdings Limited ("AHL") put in abeyance

### >40% Change in Shareholding

- Promoter shareholding has dropped to 8,574 shares (<0.01%) in May 2019</li>
- Currently the Top 5 shareholders of the Company are the following
  - Vistra 21.6%
  - Yes Bank 12.8%
  - HDFC 9.2%
  - Aditya Birla 8.9%
  - Bharti (SBM) Holding 8.3%

#### **Continued Business Momentum**

- Consistent positioning as a top 2 supplier across major product categories
- Uptick in motors & railway orders driving order book growth
- Refocus on previously discontinued international operations to improve profitability, cash flows and drive synergies

## Scope and Rationale of the Review





### **Key Events Timeline**

Operations Committee appointed by the board to suggest measures for value preservation and enhancement March 2019 An independent legal firm was appointed to further investigate the matter

of t

Independent legal firm submitted the initial findings of the investigation to risk & audit committee

6<sup>th</sup> August 2019

Review Process resulting in Management Compiled Financial Information and Board Discussion \*

19<sup>th</sup> August 2019









**April** 

2019









March 2019

Avantha Holding creditors commenced invocation of pledge of CG shares

**April 2019** 

Operations Committee was informed of certain specific transactions undertaken without proper authority

May 2019

One of the joint statutory auditors brought to notice of board certain transactions under Sec 143(12) for which board sought explanation from the Company August 2019

Additional transactions were identified by management

The Review has been performed by an Independent Legal Firm at the behest of Risk and Audit Committee and Operations Committee

Impact of the transactions/ entries identified in the Review has been included in the Management Compiled Financial Information

A full forensic investigation being initiated

Appropriate actions will be initiated against the involved parties under legal advice

\*Management compilation of unaudited standalone and consolidated financial position and profit and loss of the Company for the years ended 31st March 2019 and restated financial information and profit and loss for the year ended 31st March 2018 and April 1, 2017 ("Management Compiled Financial Information"). Management Compiled Financial Information is also defined in the press release dated August 19th 2019"

## **Financial Impact of Review Process**





### **Management Compiled Financial Information**

- On consolidated basis Company delivered a revenue of INR 7,998 Cr. and EBITDA of INR 274 Cr. during FY19
- On a standalone basis Company delivered a revenue of INR 5,356 Cr. and EBITDA of INR 355 Cr. during FY19

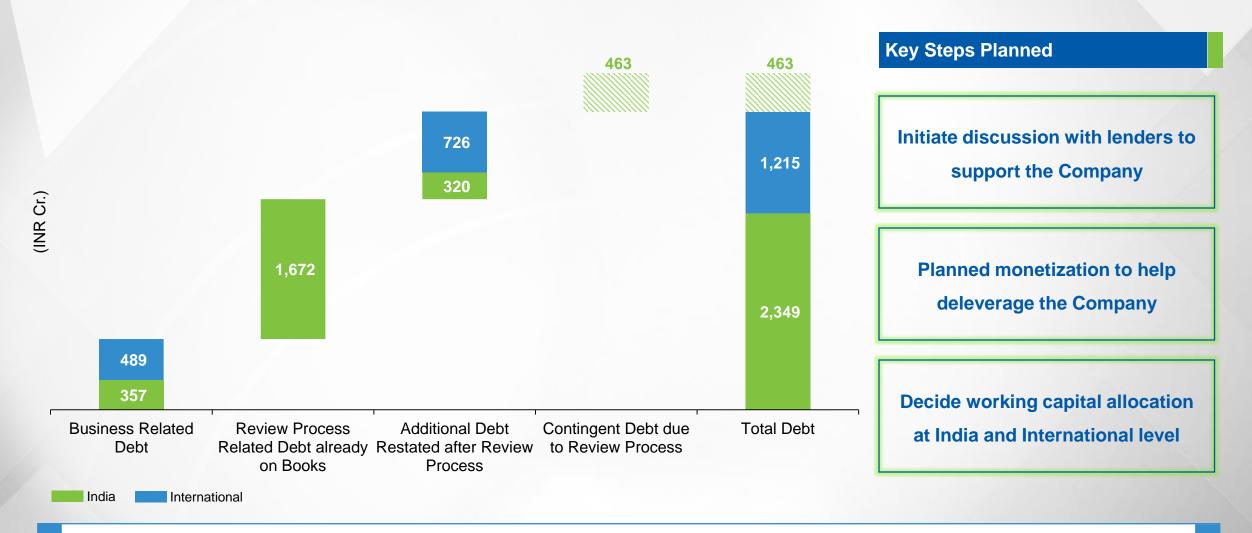
### **Financial Impact of Review Process**

- Financial Statements have been restated to incorporate the impact of identified transactions
- ◆ The FY18 consolidated liability of the company has increased from INR 6,405 Cr. to INR 7,976 Cr. post the impact of the identified transactions
- The FY18 consolidated net worth of the company has increased from INR 2,714 Cr. to INR 2,912 Cr. post the impact of the identified transactions
- ◆ Total FY18 consolidated receivables balances from various subsidiaries, promoter affiliate companies and connected parties has increased from INR 131 Cr. to INR 2,657 Cr. post the impact of the identified transactions
- A detailed review will be undertaken to assess the recoverability from related parties and the resultant net worth impact, in parallel a
  detailed deleveraging plan has been drawn up to avoid any disruption in the business

## Debt\* Position as of 31st March 2019







Management has undertaken initial discussions with lenders to establish completeness of the liability

## **Key Initiatives**





Improve
Transparency,
Governance and
Streamline
Corporate Structure

- "Top down" approach to a complete cultural change to regain trust, boost employee morale and set new standards of openness and cohesion
- ◆ Effective oversight through Board Committee
- <u>Strengthening of Management Team</u> Appoint key top management positions such as Group CFO, COO,
   HR Head and any other critical positions
- Overall realignment of the corporate structure to optimize the ability to run the business more efficiently and improve transparency in the system

Address Liquidity
Challenges

- Normalize working capital to restore optimal liquidity in the operations to enable strong revenue and EBITDA growth by undertaking the following:
  - Put forth inherent strength of the Company's businesses and resultant cash flows and seek lenders' support for any interim liquidity mismatch ahead of the deleveraging process
  - Work with lender consortium for continued support

Monetization of Non-Core assets and Fund-Raising Avenues

- Non-core Asset Monetization Evaluation of divestments of non-core assets, including but not limited to sale of Kanjurmarg land and CG House, without hampering the capability to serve customers
- Consider other fund-raising avenues including a potential equity raise for bridging the cash flow gaps as well as working capital requirement to avoid any business disruption

## **Key Initiatives (Cont'd.)**





## Improving Operational Efficiencies

- Inject liquidity into the businesses to enable achievement of full utilization
- ◆ Improve margins through better pricing of raw materials by reducing creditor balances
- Focus on other process efficiencies and bringdown overall direct and overhead costs

## Strategic Review of International Operations

- Review the international business with a view to making it a coherent part of business and drive synergies
  - Belgium: Focus existing high margin, fast growing product segments like systems and services business, transformers for solar sector
  - Hungary: Evaluate increase in penetration in the market by leveraging the existing unutilized capacity and entry barriers
  - Indonesia: Consider expansion to new SEA markets such as Vietnam and Philippines and increase revenue share from systems and services business

## Recoveries and Other Steps

- ◆ Facilitate early completion of Phase 2 Forensic Investigation to establish accountability and the end use of funds diverted
- Obtain appropriate legal inputs for assumption of newly identified liabilities





## **Business Section**



## **CG** at a Glance: Overview





82 years

of Presence in India

One of Top 10

World's Transformer Manufacturer #1

Motors Manufacturer in India #2

Transformers
& Switchgears
Manufacturer
in India

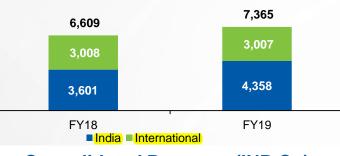
21

Industries catered to

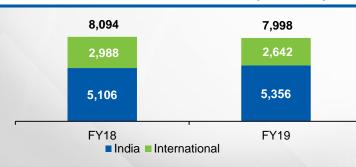
26

Manufacturing Units

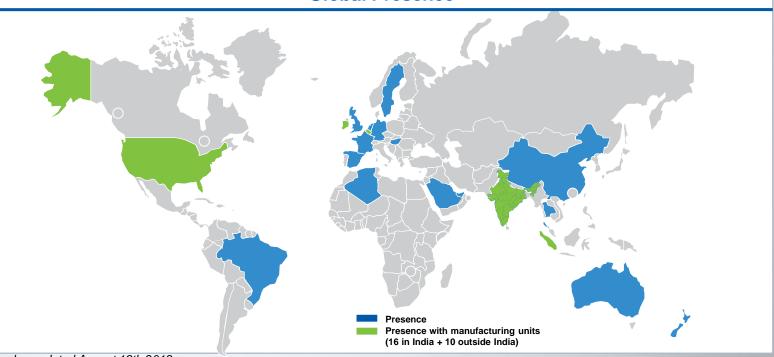
### **Consolidated Order Book (INR Cr.)**



### **Consolidated Revenue (INR Cr.)**



### **Global Presence**



12

## **CG** India at a Glance: Key Business Verticals



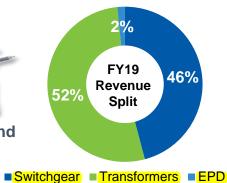
**INDUSTRIALS** 







**EPD** 



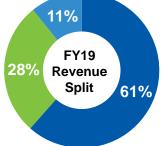
58% consolidated revenue contribution from Power Business

**Key Clientele** 











**Stampings** 



**Switchgear** 

**Railways** 



42% consolidated revenue contribution from Industrials

**Key Clientele** 





Transformers and

Reactors





























**Drives & Automation** 



**Motors** 



### **Business Verticals: Power**






### **End-to-End Solutions: Technologies Cover The Entire Energy Value Chain**



Generation

765kV Bushings:
First Indian company to get

**POWERGRID Approval** 



**Transmission** 

Fully integrated manufacturer of MV switchgears



**Distribution** 

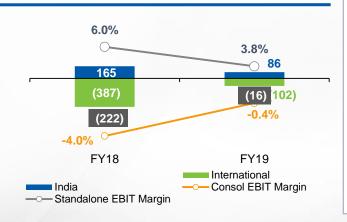
Complete range of Transformers:

Offers transformers in highest range
from 11kV to 2500 KVA

### **Segmental Revenue**



### Segmental EBIT



### **Key Products Market Size and Share**



## Power: Consistently among the Top 5 Players





### **Products**

**EHV Instrument Transformers** 



**Indicative Product** Market Size (INR Cr.)



**Indicative Rank (#)** 

Peers



551

21%

#2

GE, ABB, BHEL

**Surge Arresters** 



88

48%

#1

**OBLUM, Lamco** 

**Gas Circuit Breakers** 



755

26%

#2

**GE, Siemens** 

**MV Switchgear** 

Switchgears

**Transformers** 



2,320

13%

#4

ABB, Schneider

**HV GIS** 



1,523

5%

#2

Siemens, ABB

S6 (Vacuum Interrupters)



200

35%

#1

**BEL, ABB** 

Power **Transformers** 



6,600

9%

**GE, TBEA** 

Distribution **Transformers** 



4,700

5%

#5

#3

Voltamp, Tesla

### **Business Verticals: Industrials**



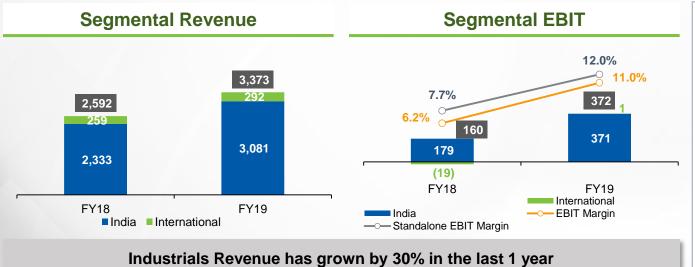


### **Key Highlights - Railways**

- Huge uptick in railways orders in FY19
  - Largest ever single order of 60 sets AC-AC propulsion system
  - Highest order from CLW & DLW for 582 nos. 3 phase traction motor
- 18-20% Market Share with CLW / DLW / DMW / ICF in rolling stock and 52% share in Relays & Point machines in zonal railways
- Market leader for relays, point machine and DETC

### **Key Highlights - Motors**

- Motors is a high growth, high margin and cash rich business segment
- CG has the ability to build large customized motors
- Largest channel partner network with high brand acceptance and numerous corporate approvals





Consolidated numbers

## Industrials: Consistently among the Top 5 Players



## Motors







**LT Motors** 

**Large Motors** 

**FHP Motors** 

**AC Traction** 

Motor TM 6068

**Propulsion** 

**Electrics** 

**IGBT Propulsion** 

System

Loco

**Transformer** 

Relay



**Products** 

### **Indicative Product** Market Size (INR Cr.)

3,820
970
750
485
863
1,514
404

1,514
481
90
88
105

### **Indicative Product Market Share (%)**

34%
17%
29%
31%
66%
17%
22%
59%
60%

40%

Indicative Rank (#)
#1
#2
#1
#2
#1
#5
#3
#1
#1

#1

### **Peers**

ABB, Siemens

Bhel, ABB

Marathon, Lawkim

Bhel, Saini

Bhel

BTIL, Bhel, ABB

ABB, Bhel

**AEW** 

Vossloh

Kanwar

Source: Management estimates for India

17


## Order Inflows & Order Book Breakup

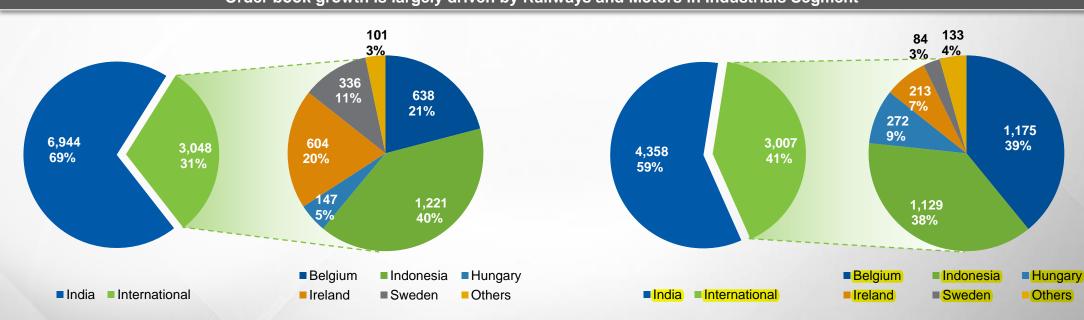




By Segment (India Operations)



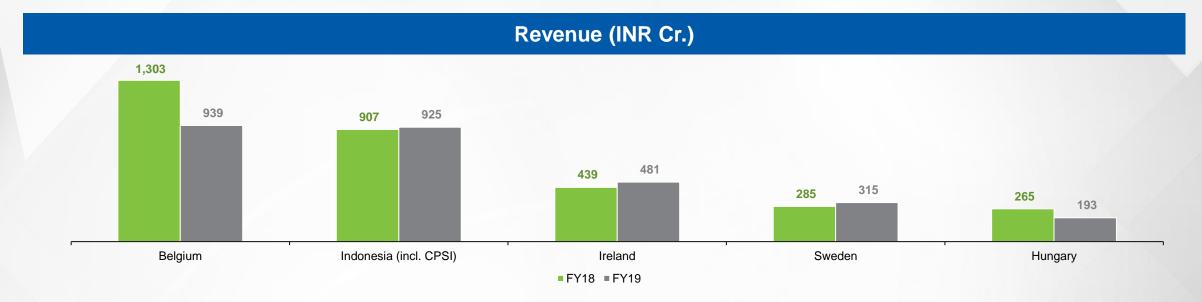


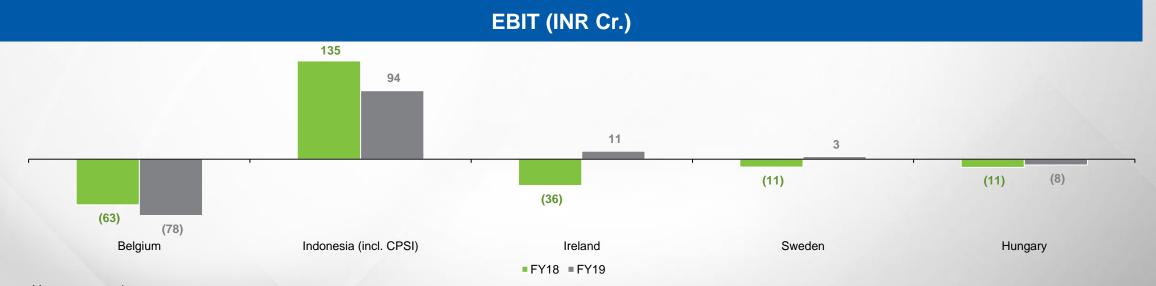


## **Performance of International Subsidiaries**















## **Leadership Team**





## Sudhir Mathur Whole Time Executive Director



- MBA, Cornell University & Economics graduate, SRCC
- Work Experience: 32+ Years
- Experience in operations, finance and strategic planning across high-growth sectors like Oil & Gas, Telecom and Infrastructure

### Ramesh Kumar Head – Rotating Machines



- BE Electrical, MNIT Allahabad
- Work Experience: 36 Years (29 years with CG)
- Managed several key roles in
   CG like AIMM Motors, Head –
   Pumps & Lighting and All India
   Sales Head

### Ranjan Singh Head - Railways



- MBA CRIM, Bhopal & BE DAVV, Indore
- Work Experience: 33 Years (25 years with CG)
- Has experience in Marketing,
   Business Development and
   after sales service

### Lloyd Pinto Head of Region – SEAP



- Business Excellence Assessor,
   CII, Bangalore
- Work Experience: 30 years with CG
- Experience across functions like International Sales and Marketing, P&L Head, Country Head and HR

## **Ananidya Basu** *Head - Transformers*



- ME, IISc & BE, Jadhavpur
   University
- Work Experience: 34 Years (26 years with CG)
- Experience across functions and companies like BNIPL and EMCO in the Transformer space

### Mukul Srivastava Head - Switchgears

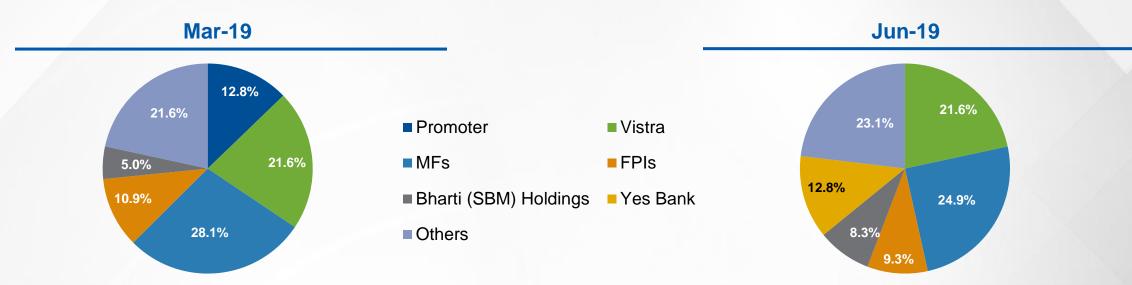


- M.Tech, IIT Kanpur
- Work Experience: 27 Years with CG
- Played instrumental role in turning around the CG LUCY plant during his stint as CEO at CG Lucy JV

## **Shareholding Pattern**







### **Key Shareholders with >1% shareholding as of Jun-19**

Vistra	21.6%
Yes Bank	12.8%
HDFC	9.2%
Aditya Birla	8.9%
Bharti (SBM) Holdings	8.3%
Franklin Templeton	3.2%
LIC	2.2%
Reliance Cap	2.0%
IDFC	1.5%
Van Guard	1.1%

- Vistra invoked Pledge in Mar-19
- Yes Bank invoked pledge in May-19
- Promoter Shareholding dropped down to 8,574
   shares (<0.01%) after Yes Bank invoked Pledge</li>
- Bharti (SBM) Holdings Private Limited acquired 8.3% stake from start of 2019

Source: BSE and Company





## **Key Findings and Financial Impact**



## **Summary: Key Findings**





Sr. No.	Reference	Transaction Summary	Adjustments* made in the Management Compiled Financial Information
1.	Consolidated Notes – 4 (a) Standalone Notes – 4 (a)	<ul> <li>Assignment of Nashik Property</li> <li>◆ Transaction was for sale and assignment of Nashik Property to connected party</li> <li>◆ Advance of INR 200 Cr. received from connected party towards consideration for assignment</li> <li>◆ Advances amounting to INR 198 Cr. made by the Company to a related party and a connected party</li> <li>◆ Transactions not approved by the Board</li> </ul>	Recognized receivables and liability pursuant to restatement
2.	Consolidated Notes – 4 (b) Standalone Notes – 4 (b)	<ul> <li>Sale of Kanjurmarg Property</li> <li>◆ Transaction was for sale of Kanjurmarg Property to connected party</li> <li>◆ Advance of INR 190 Cr. received from connected party towards sale consideration</li> <li>◆ Advances amounting to INR 192 Cr. made by the Company to connected party</li> <li>◆ Transactions not approved by the Board</li> </ul>	<ul> <li>◆ Standalone - Recognized receivables and liability pursuant to restatement</li> <li>◆ Standalone - Interest paid on amounts received from connected party has now been reclassified as finance cost from Professional fees amounting to INR 16 Cr. and exchange gain and loss amounting to INR 33 Cr. and advance to promoter amounting to INR 14 Cr. in FY18</li> </ul>
3.	Consolidated Notes – 4 (f) Standalone Notes – 4 (m)	<ul> <li>Cheques issued by Company in favor of a bank</li> <li>Credit facility sanctioned to the promoter group on back of Post-dated Cheques and Comfort Letter issued by the Company without authorization of the board of directors</li> <li>Post-dated Cheques were returned as dishonored due to insufficient funds</li> </ul>	<ul> <li>Company is seeking legal advice from independent law firm on the matter</li> <li>Disclosed contingent liability worth INR 392 Cr.</li> </ul>

<sup>\*</sup> Adjustments are subject to further investigation as stated in the detailed Notes to Consolidated and Standalone Management Compiled Financial Information Consolidated and Standalone notes refer to notes to Consolidated and Standalone Management Compiled Financial Information respectively





Sr. No.	Reference	Transaction Summary	Adjustments* made in the Management Compiled Financial Information
4.	Consolidated Notes – 4 (k)	EUR 44mn borrowing by CG Singapore from a bank and guaranteed by CG  ◆ Wholly-owned subsidiary availed term loan and utilized the same for unauthorized purposes  ◆ Entire amount was remitted immediately to an overseas non-CG affiliate company	<ul> <li>Recognized receivables and liability worth INR 342 Cr. in FY19</li> </ul>
5.	Consolidated Notes – 4 (I)	US\$ 40 Mn FC Term Loan by CG Middle East from a bank and guaranteed by a corporate guarantee from CG IBV  ◆ Indirect wholly-owned subsidiary availed term loan on back of pledge of inventory & corporate guarantee from CG IBV, a wholly owned subsidiary of the Company  ◆ No resolution at CG IBV for the corporate guarantee  ◆ Entire amount was remitted immediately to an affiliate company through series of transactions	<ul> <li>Recognized borrowings &amp; receivable worth INR 261 Cr.</li> <li>Recognized accrued interest expenses of INR 4 Cr. in FY18</li> </ul>
6.	Consolidated Notes – 4 (c) Standalone Notes – 4 (k)	Outstanding Trade Receivables from Identified Customers  ◆ Entered into tri-partite agreement with certain suppliers and related party  ◆ Liability to supplier was assigned to related party  ◆ Goods supplied were sold to certain customers which in turn got classified as bad debts	<ul> <li>As at 1<sup>st</sup> Apr-17, inventory &amp; trade payables worth INR 258 Cr. have been reversed</li> <li>In FY18 financials, followings reversals have been recorded- a) Revenue of INR 52 Cr, INR 2 Cr. of central service tax and cost of goods sold of 66 Cr. pertaining to sales made to specific customers, b) Cost of goods sold worth INR 102 Cr. c) Provision for slow-moving inventory worth INR 156 Cr.</li> <li>In FY19 financials, provision created on trade receivables worth INR 120 Cr. has been reversed</li> </ul>

<sup>\*</sup> Adjustments are subject to further investigation as stated in the detailed Notes to Consolidated and Standalone Management Compiled Financial Information Consolidated and Standalone notes refer to notes to Consolidated and Standalone Management Compiled Financial Information respectively





Sr. No.	Reference	Transaction Summary	Adjustments* made in the Management Compiled Financial Information
7.	Consolidated Notes – 4 (o)	<ul> <li>Advances to vendors in CG Singapore</li> <li>Advances paid to related parties for creating new business opportunities for a wholly-owned subsidiary</li> <li>Related parties did not possess requisite expertise for creating new business opportunities</li> <li>No clear defined scope of work/ targets</li> <li>No correspondence between related party and wholly-owned subsidiary</li> </ul>	<ul> <li>Group has decided to disclose transaction in related party transactions</li> </ul>
8.	Consolidated Notes – 4 (m)	Advances o/s in the books of CG Middle East  ◆ Advances given to suppliers who didn't have the expertise to deliver the specialized services  ◆ Contracts for such services were not approved by Board or Management	◆ Initiated the process of recovery of advances
9.	Consolidated Notes – 4 (g) Standalone Notes – 4 (c)	<ul> <li>INR 229 cr paid to related party</li> <li>Promoter Group entered in agreement to pay the company INR 229 Cr. to be kept into a fixed deposit</li> <li>Company to return the whole deposit amount if royalty payment not met by the given deadline</li> <li>Royalty payment to be made through the fixed deposit</li> <li>Interest income was booked by the company &amp; whole deposit amount with the interest was paid back to the Promoter Group</li> <li>Company has received a copy of the assignment cum put agreement from the bank</li> </ul>	<ul> <li>Company is in discussion with the lender as well as with its independent legal counsel with respect to tenability of the INR 71 Cr. outstanding liability and proposes to disclose this as a contingent liability</li> </ul>

<sup>\*</sup> Adjustments are subject to further investigation as stated in the detailed Notes to Consolidated and Standalone Management Compiled Financial Information Consolidated and Standalone notes refer to notes to Consolidated and Standalone Management Compiled Financial Information respectively





Sr. No.	Reference	Transaction Summary	Adjustments* made in the Management Compiled Financial Information
10.	Consolidated Notes – 4 (i) Standalone Notes – 4 (e)	Affiliate entities issued cheques of INR 300 Cr. (as on FY17) & INR 400 Cr. (as on FY18) inspite of insufficient funds  Affiliate entities issued cheques in favor of Company in spite of insufficient funds  Company recorded past-dated cheques as bank balances before presenting for payment  Advanced monies to the affiliate entities & presented cheques post funding	<ul> <li>Company has decided to increase the receivable balance from affiliate entities for FY17 and FY18 by INR 300 Cr. and INR 400 Cr. respectively and reduce the balances with banks by the same amount</li> <li>Recognized accrued interest income of INR 8 Cr. in FY18 and INR 16 Cr. in FY19 in standalone financials</li> </ul>
11.	Consolidated Notes – 4 (h) Standalone Notes – 4 (d)	<ul> <li>Co-borrowing INR 200 Cr. with subsidiary in FY17</li> <li>INR 200 Cr. was co-borrowed along with subsidiary which the company used for its own purpose</li> <li>The debt was classified as "Liabilities associated with Group of assets classified as held for sale and discontinued operations" as on 31st March 2017 (INR 200 Cr.) and 31st March 2018 (INR 195 Cr.)</li> <li>Subsidiary was unable to service the debt</li> </ul>	<ul> <li>Company has reclassified the debt to borrowing</li> <li>Accordingly, INR 25 Cr. in FY18 was reclassified as interest cost from "Loss from discontinued operations before tax"</li> </ul>
12.	Consolidated Notes – 4 (d)	<ul> <li>Inappropriate recording of sales transaction and related purchase</li> <li>Inappropriate recording of sales transactions with certain specific customers aggregating to INR 41 Cr. Recorded purchase of INR 38 Cr. pertaining to these sales transactions</li> <li>Lack of adequate documentation evidencing the receipt and dispatch of goods and requisite approvals for these transactions</li> <li>Unable to trace and establish the existence of counter-parties</li> </ul>	Following reversals have been recorded  ◆ Revenue of INR 41 Cr.  ◆ Purchases of INR 38 Cr.  This has led to decrease in PBT of INR 2 Cr. in FY18

<sup>\*</sup> Adjustments are subject to further investigation as stated in the detailed Notes to Consolidated and Standalone Management Compiled Financial Information Consolidated and Standalone notes refer to notes to Consolidated and Standalone Management Compiled Financial Information respectively





Sr. No.	Reference	Transaction Summary	Adjustments* made in the Management Compiled Financial Information
13.	Consolidated Notes – 4 (j) Standalone Notes – 4 (f)	<ul> <li>Inappropriate offsetting of liabilities and receivables</li> <li>◆ Group availed short term borrowings from certain banks of INR 245 Cr. in FY18</li> <li>◆ These borrowings were inappropriately offset against the receivables from related parties</li> </ul>	<ul> <li>Group has restated the balances in FY18 financials</li> </ul>
14.	Consolidated Notes – 4 (n)	<ul> <li>Inappropriate offsetting of investments against borrowings</li> <li>◆ INR 133 Cr. (Eur 16.5 mn) were invested in mutual funds in FY18</li> <li>◆ These investments were inappropriately offset against borrowings during FY18</li> </ul>	◆ Restatement of investments and borrowings
15.	Consolidated Notes – 4(p) Standalone Notes – 4 (n)	Write-off of receivables from promoter, promoter affiliate company and third parties amounting to INR 519 Cr. in FY18  ◆ Receivables worth INR 519 Cr. were written off and an expense was recognized under the head of "Exceptional Items" in FY18 due to lack of sufficient documentation explaining the nature and purpose of these advances	Reversal of these write offs and restating the balances
16.	Consolidated Notes – 4(r)	<ul> <li>Inappropriate offsetting of advances and receivables</li> <li>During FY18 Group received unexplained advances from various parties amounting to INR 421 Cr.</li> <li>These advances were inappropriately offset against receivables from affiliate companies</li> </ul>	◆ Group has restated the balances in financials

<sup>\*</sup> Adjustments are subject to further investigation as stated in the detailed Notes to Consolidated and Standalone Management Compiled Financial Information Consolidated and Standalone notes refer to notes to Consolidated and Standalone Management Compiled Financial Information respectively





Sr. No.	Reference	Transaction Summary	Adjustments* made in the Management Compiled Financial Information
17.	Consolidated Notes – 4(s)	Advances to third parties  ◆ During FY17, FY18 and FY19 Group gave advances to third parties	<ul> <li>Group has plans to initiate the process for recovery of advances</li> </ul>
18.	Consolidated Notes – 4(t)	Non-controlling interest in Indonesian subsidiary  ◆ 5% share with minority shareholders in line with Management and Support Services agreement	<ul> <li>Liability towards Non-controlling shareholders of INR 26 Cr. is restated as of April 1, 2017 with corresponding decrease in retained earnings</li> <li>Profit share pertaining to minority is also restated by INR 6 Cr. for FY18</li> </ul>
19.	Standalone Notes – 4 (g)	<ul> <li>Reclassification of advances to wholly owned subsidiary</li> <li>Company gave some advances to the wholly owned subsidiary which were to be paid back on sale of the power transformer business of the wholly owned subsidiary</li> <li>Due to termination of the agreement of sale of transformer business, the wholly owned subsidiary was not in a position to repay the advances</li> <li>Although the advances were expected to be collected after 12 months they were classified under current advances</li> </ul>	◆ The advances of INR 1,150 Cr. have been reclassified under non-current advances from current advances
20.	Standalone Notes – 4 (h)	<ul> <li>Impairment of investments in wholly owned subsidiary</li> <li>Company had total exposure/receivable of INR 2,352 Cr. towards wholly owned subsidiary</li> <li>Company carried out an impairment assessment for this exposure and evaluated the recoverability</li> </ul>	<ul> <li>Recognized an impairment provision of INR 1,325 Cr. in FY19</li> </ul>

<sup>\*</sup> Adjustments are subject to further investigation as stated in the detailed Notes to Consolidated and Standalone Management Compiled Financial Information Consolidated and Standalone notes refer to notes to Consolidated and Standalone Management Compiled Financial Information respectively





Sr. No.	Reference	Transaction Summary	Adjustments* made in the Management Compiled Financial Information
21.	Consolidated Notes – 4(q) Standalone Notes – 4 (i)	<ul> <li>Inappropriate classification of receivables to subsidiary financials</li> <li>Advances of INR 332 Cr. were made to promoter in FY17 and subsequently erroneously assigned to third parties</li> <li>In FY19 advances of INR 44 Cr. and INR 26 Cr. were made to connected party and a related party respectively and were erroneously assigned to subsidiary</li> </ul>	<ul> <li>Restated the receivable as receivable from promoter</li> <li>Reversed the effect of such assignment in financial statements</li> </ul>
22.	Standalone Notes – 4 (j)	<ul> <li>Reclassification of advances to subsidiary</li> <li>◆ Company gave some advances to subsidiary which were classified under current advances for the period of 31<sup>st</sup> March 2018 and 30<sup>th</sup> September 2018</li> <li>◆ Company expects to realize the balances after 12 months from the reporting date</li> </ul>	<ul> <li>Company has reclassified INR 1,226 Cr. from current to non-current for the period ended 31<sup>st</sup> March 2019</li> </ul>
23.	Consolidated Notes – 4 (e) Standalone Notes – 4 (I)	Discontinued Operations in Jalgaon  ◆ Settlement was done with MSEDCL in FY18	<ul> <li>Assessment of recoverability of dues</li> <li>Written off INR 34 Cr. receivables in FY19</li> <li>Restated FY18 financials to reflect fair value of receivables</li> </ul>
24.	Consolidated Notes – 4 (u) Standalone Notes – 4 (o)	Tax effect of adjustments	◆ Tax effect of INR 22 Cr. for the above adjustments had been recorded in the financial statements of FY18 and INR 2 Cr. for prior years has been recorded in retained earnings as at 1 April 2017

<sup>\*</sup> Adjustments are subject to further investigation as stated in the detailed Notes to Consolidated and Standalone Management Compiled Financial Information Consolidated and Standalone notes refer to notes to Consolidated and Standalone Management Compiled Financial Information respectively

## **Financial Performance: Consolidated**





Particulars (INR Cr.)	FY18 (Reported)	FY18 (Restated)	FY19
Revenue from operations	6,288	8,094	7,998
EBITDA <sup>1</sup>	455	110	274
EBITDA %	7.2%	1.4%	3.4%
EBIT <sup>2</sup>	306	(142)	49
EBIT %	4.9%	-1.7%	0.6%
Profit / Loss after tax from continuing operations	(393)	(662)	(469)
PAT %	-6.3%	-8.2%	-5.9%
Total Comprehensive Income after Tax	(1,315)	(890)	(635)

## Financial Performance: Consolidated (Cont'd.)





Particulars (INR Cr.)	FY18 (Reported)	FY18 (Restated)	FY19
Assets			
Total Non-Current Assets	1,962	4,600	4,568
Total Current Assets	4,198	4,718	3,984
Assets for discontinued operations	2,959	1,571	1,703
Total Assets	9,119	10,889	10,254
Equities and Liabilities			
Total Equity	2,714	2,912	2,191
Total Non-Current Liabilities	941	2,360	1,987
Total Current Liabilities	3,258	5,042	5,449
Liabilities for discontinued operations	2,206	574	627
Total Equity and Liabilities	9,119	10,889	10,254

## **Financial Performance: Standalone**





Particulars (INR Cr.)	FY18 (Reported)	FY18 (Restated)	FY19
Revenue from operations	5,079	5,106	5,356
EBITDA <sup>1</sup>	345	474	355
EBITDA %	6.8%	9.3%	6.6%
EBIT <sup>2</sup>	243	372	251
EBIT %	4.8%	7.3%	4.7%
Profit / Loss after tax from continuing operations	(273)	86	(1,381)
PAT %	-5.4%	1.7%	-25.8%
Total Comprehensive Income	(359)	(15)	(1,527)

## Financial Performance: Standalone (Cont'd.)





Particulars (INR Cr.)	FY18 (Reported)	FY18 (Restated)	FY19
Assets			
Total Non-Current Assets	2,434	6,081	4,607
Total Current Assets	4,906	2,650	2,295
Assets for discontinued operations	75	52	280
Total Assets	7,415	8,783	7,183
Equities and Liabilities			
Total Equity	3,841	4,154	2,527
Total Non-Current Liabilities	904	1,692	1,155
Total Current Liabilities	2,670	2,935	3,500
Liabilities for discontinued operations	1	1	-
Total Equity and Liabilities	7,415	8,783	7,183







## **Consolidated Profit & Loss Statement**





	FY18		
(INR Cr.)	(Reported)	(Restated)	FY19
Income from operations			
Revenue from operations	6,288	8,094	7,998
Other income	40	39	49
Total Income	6,327	8,133	8,047
Expenses			
(a) Cost of materials consumed	4,227	5,296	5,038
(b) Purchases of stock-in-trade	47	47	35
(c) Changes in inventories of finished goods, work-in-progress and stock-in-trade	135	(134)	125
(d) Excise duty	99	99	-
(e) Employee benefits expense	532	1,081	1,063
(f) Finance costs	219	321	383
(g) Depreciation and amortization expense	149	252	225
(h) Foreign exchange (gain) / loss (net)	-	(71)	97
(i) Other expenses	792	1,666	1,365
Total Expenses	6,201	8,556	8,331
Loss before share of loss in associates and joint venture, exceptional items and tax	126	(423)	(284)
Share of loss in associates and joint venture	(2)	(2)	-
Exceptional items (net)	(443)	(135)	(167)
Loss before tax	(319)	(560)	(451)
Tax expense / (credit):			
Current tax	75	64	83
Deferred tax charge / (credit)	75	38	(65)
Loss from continuing operations after tax	(393)	(662)	(469)
Loss from discontinued operations before tax	(799)	(102)	(29)
Tax credit on discontinued operations	(27)	(35)	(11)
Loss from discontinued operations after tax	(773)	(67)	(18)
Net loss for the year	(1,166)	(729)	(487)
Other comprehensive income:			
(a) (i) Items that will not be reclassified to profit or loss	(40)	(39)	(138)
(ii) Income tax relating to items that will not be reclassified to profit or loss	3	3	1
(b) (i) Items that will be reclassified to profit or loss	(112)	(126)	(12)
Total comprehensive income after tax	(1,315)	(890)	(635)
Total comprehensive income attributable to:			
(a) Equity holders of the parent	(1,313)	(894)	(632)
(b) Non-controlling interests	2	(4)	4

## **Consolidated Balance Sheet – Assets**





(INR Cr.)	FY18 (Reported)	FY18 (Restated)	FY19
Non-current Assets:	•	•	
(a) Property, plant and equipment	1,379	2,034	1,747
(b) Capital work-in-progress	39	50	68
(c) Goodwill	167	147	141
(d) Intangible assets	161	184	162
(e) Intangible assets under development	34	35	23
(f) Financial assets			
(i) Investments	145	279	130
(ii) Trade receivable	-	-	13
(ii) Loans	7	7	7
(iv) Others	-	1,801	2,246
(g) Deferred tax assets (net)	28	62	23
(h) Other non-current assets	2	2	7
Total Non-current Assets	1,962	4,600	4,568
Current Assets:			
(a) Inventories	588	1,226	1,193
(b) Financial assets			
(i) Investments	0	0	0
(ii) Trade receivables	2,009	2,364	1,696
(iii) Cash and cash equivalents	652	380	242
(iv) Bank balances other than (iii) above	42	45	21
(v) Loans	44	48	34
(vi) Others	0	4	6
(c) Current tax assets (net)	97	78	34
(d) Other current assets	767	572	758
Total Current Assets	4,198	4,718	3,984
Assets classified as held for sale and discontinued operations	2,959	1,571	1,703
TOTAL - ASSETS	9,119	10,889	10,254

## Consolidated Balance Sheet - Equity & Liabilities



(INR Cr.)	FY18 (Reported)	FY18 (Restated)	FY19
Equity			
(a) Equity Share capital	125	125	125
(b) Other equity	2,589	2,787	2,066
Total Equity	2,714	2,912	2,191
Liabilities			
Non-current Liabilities:			
(a) Financial liabilities			
(i) Borrowings	837	1,495	1,382
(ii) Other financial liabilities	2	392	298
(b) Provisions	66	76	84
(c) Deferred tax liabilities (net)	36	398	223
(d) Other non-current liabilities	0	0	0
Total Non-current Liabilities	941	2,360	1,987
Current Liabilities:			
(a) Financial liabilities			
(i) Borrowings	779	1,243	1,283
(ii) Trade payables	1,424	1,839	2,450
(iii) Other financial liabilities	477	769	773
(b) Other current liabilities	459	928	731
(c) Provisions	120	263	213
Total Current Liabilities	3,258	5,042	5,449
Liabilities associated with group of assets classified as held for sale and discontinued operations	2,206	574	627
TOTAL - EQUITY AND LIABILITIES	9,119	10,889	10,254

## **Standalone Profit & Loss Statement**





	FY		
(INR Cr.)	(Reported)	(Restated)	FY19
Income from operations			
Revenue from operations	5,079	5,106	5,356
Other income	198	225	220
Total Income	5,277	5,331	5,576
Expenses			
(a) Cost of materials consumed	3,453	3,368	3,729
(b) Purchases of stock-in-trade	47	47	35
(c) Changes in inventories of finished goods, work-in-progress and stock-in-trade	179	91	(72)
(d) Excise duty	98	98	-
(e) Employee benefits expense	363	328	372
(f) Finance costs	214	302	337
(g) Depreciation and amortization expense	102	102	104
(h) Foreign exchange (gain) / loss (net)	-	(131)	63
(i) Other expenses	594	831	875
Total Expenses	5,050	5,036	5,442
Profit before exceptional items and tax	227	295	134
Exceptional items (net)	(453)	(133)	(1,518)
Profit / (loss) before tax	(226)	162	(1,384)
Tax expense / (credit) :			
Current tax	-	29	50
Deferred tax	47	47	(53)
Profit / (loss) from continuing operations after tax	(273)	86	(1,381)
Loss from discontinued operations before tax	(80)	(102)	(34)
Tax credit on discontinued operations	(28)	(35)	(12)
Loss from discontinued operations after tax	(52)	(67)	(22)
Net loss for the year	(325)	19	(1,403)
Other comprehensive income:			
(i) Items that will not be reclassified to profit or loss	(36)	(36)	(125)
(ii) Income tax relating to items that will not be reclassified to profit or loss	2	2	1
Total comprehensive income after tax	(359)	(15)	(1,527)

## **Standalone Balance Sheet – Assets**





(INR Cr.)	FY18 (Reported)	FY18 (Restated)	FY19
Non-current Assets:	(inputity)	(**************************************	
(a) Property, plant and equipment	1,288	1,288	967
(b) Capital work-in-progress	8	8	11
(c) Intangible assets	49	49	40
(d) Intangible assets under development	32	32	23
(e) Financial assets			
(i) Investments	1,029	1,029	899
(ii) Trade receivables		_	6
(iii) Loans	7	2,381	1,378
(iv) Others	20	1,292	1,281
(f) Other non-current assets	2	2	2
Total Non-current Assets	2,434	6,081	4,607
Current Assets:			
(a) Inventories	414	414	531
(b) Financial assets			
(i) Investments	0	0	0
(ii) Trade receivables	1,720	1,600	1,179
(iii) Cash and cash equivalents	593	193	125
(iv) Bank balances other than (iii) above	1	1	1
(v) Loans	1,570	41	62
(vi) Others	46	46	41
(c) Current tax assets (net)	84	65	32
(d) Other current assets	479	291	325
Total Current Assets	4,906	2,650	2,295
Assets classified as held for sale and discontinued operations	75	52	280
TOTAL - ASSETS	7,415	8,783	7,183

## Standalone Balance Sheet – Equity & Liabilities



(INR Cr.)	FY18 (Reported)	FY18 (Restated)	FY19
Equity			
(a) Equity Share capital	125	125	125
(b) Other equity	3,715	4,029	2,402
Total Equity	3,841	4,154	2,527
Liabilities			
Non-current Liabilities:			
(a) Financial liabilities			
(i) Borrowings	837	1,012	684
(ii) Other financial liabilities	1	391	298
(b) Provisions	53	53	55
(c) Deferred tax liabilities (net)	12	236	118
Total Non-current Liabilities	904	1,692	1,155
Current Liabilities:			
(a) Financial liabilities			
(i) Borrowings	631	876	1,037
(ii) Trade payables			
-Total outstanding dues of micro enterprises and small enterprises	82	82	124
-Total outstanding dues of creditors other than micro enterprises and small enterprises	1,171	1,171	1,567
(iii) Other financial liabilities	412	432	531
(b) Other current liabilities	274	274	166
(c) Provisions	101	101	76
Total Current Liabilities	2,670	2,935	3,500
Liabilities associated with group of assets classified as held for sale and discontinued operations	1	1	-
TOTAL - EQUITY AND LIABILITIES	7,415	8,783	7,183

