

Dated: 17th February, 2019

The Secretary
BSE Limited
New Trading Wing,
Rotunda Building,
PJ Tower, Dalal Street,
Mumbai- 400001

The Manager
National Stock Exchange of India Limited
Exchange Plaza, C-1, Block "G"
5th floor, Bandra Kurla Complex,
Bandra East,
Mumbai- 400051

Sir, Investor Presentation

Please find enclose Investor Presentation of the Company.


Please treat this as compliance with Regulation 30 of the SEBI (Listing Obligations & Disclosure Requirements) Regulations, 2015.

Thanking you, Yours faithfully


For MBL Infrastructures Ltd.

Anuohav Maheshwari (Company Secretary)

Encl: a/a



Company Overview



Company Overview



Company Overview

- MBL Infrastructures Ltd. (MBL) was incorporated in 1995 and is listed on BSE & NSE since 2010 and is promoted by Mr. Anjanee Kumar Lakhotia. The shareholding of the Promoter and Promoter Group has increased to 68.49%.
- MBL Infrastructures Ltd. (MBL) is engaged in the execution of civil engineering projects in various business segments namely: **Highways** (EPC, BOT, O&M), **Building, Housing** & Urban Infrastructure, **Railways/Metro** and Other Infrastructure.
- MBL provides integrated engineering, procurement and construction (EPC) services for civil construction and infrastructure sector projects.
- MBL was among the first batch of contractors to be awarded the contracts of prestigious North South East West Corridor by NHAI and was the first to complete the project.
- MBL was amongst the early batch of contractors to be awarded contract for maintenance of National Highways by NHAI.
- MBL has witnessed a continuous growth in bid capacity and pre-qualification capability.
- The Company has a large fleet of sophisticated equipment, including hot mix plants, sensor pavers, tandem rollers, soil compactors, stone crushers, loaders, excavators, tippers, motor graders, concrete batching plants, transit mixers, concrete pumps, dozers, cranes etc.

Business Segments

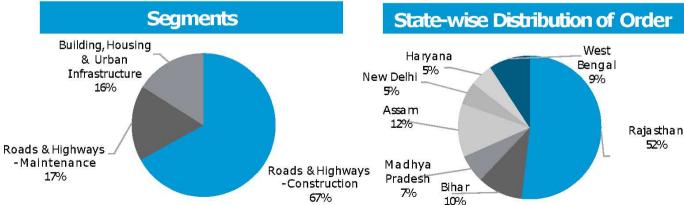


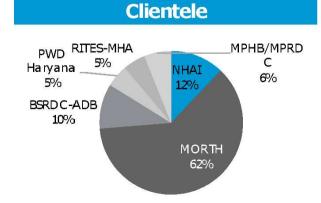




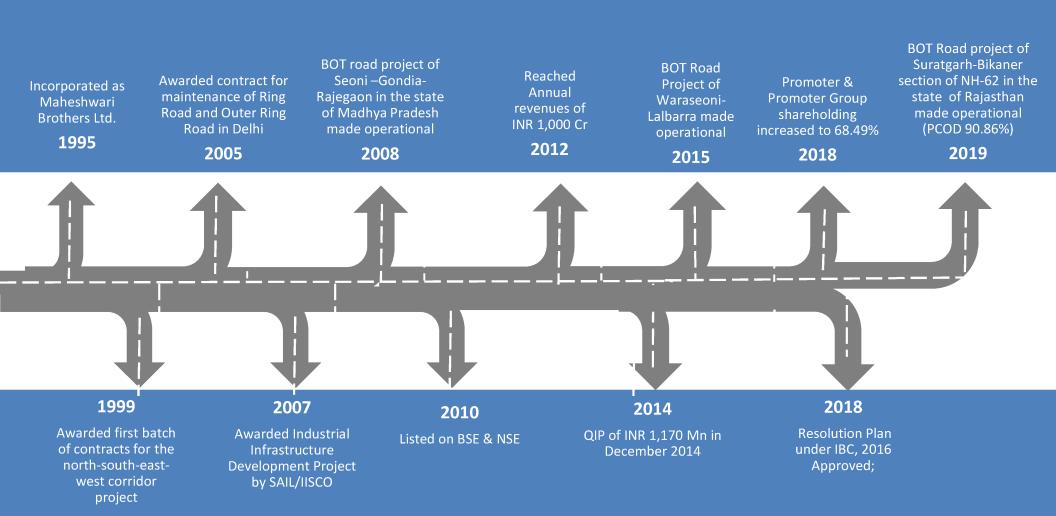








Key Milestones



Board of Directors



Mr. Anjanee Kumar Lakhotia (Chairman & Managing Director)

- Promoter of the Company
- · Has over two decades of experience in the infrastructure industry.
- A commerce graduate from St. Xaviers College, Kolkata and is a fellow member of the Institute of Chartered Accountants of India.

Mr. Ashwini Kumar Singh (Independent Director)

- Has been associated with SAIL as Director (Commercial) & Managing Director of Rourkela Steel Plant & other capacities and with Essar Steel Ltd as resident Director of their Jharkhand Unit.
- Holds a degree in electrical engineering from Jadavpur University, Kolkata.
- Fellow member of the Institute of Engineers, Indian Council of Arbitration, All India Management Association and the National HRD Network.

Mr. Bhagwan Singh Duggal (Independent Director)

- Associated with CPWD for over three decades and retired as Director General (Works). He was involved in planning and design, modernisation & restorations of marquee governments. Retired as Director General- CPWD
- Architecture from School of Planning and Architecture-Delhi, Post Graduate Diploma in Housing, Planning & Building, Netherlands.

Ms. Sunita Palita (Independent Director)

- A post graduate in Anthropology from Miranda House, Delhi University with a Post-graduate Diploma in Journalism from Indian Institute of Mass Communication, New Delhi.
- She is presently a life member of Indian Science Congress.

Awards & Certifications



NHAI Pre-Qualification for Public Private Partnership (INRMn)

11,057

11,871

BOT (Toll) & Annuity

HAM

Awards











2nd Fastest Growing Construction Company (Medium Category) in India and India's TopChallenger at the 14th & 13th Construction World Global Awards

MBL has been recognized amongst the Best Infrastructure Brands by Economic Times in 2016 3rd Fastest Growing Construction Company (Medium Category) at 10th, 11th and 12th Annual Construction World Global Awards

MBL Infrastructure Ltd. has been featuredin Dun & Bradstreet's India's Leading Infrastructure Companies in 2016

Certifications







ISO 9001:2008 ISO 14001:2004 OHSAS 18001:2007

Key Strengths





expertise

Track record of winning government contracts as a prime contractor



Integrated Business Model

- In House Design & Engineering
- In-House Construction
- In-House Quarrying, Bitumen
 & Concrete division

Business Overview



Business Segments





Highway Construction EPC

- •In recent years, the company has executed and commenced a number of praiseworthy projects in the states of West Bengal, Madhya Pradesh, Maharashtra, Assam, Uttar Pradesh, Delhi, Rajasthan, Karnataka, Haryana, Odisha, Andhra Pradesh, Bihar and Uttarakhand.
- •Huge opportunities are available to Company in its core competence area of Civil Engineering projects particularly in the roads and highways.



Highway - BOT Projects

- •MBL was an early entrant into the BOT space from 2002 onwards.
- •NHAI Pre-qualification for Single BOT (Toll & Annuity) project up to INR 11,057 Mn.
- •MBL has an integrated business model to execute the BOT projects which includes Design and Engineering, In-house construction Equipment Bank, Toll Collection and O&M, Traffic Estimation



Highway - O&M

- •MBL was awarded the first ever contract for comprehensive maintenance of Inner & Outer Ring Road of NCT, New Delhi in 2005.
- •The Company's road maintenance attracted public appreciation; this encouraged the government to award more maintenance contracts to private sector companies.



Building, Housing & Urban Infrastructure

- •MBL is also engaged in Industrial & Urban Infrastructure Development projects across the country.
- •With its impeccable track record, the company gets good order flow from authorities such as PWD Haryana, MP Housing & Infrastructure Board, etc.
- •MBL is currently executing several Housing / Building Projects PAN India as an EPC contractor.



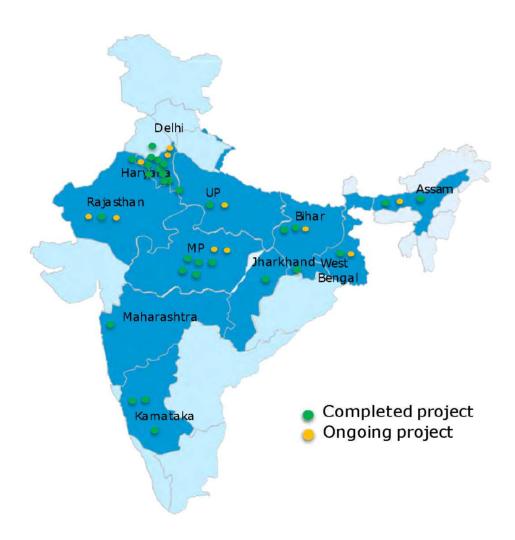
Railways/Metro & Other Infrastructure

- •In Railways, the company has executed railway over bridge, railway under bridge works primarily and civil works.
- •MBL has completed two RUBs at Narela & Badli and a ROB at Faridabad and three ROBs at Sonepat.

Geographical Presence & Marquee Clients



PAN INDIA PRESENCE



Excellent Relationship with Government Authorities & Marquee Clients
















Current Projects



Current Projects



Roads & Highways Construction Projects:-

S.No.	Project Name	Client	Amount (INR Mn)
1.	Development & Operation of Bikaner - Suratgarh Section of NH-62 (Km. 553/869 of NH-11 to Km. 173/000 of NH-62 (earlier NH-15)) in the State of Rajasthan through PPP on DBFOT basis	Ministry of Road Transports & Highways	6,118.9 (PCOD 90.86% achieved)
2.	Widening & Strengthening of existing National Highway from 2 Lane to 4 Lane from Km 183.000 to 163.895 of Sonapur to Guwahati Section of NH-37 in the State of Assam on EW-II under program of NHDP Package AS-03	- .	2,145.9
3.	Improvement / Upgradation of roads and bridges of Shivganj – Rafiganj - Goh-Uphara-Devkund-Baidrabad Road (SH-68),Package-1	Bihar State Road Development Corporation Ltd.	1,817.8
4.	Rehabilitation and up gradation of Pundibari to Baxirhat section of NH-31 from Km 770.00 to 816.00 of NH-31 in the State of West Bengal to two lanes with paved shoulders under NHDP-IV on EPC basis		1,646.1
	Total		11,849.2

Roads & Highways Maintenance Projects:-

S.No.	Project Name	Client	Amount (INRMn)
1.	Maintenance of Bikaner - Suratgarh Section of NH- 62 (Km. 553/869 of NH-11 to Km. 173/000 of NH-62) in the State of Rajasthan	Ministry of Road Transports & Highways	3,012.2
2.	Maintenance of Waraseoni-Lalbarra Road in the state of Madhya Pradesh	M.P.Road Development Corporation Ltd	98.5
	Total		3,110.7

Current Projects



Building, Housing & Urban Infrastructures Projects:-

S.No.	Project Name	Client	Amount (INRMn)
1.	Construction of various buildings i/c residences of National Law University in Rajiv Gandhi Education City at Rai in Sonepat Distt		920.1
2.	Construction of 222 flats {Basement + Ground + 10 storied) at Keelandev i/c Internal Water Supply, S & F Internal Electrification works & Development work	M.P. Housing Board, Bhopal	626.1
3.	Re-Development of Police Colony Delhi Cantt, Delhi	RITESLtd for Ministry of Home Affairs	495.3
4.	Construction of Police Line & Residential Quarters at Kondli Check Post, Delhi	RITESLtd for Ministry of Home Affairs	429.2
5.	Construction of 96 flats {Basement + Ground + 12 storied) Tulsi Tower I/C Internal W/S, S/F, Internal Electrification works, & Development work at Tulsi Nagar Bhopal	M.P. Housing Board,Bhopal	399.7
	TOTAL		2,870.4

Current BOT Project



Particulars (INRin Mn)	Waraseoni-Lalbarra Road	Bikaner-Suratgarh
Type	Toll & Annuity	Toll
Project Cost (INR Mn)	766	8,59.37
Economic Interest	100%	99.99%
Project Road Length (Kms)	18.3	172.4
Concession Period (years)	15	16
Toll Start Date	Aug-15	Feb-19 (PCOD 90.86% achieved)
Concession end date-Original Extension applied for	June2027 July 2028	September2029 March 2033
State	Madhya Pradesh	Rajasthan
Awarding Authority	MPRDC	MORTH (Through PWD Rajasthan)

Project Gallery - Roads & Highways Construction Projects



Development & Operation of Bikaner-Suratgarh



Development & Operation of Bikaner-Suratgarh



Development & Operation of Bikaner-Suratgarh



Widening & Strengthening of existing National Highway from 2 lane to 4 lane of Sonapur to Guwhati section



4 lane of km 41-51 of Agra Dholpur of NH-3, Rajasthan



Construction of 2 lanes at Sonepat



Construction of flyover in Guwahati



4 laning at Agra- Gwalior section, NH-2, MP



Widening and strengthening from 2 lane to 4 lane at Guwahati, Assam



Project Gallery - Building, Housing & Urban Infrastructures Projects



Police & Residential Quarters at Kandli, New Delhi



Office of Police station Delhi Cantt.



Residential accommodation for NHAI staff at Pocket B5, Sector 17, Dwarka, New Delhi



144 category V & 24 category VI at Hisar



Construction of Police station & staff flats, New Delhi



Construction of 92 flats at Mahadev Towers, Bhopal



Residential construction at Dwarka, New Delhi



Construction of 222 Flats at Keelandev tower, Bhopal



Construction of 96 flats at Tulsi Tower, Bhopal



Project Gallery



Roads & Highways Maintenance Projects

Maintenance of NH-2, Barwa Adda – Panagarh Section (KM 398.75 – KM 512.00) in the state of Jharkhand & West Bengal)



Toll Plaza construction at Delhi -Agra, NH-2



Comprehensive maintenance of ring road, Delhi



Rail/Metro & Other Infrastructure

Construction of Metro rail depot, Delhi




Construction of RUB at Badli, New Delhi



Approach road at SAIL Plant







Some Completed Roads & Highways Construction Projects



S.No.	Project Name	Client	Amount (INRMn)
1.	Development & Operation of Bikaner - Suratgarh Section of NH-62 (Km. 553/869 of NH-11 to Km. 173/000 of NH-62) in the State of Rajasthan through PPP on DBFOT basis	Ministry of Road Transports & Highways	6,118.9 (PCOD 90.86% achieved)
2	Development of State Highways (Districts Bhagalpur-Banka) under Rashtriya Sam Vikas Yojna, Package No 9A.	CPWD - Rashtriya Sam Vikas Yojna- Bihar	1,298.2
3.	Faridabad Bypass -Construction of additional 10.50 mtr lane & widening & strengthening of existing lane to 10.50 mtr for Haryana Urban Development Authority (HUDA)	Haryana Urban Development Authority (HUDA)	1,250.0
4.	Contract with NHAI-Rehabilitation and Up gradation of Chitradurga section (JV with Supreme Infrastructure (India) Limited)	NHAI – National Highway Authority Of India	1,224.2
5.	Strengthening, Widening, Upgradation, Operation and Maintenance of 114 km long Seoni-Balaghat Road	Madhya Pradesh Road Dev. Corp. Limited.	1,082.0
6.	Contract with MPRDC funded by Asian Development Bank - Nagod - Jasso - Saleha - Pawai - Mohindra - Semaria Amanganj Road (Package no.9)	Madhya Pradesh Road Dev. Corp. Limited.	850.4
7.	Development and Operation / Maintenance of the Two Laning with paved shoulder of Waraseoni - Lalbarra Road on BOT (Toll+Annuity) basis in the State of Madhya Pradesh	Madhya Pradesh Road Dev. Corp. Limited.	622.2
8.	Contract with MPRDC funded by Asian Development Bank - Amanganj Malhera (SH-10)(Package no. 10)	Madhya Pradesh Road Dev. Corp. Limited.	603.5
9.	Two-laning of Waraseoni-Lalbarra Major District Road (Length 18.30 k.m.) on Design, Build, Finance, Operate and Transfer (DBFOT) on (BOT Toll Plus Annuity) basis at M.P.	Madhya Pradesh Road Dev. Corp. Limited.	467.4
10	Construction of additional service road and side drains from 146- 156km marks, including 2-lane flyover on Guwahati Bypass section of NH-37 on East West Corridor programme of NHDP	National Highways Authority of India	362.9
11.	4 Laning of 41 km mark to 51 km mark of Agra-Dholpur section of NH-3 in Rajasthan.	National Highways Authority of India	205.2

Some Completed Roads & Highways Maintenance Projects



S.No.	Project Name	Client	Amount (INRin Mn)
1	Maintenance of Outer & Inner Ring Road of Delhi	PWD National Capital Territory - Delhi	392.4
2	Maintenance of main carriageway, service road and side drains and median maintenance including periodical renewal from Km 146.000 to Km 163.895 on Guwahati Bypass of NH-37 in Assam (Contract Package No. CP-01/2009)	National Highways Authority of India	280.2
3.	Improvement and Routine Maintenance of BarwaAdda - Panagarh section of NH-2 (398.8 to 512 km marks) in the state of Jharkhand & West Bengal	National Highways Authorityof India	122.7
4.	Maintenance and Rehabilitation of 75 to 282 km marks of Tumkur Harihar section of NH-4 in Karnataka	National Highways Authority of India	116.0
5.	Improvement and Routine Maintenance of the Bangalore-Neelmangla section of NH-4 (10 - 29.5 km marks) & Bangalore-Hosur section of NH-7 (8 - 33 km marks) in Karnataka		89.7

Some Completed Building, Housing & Urban Infrastructure Projects



S.No.	Project Name	Client	Amount (INRin Mn)
1.	Re-Development of Police Colony Delhi Cantt, Delhi	RITESLtd for Ministry of Home Affairs	498.2
2	Construction of Residential Accommodation for NHAI staff at Pocket B-5, Sector-17, Dwarka, New Delhi including all civil works, sanitary /plumbing and electrical works etc.	National Highways Authority of India	484.7
3.	Civil works in the campus of Rajiv Gandhi Thermal Power Project with TCIL, a profitable central govt organization at Hisar Dist.	Haryana State Road & Bridge Development Corporation Limited.	444.1
4.	Construction of Group Housing Residential Apartments namely "NBCC Town" on Delhi Saharanpur Highway, Village Khekra, Distt. Baghpat, UP	NBCC	424.6
5.	Streetscaping & Beautification of MCDRoads around Dr. Karni Singh Shooting Range and JLN Sports complex	Municipal Corporation of Delhi	295.5
6.	Street Scaping & Beautification of Various roads around IGI Stadium under PWD	PWD National Capital Territory – Delhi	199.4
7.	Construction of 92 FLATS at Mahdev Parisar Oppsite Board Office Bhopal including internal water supply and sanitary fittings, internal electrification, community & commercial and Development works	MP Housing Board	197.5

Some Completed Metro, Railway and other Infrastructure Projects



S.No.	Project Name	Client	Amount (INRin Mn)
1.	Civil works for construction of Depot cum workshop at Kalindi Kunj on Line-8 for Delhi MTRS Project Phase-III	Delhi Metro Rail Corporation Limited	852.3
2.	Construction of 4 Lanes ROB on Rai Nahra Bahadurgarh Road level crossing No. 21 on Delhi – Ambala Railway Line in Sonepat District	Public Works Department, B&R, Haryana	432.6
3.	Construction of approaches of two lane ROB at Sonepat on Sonepat-Purkhas Moi Raod at level crossing No. 29 on Delhi- Ambla Railway Line	Public Works Department, B&R, Haryana	328.9
4.	Contract with SAIL- Construction of Approach road (2 lane with provision of 4 lane) from GT road at Neamatpur to Burnpur	Steel Authority of India Limited	250.5
5.	Construction of Road under bridge on Auchandi road, connecting to G. T. road to Badli Industrial area (on Delhi – Ambala Line) for Municipal Corporation of Delhi		244.9
6.	Construction of road under bridge on existing railway line level crossing on Narela lampur road at Narela	Municipal Corporation of Delhi	237.0
7.	Construction of 2 Lanes ROB at Sonepat at Level X ing B-27 at Km, 42/17-19 on Delhi Ambala Railway Section, Sonepat Gohana Road at RD 77 in Sonepat Distt.	Public Works Department, B&R, Haryana	226.5
8.	Construction of ROB (Railways Over Bridge) at BadkhalChowk, Faridabad and all other works contingent thereto.	Haryana Urban Development Authority	191.2

Strategic Overview



Resolution Plan under IBC, 2016



Plan

•Resolution plan submitted by Mr. A K Lakhotia, Promoter Director has been approved by Hon'ble NCLT by order dated 18th April, 2018.

Terms of Plan

- Payment of CIRP cost and workmen dues on priority.
- •Operational and other creditors (except financial creditors) to be paid in three years.
- Statutory dues to be paid in three years.
- Financial Creditors:
 - (a) Cash credit facility @ one year MCLR of SBI plus spread of 0.70% p.a
 - (b) Working Capital Term Loan @ one year MCLR of SBI plus spread of 0.70% p.a.
 - (c) Issuance of Secured 0.10% Non-convertible debentures (NCDs) aggregating to Rs 1188.34 crores redeemable over a period of 9.75 years (at a premium of 10% at the time of final redemption).
 - (d) External Commercial Borrowings be restructured to be paid over a period of 9.75 years @ one year MCLR of SBI plus spread of 0.70% p.a. in Indian rupees.
 - (e) Term Loans from NBFC Lenders to be restructured to be paid over a period of 9.75 years @ one year MCLR of SBI plus spread of 0.70% p.a.
- •The repayment of the aforesaid liabilities at (b), (d) and (e) would be made in 39 unequalled quarterly installments. NCDs pursuant to (c) above have since been issued and are redeemable in 39 unequalled quarterly instalments.

Issue of NCDs

NCDs aggregating to Rs 1188.34 crores issued to Banks repayable in 39 unequalled quarterly installments with coupon rate of 0.10% p.a. and to be redeemed at premium of 10% of the face value at the end of the tenure.

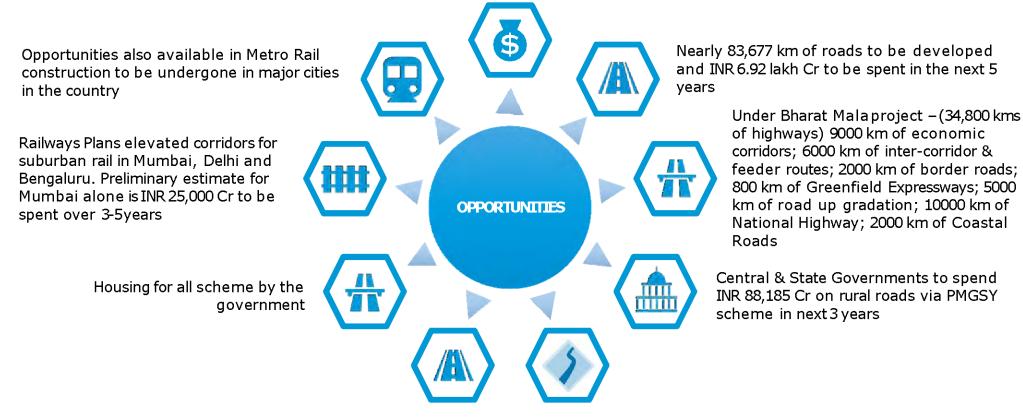
Equity Infusion

- In terms of the Resolution Plan contribution from the Promoters and Promoters Group will be INR128.19 Cr over a period of three years. The Promoters have already infused INR 63.30 Cr.
- Equity holding of the Promoter and Promoter group has increased to 68.49%.

Opportunities




In the Union Budget 2017-18, the Government of India has allotted INR 64,000 Cr to NHAI for roads and highways and INR 27,000 Cr for PMGSY.



Poor existing infrastructure in the country resulting in huge opportunities

Infrastructure Sector is the focus of the government. Special impetus has been given to Roads & Highways.

Financial Overview



Standalone Income Statement



Particulars (INRMn)	FY15	FY16	FY17	FY18	YTD 31.12.18
Income*	19,513	23,308	23,077	5,454	2,039
Operating Expenses	17,238	20,893	22,706	4,545	976
EBITDA	2,275	2,415	371	909	1,063
EBITDAMargin (%)	11.66%	10.36%	1.61%	16.66%	52.13%
Finance Cost	953	1,168	1,451	2,460	803
Depreciation	154	172	178	146	104
Profit Before Exceptional Item & Tax	1,168	1,075	(1,258)	(1,697)	156
Exceptional Item (Income)	-	-	-	4,021	-
Profit Before Tax	1,168	1,075	(1,258)	2,324	156
Current Tax	245	266		<u>-</u>	Vite.
Income Tax for earlier years	54	_	_	-	92
Deferred Tax	67	(38)	(606)	(66)	(385)
Profit After Tax	802	847	(652)	2,390	541
PATMargin (%)	4.11%	3.63%	NA	43.83%	26.53%
Other Comprehensive Income	-	=	3	6	4
Total Comprehensive Income	802	847	(649)	2,396	545
Diluted EPS (INR) (After Exceptional Items)	19.34	20.42	NA	57.80	6.24

^{*}Includes otherincome

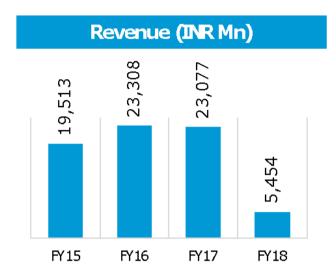
Standalone Balance Sheet

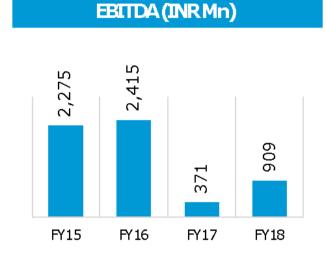


Particulars (INRMn)	FY17	FY18	H1-FY19	Particulars (INRMn)	FY17	FY18	H1-FY19
EQUITIES & LIABILITIES				ASSETS			
Shareholder Funds				Non-current Assets			
Share Capital - Equity	415	415	1,048	Property, plant & equipments	1,592	1,447	1,378
Other Equity	6,170	8,566	8,749				
LIABILITIES				Financial assets			
Non-Current Liabilities				Investments	2,184	2,184	3,031
Financial Liabilities				Trade receivables	9,890	8,540	9,362
Borrowings	981	6,904	6,759	Loans	533	371	·
Trade Payables	4	680	792	Others	<u></u>	22	22
Other Financial Liability	=	55	58	Deferred tax assets (net)	239	302	342
Provisions	14	6	7	Other non current assets	2,798	7,314	6,690
Other non current liabilities	*	3,674	3,789	Current Assets			
Non Current Tax Liabilities (net)	-	245	238	Inventories	251	63	76
Current Liabilities				Financial assets			
Financial Liabilities				Investments	<u></u>		4.
Borrowings	12,225	1,201	1,189	Trade receivables	2,308	918	1,235
Trade Payables	1,196	418	459	Cash and cash equivalents	36	44	67
Other Financial Liability	750	227	105	Other Bank Balance	66		
Other current liabilities	346	723	780	Others	501	571	527
Provisions	27	26	26	Other Current Assets	1,995	1,364	1,269
Current Tax Liabilities (net)	269	-					
GRAND TOTAL	22,393	23,140	23,999	GRAND TOTAL	22,393	23,140	23,999

Standalone Financial Snapshot

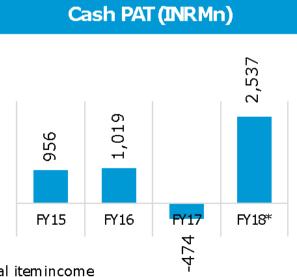


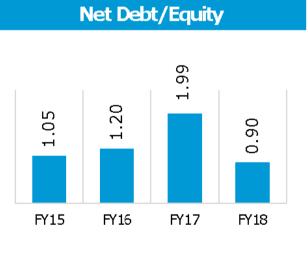






PAT (INRMn)





^{*}Includes exceptional itemincome

Consolidated Income Statement



Particulars (INRMn)	FY15	FY16	FY17	FY18	YTD31.12.18
Income*	19,649	23,629	23,205	5,767	2,071
Operating Expenses	17,249	20,903	22,717	4,558	1044
EBITDA	2,400	2,726	488	1,209	1027
EBITDAMargin (%)	12.22%	11.53%	2.10%	20.96%	49.59%
Finance Cost	1,011	1,278	1,471	2,499	925
Depreciation	202	332	272	227	116
Profit Before Exceptional Item & Tax	1,187	1,116	(1,255)	(1,517)	(14)
Exceptional Item (Income)	=	_	_	1,638	_
Profit Before Tax	1,187	1,116	(1,255)	121	(14)
Current Tax	249	276	-	1	-
Income Tax for earlier years	55	-	-	=	-
Defereed Tax	67	(28)	(613)	(71)	(397)
Profit After Tax	816	868	(642)	191	383
PAT Margin (%)	4.15%	3.67%	NA	3.31%	18.49%
Other Comprehensive Income	-	-	3	6	4
Total Comprehensive Income	816	868	(639)	197	387
Non-controlling Interest	=	H	÷	(36)	<u>e</u> 2
Net Profit/ (Loss) after taxes and Non- controlling interest	816	868	(639)	161	387
Diluted EPS (INR) (After Exceptional Items)	19.68	20.35	NA	4.75	4.38

*Includes otherincome

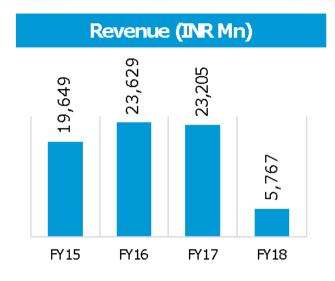
Consolidated Balance Sheet

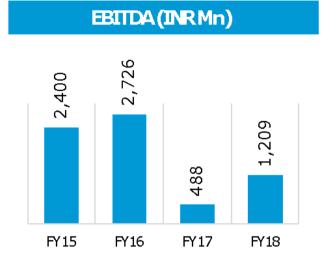


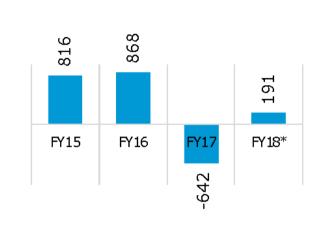
Other Equity 6,334 6,539 6,494 Goodwill 150 150 Non Controlling Interest 263 113 - Other Intangible assets 497 206 LTARILITIES Intangible assets under development 8,597 7,251 Non-Current Liabilities Financial assets - - Financial Borrowings Investments - - Borrowings 6,390 11,969 12,370 Trade receivables 10,295 8,984 Trade Payables - 680 792 Others - 124 Other Financial Liability - 56 58 Deferred tax assets (net) 234 301 Provisions 14 6 7 Other non current assets 2,802 7,209 Deferred tax liabilities (Net) - - Current Assets 251 63 Non Current Tax Liabilities 52 3,674 3,789 Inventories 251 63 Non Current Liabilities - 245 238	rs (INRMn) FY	Mn) FY17 FY18 H1-FY	19 Particulars (INRMn)	FY17	FY18	H1-FY19
Share Capital - Equity	SILITIES .		ASSETS			
Other Equity 6,334 6,539 6,494 Goodwill 150 150 Non Controlling Interest 263 113 Other Intangible assets 497 206 LIABILITIES Interest Interest Interests Financial assets Financial Borrowings Financial assets Borrowings 6,390 11,969 12,370 Trade receivables 10,295 8,984 Trade Payables - 680 792 Others - 124 Other Financial Liability - 56 58 Deferred tax assets (net) 234 301 Provisions 14 6 7 Other non current assets 2,802 7,209 Deferred tax liabilities (Net) - - - Current Assets Other non current liabilities 52 3,674 3,789 Inventories 251 63 Non Current Tax Liabilities (Net) - 245 238 Financial assets Current Liabilities 1,224 1,203 1,18	unds		Non-current Assets			
Non Controlling Interest 263 113 - Other Intangible assets 497 206	- Equity	y 415 415 1,	Property, plant & equipments	1,592	1,447	1,378
Intangible assets under development 8,597 7,251	6	6,334 6,539 6,	194 Goodwill	150	150	150
Non-Current Labilities Financial assets Financial Borrowings Investments Borrowings 6,390 11,969 12,370 Trade receivables 10,295 8,984 Trade Payables - 680 792 Others - 124 Other Financial Liability - 56 58 Deferred tax assets (net) 234 301 Provisions 14 6 7 Other non current assets 2,802 7,209 Deferred tax liabilities (Net) - - Current Assets 2,802 7,209 Other non current liabilities 52 3,674 3,789 Inventories 251 63 Non Current Tax Liabilities (Net) - 245 238 Financial assets - - Current Liabilities - 245 238 Financial assets - - Financial Liabilities - Trade receivables 2,408 1,040 Borrowings 12,245 1,203 1,189 Cash and cash equivalents 43 51 Tr	g Interest	est 263 113	- Other Intangible assets	497	206	197
Investments Financial Borrowings Financ			Intangible assets under development	8,597	7,251	7,743
Borrowings 6,390 11,969 12,370 Trade receivables 10,295 8,984 Trade Payables - 680 792 Others - 124 Other Financial Liability - 56 58 Deferred tax assets (net) 234 301 Provisions 14 6 7 Other non current assets 2,802 7,209 Deferred tax liabilities (Net) - - Current Assets 251 63 Other non current liabilities 52 3,674 3,789 Inventories 251 63 Non Current Tax Liabilities - 245 238 Financial assets - - Current Liabilities - 11,245 1,203 1,189 Cash and cash equivalents 2,408 1,040 Borrowings 12,245 1,203 1,189 Cash and cash equivalents 43 51 Trade Payables 1,220 448 507 Bank Balances other than above 73 8 Other Financial Liability	abilities	5	Financial assets			
Trade Payables - 680 792 Others - 124 Other Financial Liability - 56 58 Deferred tax assets (net) 234 301 Provisions 14 6 7 Other non current assets 2,802 7,209 Deferred tax liabilities (Net) - - Current Assets 251 63 Other non current liabilities 52 3,674 3,789 Inventories 251 63 Non Current Tax Liabilities (Net) - 245 238 Financial assets - - Current Liabilities Investments - - - - - Financial Liabilities Trade receivables 2,408 1,040 -	wings		Investments	4	# <u>#</u> #	_
Other Financial Liability - 56 58 Deferred tax assets (net) 234 301 Provisions 14 6 7 Other non current assets 2,802 7,209 Deferred tax liabilities (Net) - - Current Assets 251 63 Other non current liabilities 52 3,674 3,789 Inventories 251 63 Non Current Tax Liabilities (Net) - 245 238 Financial assets - - Current Liabilities Investments - - - - Financial Liabilities Trade receivables 2,408 1,040 Borrowings 12,245 1,203 1,189 Cash and cash equivalents 43 51 Trade Payables 1,220 448 507 Bank Balances other than above 73 8 Other Financial Liability 1,289 1,121 863 Others 129 267	6	6,390 11,969 12,	770 Trade receivables	10,295	8,984	9,792
Provisions 14 6 7 Other non current assets 2,802 7,209 Deferred tax liabilities (Net) - - - Current Assets - - - Current Assets -	s	- 680	92 Others	4	124	155
Deferred tax liabilities (Net) - - Current Assets Other non current liabilities 52 3,674 3,789 Inventories 251 63 Non Current Tax Liabilities (Net) - 245 238 Financial assets - - Current Liabilities Investments - - - Financial Liabilities Trade receivables 2,408 1,040 Borrowings 12,245 1,203 1,189 Cash and cash equivalents 43 51 Trade Payables 1,220 448 507 Bank Balances other than above 73 8 Other Financial Liability 1,289 1,121 863 Others 129 267	al Liability	ty - 56	58 Deferred tax assets (net)	234	301	357
Other non current liabilities 52 3,674 3,789 Inventories 251 63 Non Current Tax Liabilities (Net) - 245 238 Financial assets - - Current Liabilities Investments - - - Financial Liabilities Trade receivables 2,408 1,040 Borrowings 12,245 1,203 1,189 Cash and cash equivalents 43 51 Trade Payables 1,220 448 507 Bank Balances other than above 73 8 Other Financial Liability 1,289 1,121 863 Others 129 267		14 6	7 Other non current assets	2,802	7,209	6,737
Non Current Tax Liabilities 245 238 Financial assets Current Liabilities Investments - - Financial Liabilities Trade receivables 2,408 1,040 Borrowings 12,245 1,203 1,189 Cash and cash equivalents 43 51 Trade Payables 1,220 448 507 Bank Balances other than above 73 8 Other Financial Liability 1,289 1,121 863 Others 129 267	abilities(Net)	(Net)	- Current Assets			
Current Liabilities Investments - - Financial Liabilities Trade receivables 2,408 1,040 Borrowings 12,245 1,203 1,189 Cash and cash equivalents 43 51 Trade Payables 1,220 448 507 Bank Balances other than above 73 8 Other Financial Liability 1,289 1,121 863 Others 129 267	rent liabilities	oilities 52 3,674 3,	789 Inventories	251	63	76
Financial Liabilities Trade receivables 2,408 1,040 Borrowings 12,245 1,203 1,189 Cash and cash equivalents 43 51 Trade Payables 1,220 448 507 Bank Balances other than above 73 8 Other Financial Liability 1,289 1,121 863 Others 129 267	ax Liabilitis (Net)	litis (Net) - 245	38 Financial assets			
Borrowings 12,245 1,203 1,189 Cash and cash equivalents 43 51 Trade Payables 1,220 448 507 Bank Balances other than above 73 8 Other Financial Liability 1,289 1,121 863 Others 129 267	ies		Investments	-	140	_
Trade Payables 1,220 448 507 Bank Balances other than above 73 8 Other Financial Liability 1,289 1,121 863 Others 129 267	lities		Trade receivables	2,408	1,040	1,350
Other Financial Liability 1,289 1,121 863 Others 129 267	12	12,245 1,203 1,	89 Cash and cash equivalents	43	51	72
	s 1	1,220 448	Bank Balances other than above	73	8	1
	al Liability 1	ity 1,289 1,121	363 Others	129	267	226
Other current liabilities 542 1,944 2,168 Other current assets 2,000 1,342	liabilities	es 542 1,944 2,	.68 Other current assets	2,000	1,342	1,318
Provisions 26 26 Current tax assets (net)		26 26	26 Current tax assets (net)	-	826	5
Current Tax Liabilities (net) 281 4 8	abilities (net)	(net) 281 4	8			
GRAND TOTAL 29,071 28,443 29,557 GRAND TOTAL 29,071 28,443	. 29,	29,071 28,443 29,	57 GRAND TOTAL	29,071	28,443	29,557

Consolidated Financial Snapshot

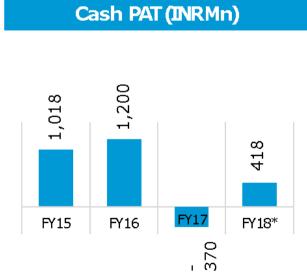


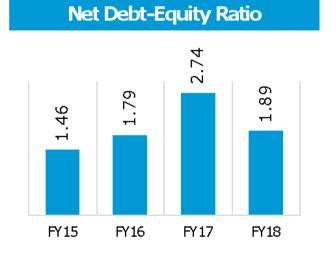






PAT (INRMn)





^{*}Includes exceptional itemincome

Disclaimer



Disclaimer:

No representation or warranty, express or implied, is made as to, and no reliance should be placed on, the fairness, accuracy, completeness or correctness of the information or opinions contained in this presentation. Such information and opinions are in all events not current after the date of this presentation. Certain statements made in this presentation may not be based on historical information or facts and may be "forward looking statements" based on the currently held beliefs and assumptions of the management of MBL Infrastructure Limited, which are expressed in good faith and in their opinion reasonable, including those relating to the Company's general business plans and strategy, its future financial condition and growth prospects and future developments in its industry and its competitive and regulatory environment.

Forward-looking statements involve known and unknown risks, uncertainties and other factors, which may cause the actual results, financial condition, performance or achievements of the Company or industry results to differ materially from the results, financial condition, performance or achievements expressed or implied by such forward-looking statements, including future changes or developments in the Company's business, its competitive environment and political, economic, legal and social conditions. Further, past performance is not necessarily indicative of future results. Given these risks, uncertainties and other factors, viewers of this presentation are cautioned not to place undue reliance on these forward-looking statements. The Company disclaims any obligation to update these forward-looking statements to reflect future events or developments.

This presentation is for general information purposes only, without regard to any specific objectives, financial situations or informational needs of any particular person. This presentation does not constitute an offer or invitation to purchase or subscribe for any securities in any jurisdiction, including the United States. No part of it should form the basis of or be relied upon in connection with any investment decision or any contract or commitment to purchase or subscribe for any securities. None of our securities may be offered or sold in the United States, without registration under the U.S. Securities Act of 1933, as amended, or pursuant to an exemption from registration there from.

This presentation is confidential and may not be copied or disseminated, in whole or in part, and in any manner.

For Further information, please contact:



Mr. S L Kothari
Group CFO & Executive Director (F & C)
Email ID: slkothari@mblinfra.com
Tel: +91-11-49593300

Registered & Corporate Office: 308, Baani Corporate One, 3rd Floor, Commercial Centre, Jasola, New Delhi- 110025



Mr. Anubhav Maheshwari Company Secretary cs@mblinfra.com/delhi@mblinfra.com Tel: +91-11-49593300

CIN: L27109DL1995PLC338407

Thank You

