



Table of contents

- Q4 & FY23 Result& Operational Highlights
- Company Overview
- Portfolio Update
 - Amusement Park, Bangalore
 - Resort, Bangalore
 - Amusement Park, Kochi
 - Amusement Park, Hyderabad
- Financials



Disclaimer



This presentation and the accompanying slides (the "Presentation"), which have been prepared by **Wonderla Holidays Ltd** (the "Company'), have been prepared solely for information purposes and do not constitute any offer, recommendation or invitation to purchase or subscribe for any securities, and shall not form the basis or be relied on in connection with any contract or binding commitment whatsoever. No offering of securities of the Company will be made except by means of a statutory offering document containing detailed information about the Company.

This Presentation has been prepared by the Company based on information and data which the Company considers reliable, but the Company makes no representation or warranty, express or implied, whatsoever, and no reliance shall be placed on, the truth, accuracy, completeness, fairness and reasonableness of the contents of this Presentation. This Presentation may not be all inclusive and may not contain all of the information that you may consider material. Any liability in respect of the contents of, or any omission from, this Presentation is expressly excluded.

Certain matters discussed in this Presentation may contain statements regarding the Company's market opportunity and business prospects that are individually and collectively forward-looking statements. Such forward-looking statements are not guarantees of future performance and are subject to known and unknown risks, uncertainties and assumptions that are difficult to predict. These risks and uncertainties include, but are not limited to, the performance of the Indian economy and of the economies of various international markets, the performance of the industry in India and world-wide, competition, the company's ability to successfully implement its strategy, the Company's future levels of growth and expansion, technological implementation, changes and advancements, changes in revenue, income or cashflows, the Company's market preferences and its exposure to market risks, as well as other risks. The Company's actual results, levels of activity, performance or achievements could differ materially and adversely from results expressed in or implied by this Presentation. The Company assumes no obligation to update any forward-looking information contained in this Presentation. Any forward-looking statements and projections made by third parties included in this Presentation are not adopted by the Company and the Company is not responsible for such third-party statements and projections.

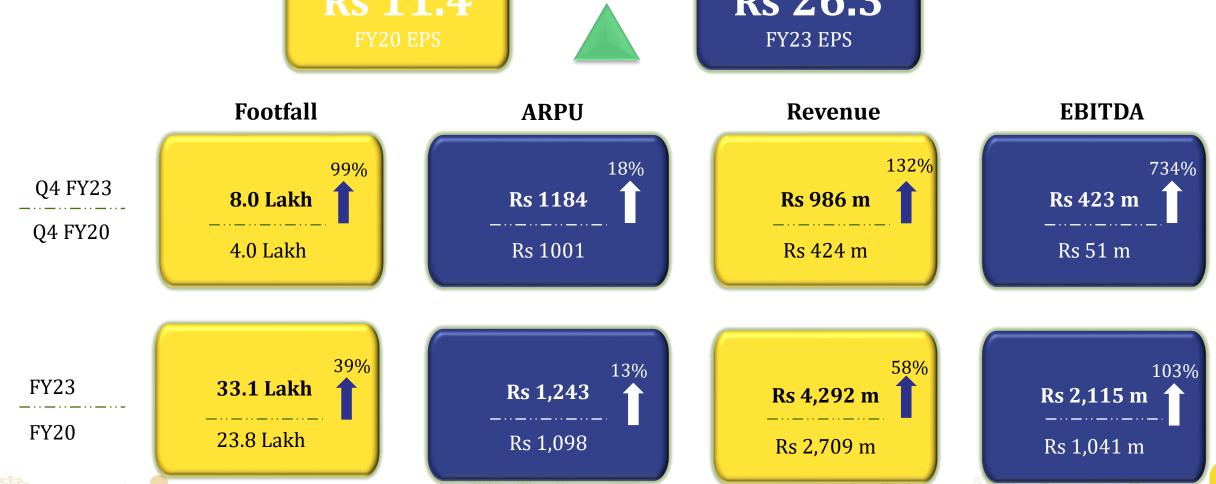
All Maps used in the presentation are not to scale. All data, information, and maps are provided "as is" without warranty or any representation of accuracy, timeliness or completeness

Q4 & FY23 Result Highlights*



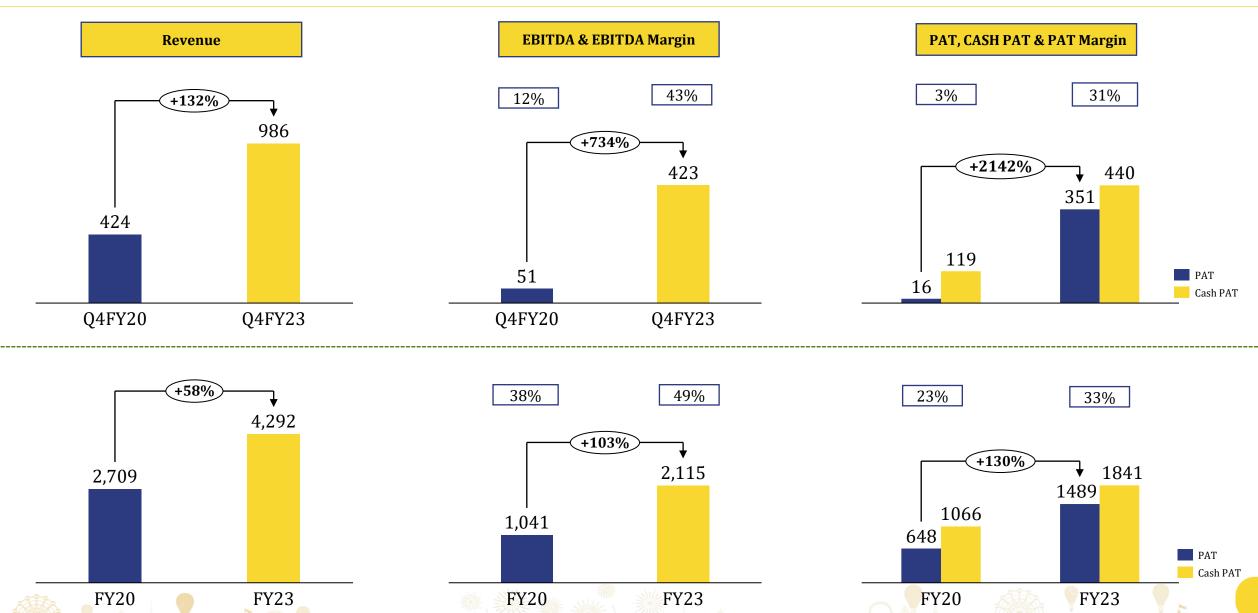
Our highest EPS ever, surpassing previous record by more than 2x





Q4 & FY23 Result Highlights






Operational Highlights



- A blockbuster year wherein we recorded our highest EPS ever, clocking 130% growth over earlier peak EPS of FY20.
- Smashed previous records across multiple parameters, registering **All Time high footfall, revenue EBITDA & PAT**.
- <u>5th consecutive quarter</u> of double-digit footfall growth: strong growth momentum led to an average 39% footfall growth across all park in FY23 (over the base of FY20). Encouraging response from school groups coupled with strong walk-in & group footfalls
- Surpassed the milestone of 33 Lakh footfalls in FY23. All our parks witnessed strong footfall growth compared to pre-covid base of Q4 & FY20, leading to record breaking numbers at all our parks:
 Q4 FY23: Bengaluru- 96%, Hyderabad 73%, Kochi 128%
 FY23: Bengaluru- 33%, Hyderabad 37%, Kochi 47%
- Q4 FY23 ARPU at Rs 1,184 with a stellar 18% growth and FY23 ARPU at Rs 1,243 grew by 13% (base of Q4 & FY20).
- Marquee musical concerts, festivities and occasions continue to draw crowds with people thronging to Wonderla as their favourite destination to mark events & make memories for a lifetime
- Sharp uptick in Resort Performance; Revenue up 58% over FY20 registering high occupancy of 69% in FY23
- Orissa Park construction commenced and progress in full swing
- Recommended Dividend of 25%, Rs. 2.50 per equity share of Rs. 10/- each

Marketing Initiatives



















Republic Day Celebrations

















Women's Day Celebration across Parks













Easter's Sunday Celebrations at Kochi & Hyderabad Parks













Attractive Food Offerings Introduced in Q4





Classic Shawarma



Mandi Biryani



Falafel with Tahini



Chip & Dip



Kabsa



Alfham Mandi



Tabouleh



Wonderla Special













Project Pipeline





Participation in Global Investor Summit organised by the Madhya Pradesh Government





Active discussions for New Amusement Park Development with Goa and Punjab Governments





Current Portfolio of Award-Winning Parks & Resorts









Wonderla **Bengaluru**







Portfolio Update - Bengaluru Park



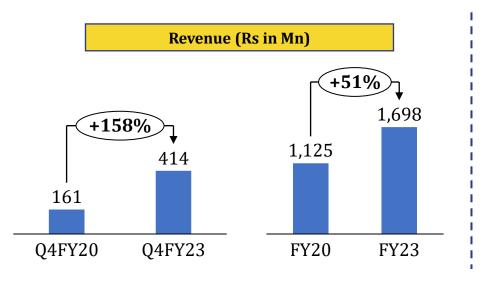


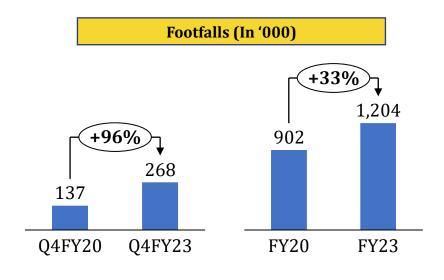


40 Land Rides



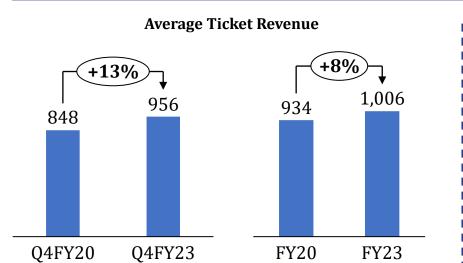
21 Wet Rides

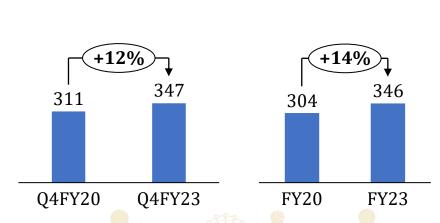


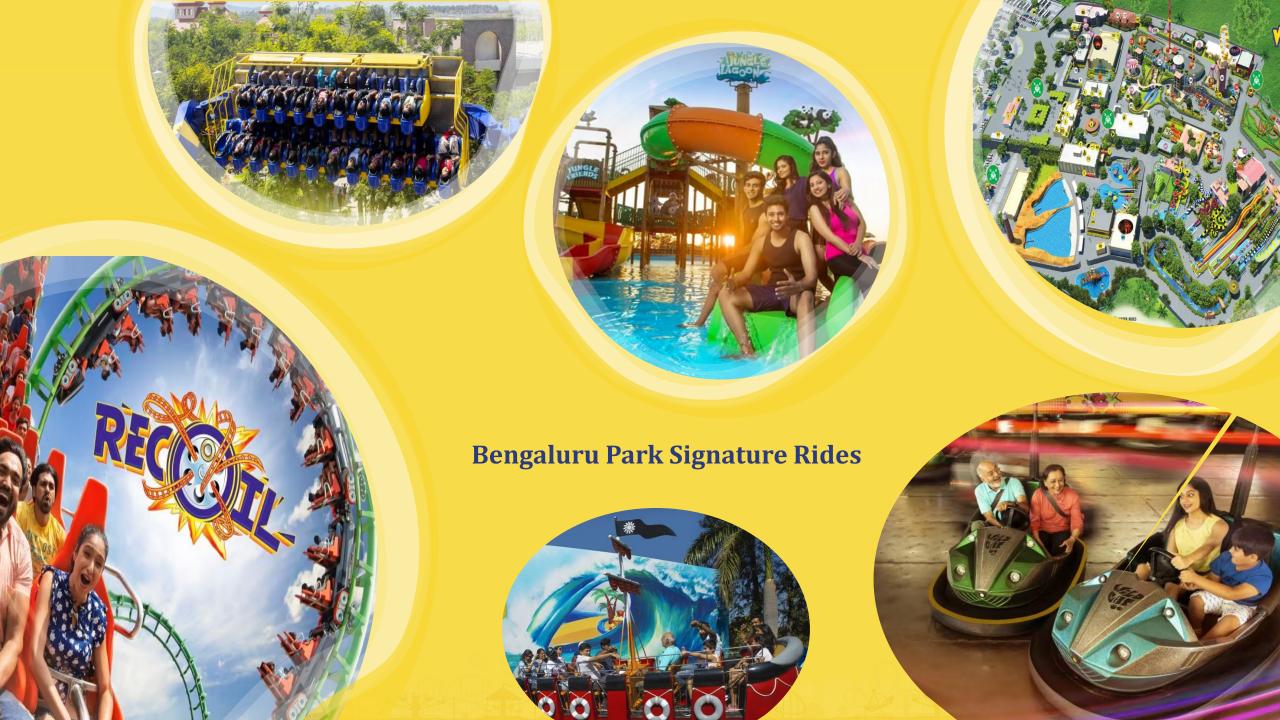


Average Non-Ticket Revenue

ARPU (in Rs)









Portfolio Update - Bengaluru Resort



- Three Star leisure resort attached to the amusement park; launched in March 2012
- The resort has 84 luxury rooms
- The resort also has 4 banquet halls / conference rooms, totalling 8,900 sq. ft. with a capacity to hold 800 guests and a well equipped board room
- Suitable for hosting wedding receptions, parties and other corporate events and meetings
- Other amenities include a multi-cuisine restaurant, rest-o-bar, solar heated swimming pool, recreation area, kids' activity centre and a well equipped gym

	Q4 FY20	Q4 FY23	YoY %
Total Revenues (Rs Mn) *	21.3	34.0	60%
Occupancy %	33%	49%	
Avg. Room Rental (Rs)	4,392	5,299	21%



	FY20	FY23	YoY %
Total Revenues (Rs Mn) *	110.7	174.5	58%
Occupancy %	45%	69%	
Avg. Room Rental (Rs)	4,738	5,017	6%

Portfolio Update - Kochi Park



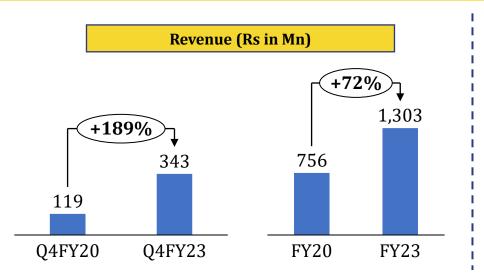


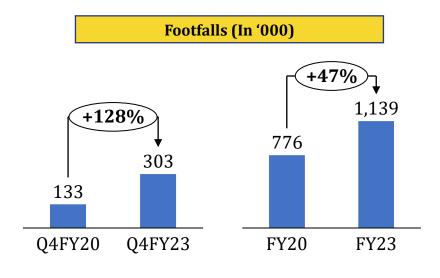


33 Land Rides

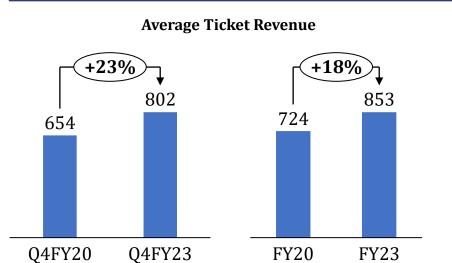


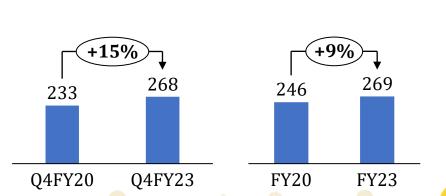
21 Wet Rides





ARPU (in Rs)





Average Non-Ticket Revenue



New Ride Launch







Inauguration of New Water Rides by actress Nikhila Vimal

Portfolio Update - Hyderabad Park



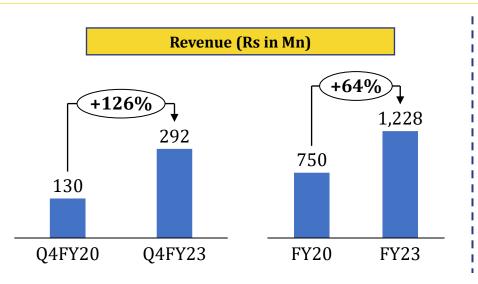


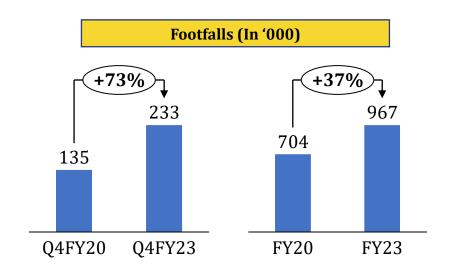


28 Land Rides

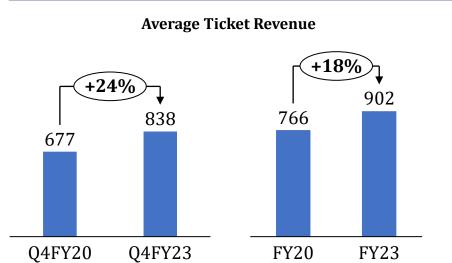


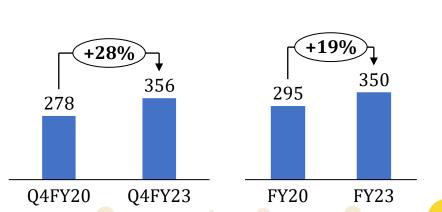
18 Wet Rides





ARPU (in Rs)





Average Non-Ticket Revenue







Hyderabad Park Signature Rides











Valentine's Day Celebrations



Consolidated P&L Statement




Particulars (In Rs Mn.)	Q4 FY23	Q4FY22	Q4 FY 20	FY23	FY22	FY 20
Revenue from Operations	986.0	576.9	424.2	4,292.2	1,275.5	2,708.7
Other Income	140.4	17.5	24.9	232.0	57.5	120.1
Total income	1,126.3	594.4	449.1	4,524.2	1,333.0	2,828.8
Cost of materials consumed	57.1	29.3	23.6	229.3	65.9	131.4
Purchase of stock-in-trade	48.9	34.9	22.2	218.4	73.9	158.6
Changes in inventories of stock-in-trade	1.0	-1.6	4.7	-6.0	-2.9	-3.6
Employee Expenses	127.4	86.5	94.5	511.6	325.2	404.1
Other Expenses	328.3	231.9	228.5	1,224.2	611.1	977.2
EBITDA	563.7	213.4	75.6	2,346.8	259.7	1,161.1
EBITDA Margin (%)	50.0%	35.9%	16.8%	51.9%	19.5%	41.0%
Depreciation	89.8	95.2	103.5	352.3	384.1	417.7
Finance Cost	1.6	0.7	1.4	3.4	3.1	6.8
PBT	472	118	-29	1,991.14	-127.54	736.69
Exceptional Item	-	-	33.5		-	189.2
Tax	121.7	32.5	-11.4	502.1	-32.7	278.0
PAT	350.5	85.1	15.6	1489.0	-94.8	647.8
PAT Margin (%)	31.1%	14.3%	3.5%	32.9%	-7.1%	22.9%
EPS	6.2	1.5	0.3	26.3	-1.7	11.5

Consolidated Balance Sheet



Balance sheet (In Rs mn)	As at 31st Mar 2023	As at 31st Mar 2022
EQUITY AND LIABILITIES		
Equity		
Equity share capital	565.6	565.5
Other equity	8,930.6	7,441.2
Sub Total	9,496.2	8,006.7
Liabilities		
Borrowings	3.1	-
Lease liabilities	47.7	10.0
Provisions	54.5	45.6
Deferred tax liabilities (net)	777.6	613.3
Sub Total	882.9	668.8
Current liabilities		
Borrowings	0.1	-
Lease liabilities	18.5	16.4
Trade payables	257.3	190.0
Other financial liabilities	22.7	5.3
Other current liabilities	57.9	52.1
Provisions	27.1	117.3
Sub Total	383.6	381.1
TOTAL EQUITY AND LIABILITIES	10,762.7	9,056.6

Balance sheet	As at 31st Mar 2023	As at 31st Mar 2022
ASSETS		
Non-current assets		
Property, plant and equipment	7,134.8	7,215.8
Capital work-in-progress	417.6	324.5
Intangible assets	7.3	4.0
Right to use Assets	123.4	22.1
Loans	1.2	1.9
Other financial assets	28.5	107.2
Other non-current assets	184.2	68.3
Sub Total	7,897.00	7,743.83
Current assets		
Inventories	94.4	75.6
Investments	1,202.7	650.7
Trade receivables	13.9	12.3
Cash and cash equivalents	255.2	51.3
Other balances with banks	1,102.0	350.8
Loans	7.3	7.8
Other financial assets	34.3	16.0
Other current assets	155.9	148.3
Sub Total	2,865.7	1,312.7
TOTAL ASSETS	10,762.7	9,056.6



Wonderla - India's most loved amusement park





- Most visited parks in India: Wonderla parks have been visited by over 35 million visitors since 2000, making us the most visited amusement park in India.
- Two decades of experience in running parks in 3 different cities-Kochi, Bengaluru, and Hyderabad.









VISION

Adding 'Wonder' to lives and bringing people closer.



MISSION

Build and operate resource efficient amusement spaces to deliver a fun, thrilling, and hygienic experience to our guests.

A Complete Family Entertainment Destination





Wonderla parks provide a rare avenue for families and friends to bond together in a wonderful outdoor environment. The parks deliver a safe, out-of-the-ordinary and highly memorable experience.

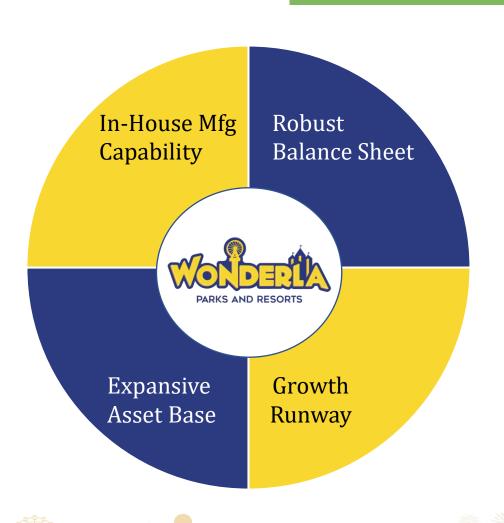




Value Proposition



A Strong, Scalabe & Enduring Business Model



Competency

- Skilled task force for designing new and modifying purchased rides
- Unmatched customer experience

Forte

- Higher barrier to entry
- Land bank of ~220 acres to leverage/ expand operations
- Over two decades of rich experience of park operations

Prudence

- Disciplined capital allocation over the decades
- Focus on generating substantial cash flows & maintaining debt free balance sheet

Breakthrough

- Chennai project awaiting regulatory(LBT) clearance
- Venturing into asset-light model with Odisha park
- Increasing demand for outdoor experiences by the populace

Thank you!

For Further Queries:



Mr. Satheesh Seshadri, CFO Email – investors@wonderla.com

orientcapital

Mr. Bhavya Shah +91 8082748577 bhavya.shah@linkintime.co.in

Mr. Rajesh Agrawal +91 9967491495 rajesh.agrawal@linkintime.co.in

