

June 20, 2019

Scrip Code: 539889	Scrip Symbol: PARAGMILK
Mumbai – 400 001	Bandra (E), Mumbai – 400 051
Dalal Street, Fort,	Plot No. C/1, G-Block, Bandra-Kurla Complex,
Phiroze Jeejeebhoy Towers,	Exchange Plaza,
BSE Limited	National Stock Exchange of India Limited
Compliance Department	Compliance Department

Dear Sir / Madam,

Subject: Intimation of Analyst/Institutional Investor Meetings as per the SEBI (Listing

Obligations and Disclosure Requirements) Regulations, 2015

We wish to inform you pursuant to Regulation 30(6) of the Securities and Exchange Board of India (Listing Obligations and Disclosure Requirements) Regulations, 2015 that the Company is participating in a **roadshow organized by Citi group from 21**st - **27**th June, 2019 in the US.

Please find attached the Investor Presentation to be used in the investor meetings.

The aforesaid information will be hosted on the Company's website at www.paragmilkfoods.com We request you to kindly take the same on record.

For PARAG MILK FOODS LIMITED

Rachana Sanganeria

Company Secretary and Compliance Officer

ACS No.: 10280

Encl: a/a











Safe Harbor



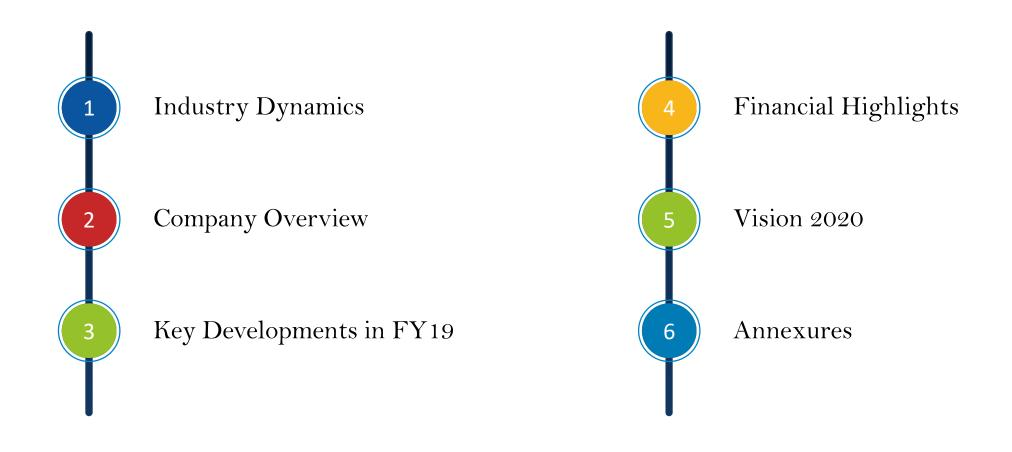
This presentation and the accompanying slides (the "Presentation"), which have been prepared by **Parag Milk Foods Limited** (the "Company"), have been prepared solely for information purposes and do not constitute any offer, recommendation or invitation to purchase or subscribe for any securities, and shall not form the basis or be relied on in connection with any contract or binding commitment what so ever. No offering of securities of the Company will be made except by means of a statutory offering document containing detailed information about the Company.


This Presentation has been prepared by the Company based on information and data which the Company considers reliable, but the Company makes no representation or warranty, express or implied, whatsoever, and no reliance shall be placed on, the truth, accuracy, completeness, fairness and reasonableness of the contents of this Presentation. This Presentation may not be all inclusive and may not contain all of the information that you may consider material. Any liability in respect of the contents of, or any omission from, this Presentation is expressly excluded

Certain matters discussed in this Presentation may contain statements regarding the Company's market opportunity and business prospects that are individually and collectively forward-looking statements. Such forward-looking statements are not guarantees of future performance and are subject to known and unknown risks, uncertainties and assumptions that are difficult to predict. These risks and uncertainties include, but are not limited to, the performance of the Indian economy and of the economies of various international markets, the performance of the industry in India and world-wide, competition, the company's ability to successfully implement its strategy, the Company's future levels of growth and expansion, technological implementation, changes and advancements, changes in revenue, income or cash flows, the Company's market preferences and its exposure to market risks, as well as other risks. The Company's actual results, levels of activity, performance or achievements could differ materially and adversely from results expressed in or implied by this Presentation. The Company assumes no obligation to update any forward-looking information contained in this Presentation. Any forward-looking statements and projections made by third parties included in this Presentation are not adopted by the Company and the Company is not responsible for such third party statements and projections.

Contents



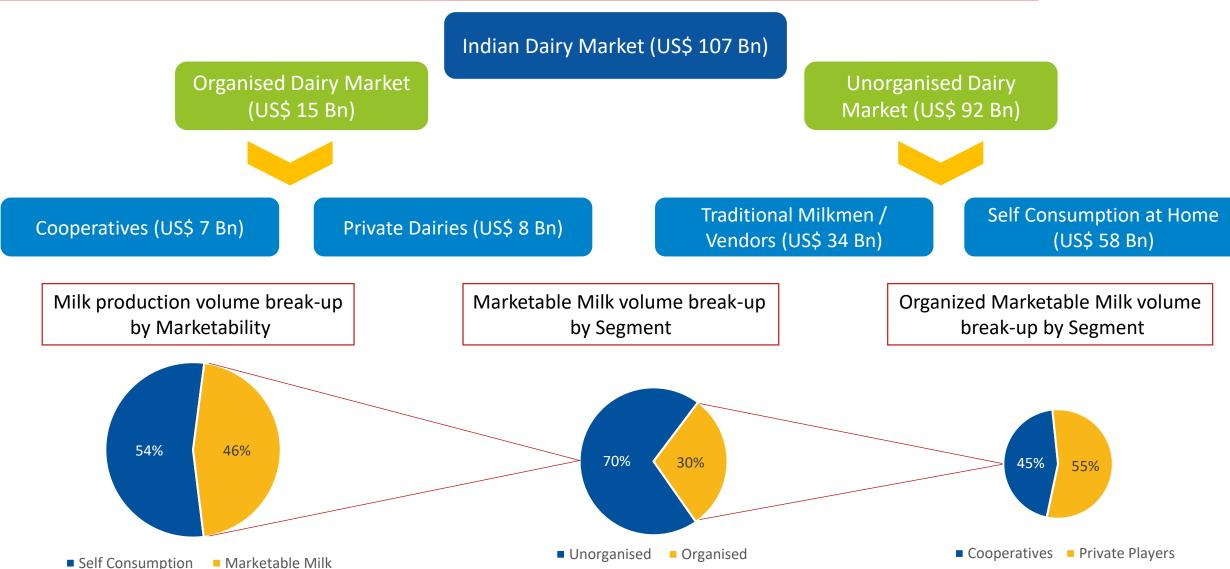




Industry Dynamics

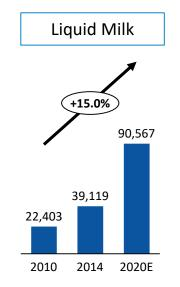
Indian Dairy Market

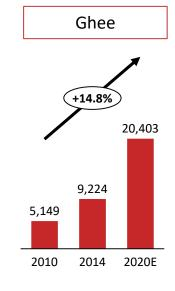


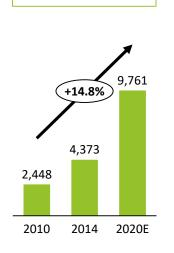


Tremendous Growth Potential across Product Segments

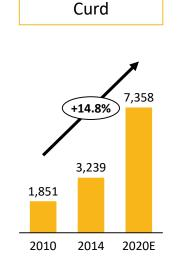






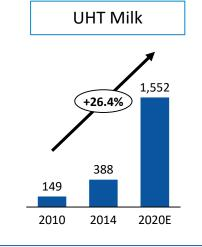


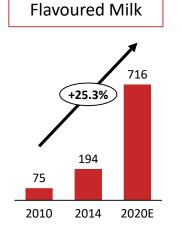
Paneer

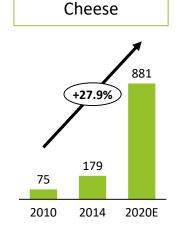


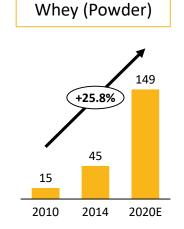























Company Overview



Parag at a Glance



Strong Relationships

Established Strong Relationships with over 2 lakh farmers and over 3.5 lakh retail touch points

State-of-the-art Facilities

Aggregate milk processing capacity of 2.9 mn litres per day with the largest Cheese production capacity in India of 60 MT / day and a Paneer Capacity of 20MT / day

Strong Distribution

Pan-India
Distribution Network
of 19 Depots, over
140 Super Stockists
and 3,000+
Distributors

170+ SKU's

Diversified product portfolio with 170+ SKU's that cater to a wide range of customers

7 Brands

Gowardhan

Go Pride Of Cows Topp Up Milkrich Avvatar Slurp

Ranked #1

Parag Milk Foods was ranked #1 in Fortune India's 'Next 500' from #67 last year



Evolution of the Company





1992

Parag Milk Foods Ltd founded in 1992 with one purpose: To deliver Fresh Milk and Diary Products



1998

Commissioned Manchar plant and began manufacturing Traditional products like Butter and Ghee under the brand,

'Gowardhan'



2005

Birth of **Bhagyalaxmi Dairy Farm** - India's most modern dairy farm with the finest International Equipments



2008

Commissioned "Go Cheese World" - India's largest cheese manufacturing plant with a capacity of 40 MT per day



2010

Palamaner plant was established with a world-class UHT facility



2011

Birth of 'Pride of Cows', a First-of-its-kind premium farm-to home milk brand



2014

Realising the needs of our institutional clients, we launched **B2B Whey Protein**



Ideas for a new day

2015

Relaunched the brand
Parag with a new identity




2016

Got listed on the bourses, thus becoming a **Publicly** branded and owned entity



2017

Launched a 100% Whey protein under the brand Avvatar



2018

Extended the Health & Nutrition Product Portfolio by adding Go Protein Power & Avvatar Advance Mass Gainer

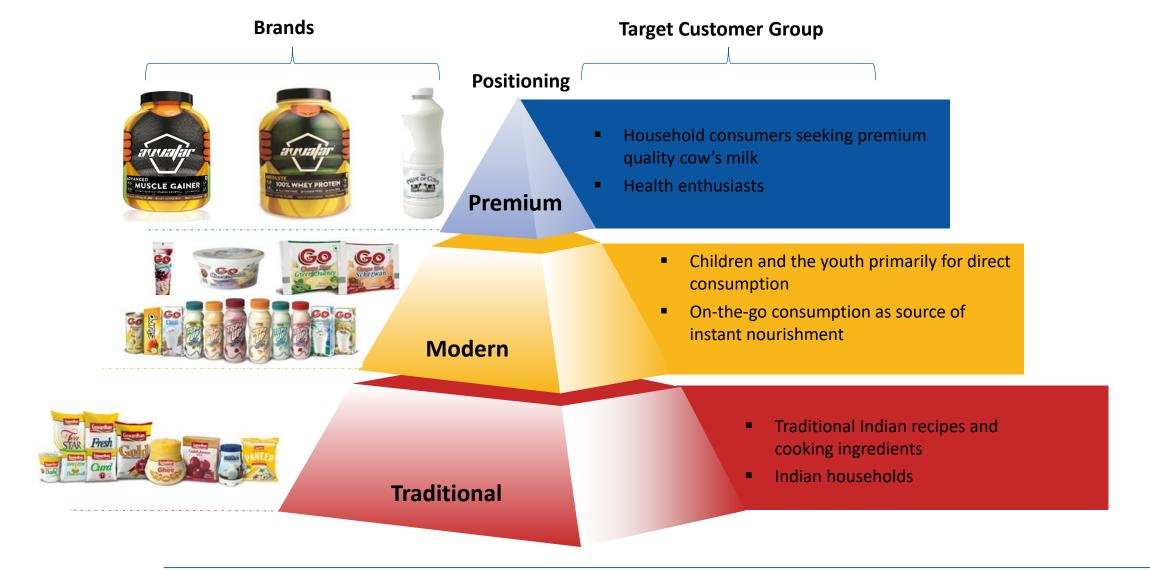


2018

Established our third manufacturing facility in North India in Sonipat, Haryana on acquiring Danone's manufacturing facility

Our Diverse Product Portfolio catering to all segments of customers





Our Brand Power



2nd Largest Player in Cheese in the India with 35% Market Share

Pioneers of Fresh Paneer with a 75 Day Shelf Life

Leaders & Pioneers of **Cow Ghee** category under Brand '**Gowardhan' Ghee**

Own one of the Largest Cow Farms in India

in India B2C Whey protein powder under
Brand 'Avvatar'

Leading private player in UHT Category under the Brand 'GO'

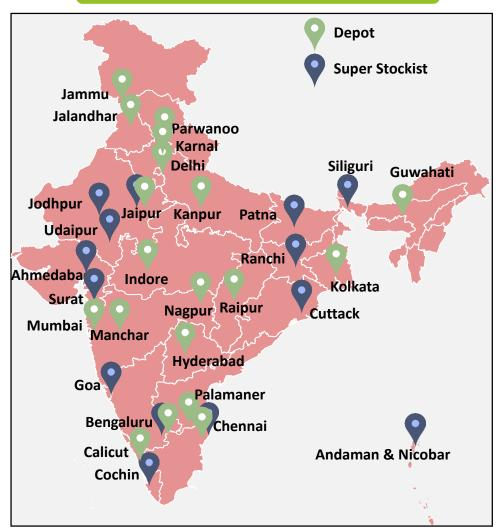
Introduced the concept of Farm-to-Home milk under the brand 'Pride of Cows'

Converted waste into value-added products like organic fertilizers from cow manure and urine under brand 'Bhagyalaxmi Dairy Farms'

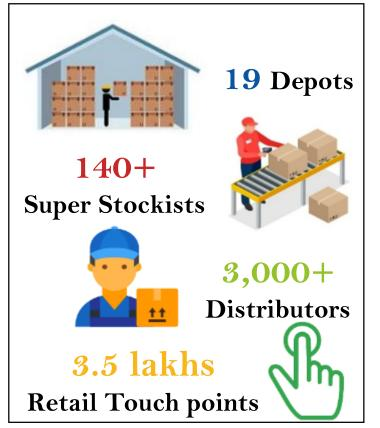
Last mile availability from 'Farm to Fork'



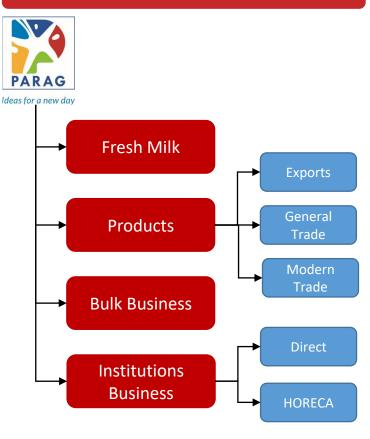
Pan-India Reach



Distribution Network



Route-to-market Strategy



- Dedicated Sales and Marketing team comprising of over 800 personnel
- Sales force Automation –Better visibility of Supply Chain Management

Partner with Leading Institutions and Quick Service Restaurants





Interact with Customers at the **Inception Phase** of the Product and even help them to **curate a menu**



Customization of the



Maintaining the **Exclusivity of the Product**



Strong/ Long term **Relations** with Customers

Supplies To:











Leading Pizza Chains



Hotels, Restaurants and Food Chains

A Pan-India Manufacturing Footprint





Key Categories	Capacity	
Milk Processing	2.9 mn litres per day	
Cheese	60MT per day	
Paneer	20MT per day	
Ghee	110 MT per day	
Whey Processing	6 lakh litres per day	

Key Features : Parag's Manufacturing Footprint

- One of the Largest Cheese Plants in India
- India's 1st state-of-the-art fully integrated Whey Protein Plant
- Fully automated Paneer Plant
- World-class UHT facility
- India's most Modern Dairy Farm
 - ☐ Houses Over **2,500 Holstein Friesian Cows**
 - ☐ With an Average yield of 20-25 litres per cow vs India's Average of 4-5 litres per cow
- Newly Acquired Sonipat Facility & Infrastructure
 - ☐ Currently has a Milk & Curd Processing Unit
 - ☐ Future Plans to install processing units for pouch milk, flavoured milk, pouch butter milk, cup curd, misthi doi as well as expand the existing yoghurt facility

State-of-the-art Technology



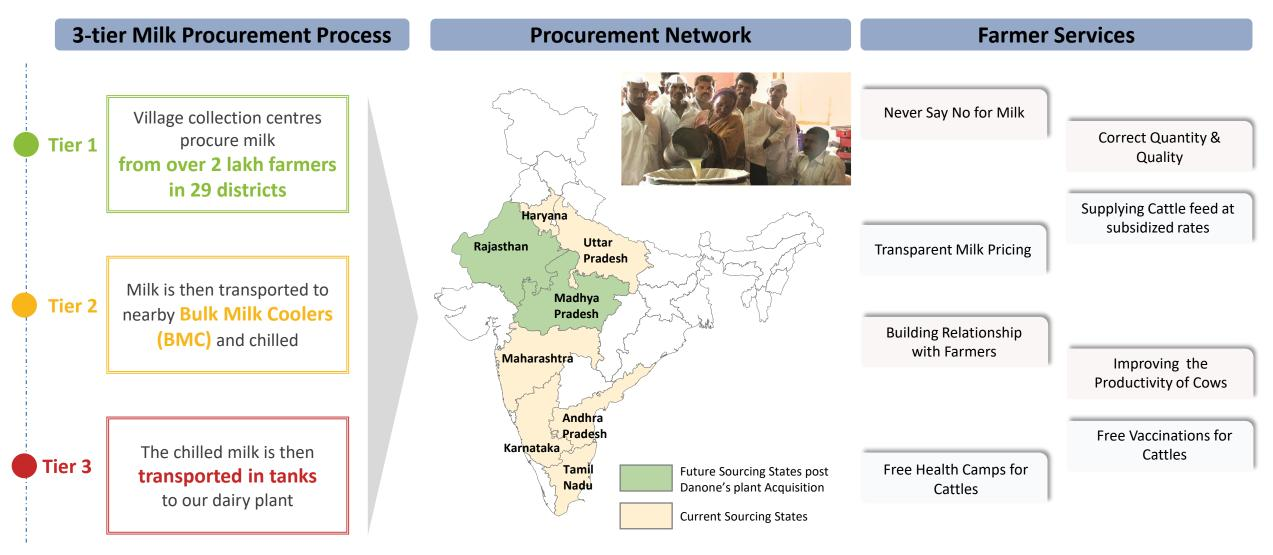






Farmer Relationship is an Integral part of our Business





Board of Directors



Mr. Devendra Shah Chairman

Mr. B. M. Vyas Director

Mr. Narendra Ambwani Independent Director

Mrs. Radhika Pereira Independent Director



Mr. Pritam Shah Managing Director

Mr. Sunil Goyal Independent Director

Mr. Nitin Dhavalikar Independent Director

Mr. Ramesh Chandak
Director

The Board consists of well qualified personnel with a strong understanding on the Procurement & Production Processes with a wide gamut of Industry experience in the Dairy and Consumer Space backed by innovative abilities to make the company a successful Dairy FMCG company.

Our Management Team & Talent Pool



Ms. Akshali Shah

VP – Strategy (Sales & Marketing)

An MBA in Family Managed Business from S.P. Jain Institute of Management & Research, she is actively involved in branding, marketing & advertising strategy, category intelligence & competitive analysis. She has also played a key role in the revamping the corporate identity of company.

Mr. H.S. Oberoi

President - Cheese Manufacturing

A Mozzarella Cheese manufacturing expert, he has a B. Tech degree and over 52 years of extensive experience in the dairy industry.

Mr. Vimal Agarwal

Chief Financial Officer

He is a Chartered Accountant and an MBA by qualification. He has a rich and diversified experience of 18 years in leading FMCGs in India. He has accelerated in Financial Planning, Reporting, Capex & Opex Budgeting, Commercial and Supply Chain Management, Working Capital Management & Cost efficiency strategies. He has demonstrated his leadership skills by driving profitable growth while enhancing Governance Standards in consumer product companies.

Mr. Amarendra Sathe

Chief Commercial Officer (CCO)

He has 24+ years of experience in new product launches, brand management, sales promotion & distribution management. He is PGDMM (Marketing) from INDSEARCH Institute of Management and B.Sc from A.G.College.

Prior to joining us, he was associated with Kimberly-Clark Lever Pvt. Ltd as Director Sales India & SAARC and served as Director Sales with Inbisco India Pvt. Ltd and Uni-charm India Pvt. Ltd. He also had various roles with PepsiCo India Holdings Pvt. Ltd

Mr. Shirish Upadhyay

He has 20+ years of experience in dairy and has spent 12 years with GCMMFL (Amul). He has been associated with our company since 2010 during which he was responsible for strategic planning & operations. For a brief time, he advised the management on Company strategy and operations, and is joining the Company full-time from July 2019. He has a Bachelor's degree in Science from Sardar Patel University and a Master's degree in Business Administration from Bhavnagar University.

Mrs. Rachana Sanganeria

Company Secretary & Compliance Officer

Qualified Company Secretary and an Associate Member of the Institute of Company Secretaries of India. She also holds a Bachelor's degree in Commerce and LL.B. degree from the University of Mumbai. She has over 18 years of experience as a Company Secretary.

Our Strategy for Value Creation



Increase Operational Efficiencies

Leverage in-house technological, R&D capabilities to:

- Maintain strict operational controls
- Enhance customer services levels
- Develop customised systems & processes

Strengthen Our Brands

- Enhance brand recall through strategic branding initiatives
- Increase Ad spend on diverse channels including television, newsprint, digital media

Increase Milk Procurement

- Strengthening existing farmer relations
- Offer quality & quantity based incentives
- Set up new collection centres & reach new districts
- To add 75 new bulk coolers, 100 automated collection systems



Focus on Health & Nutrition

Introduce healthy & nutritious product variants like

- Whey protein powder for mass consumption and in different formats
- Colostrum products as daily supplements
- High protein, low fat cheese products

Increase Value-added Product Portfolio

- Offer wider range of farm-to home products under 'Pride of Cows'
- Focus on health & nutritional aspect in developing premium products
- Sell whey protein directly to consumers in the form of a branded product

Enhance Product Reach

- Strengthen distributor & stockists base to achieve higher retail penetration
- Introduce low unit price products in Tier III cities
- Identify specific states and regions in India to increase sales volumes



Key Developments in FY19

Our Focus on Increasing the Value-Added Product Portfolio



Several Value-added Products launched during FY19







Protein

Avvatar Whey Protein - Variants Launched

GO Protein Power - Mass Protein Variant





Gowardhan Swarna Ghee



Go ColoPower - Colostrum **Immunity Booster**



Gowardhan Mishti Doi -**Flavoured Yogurt**

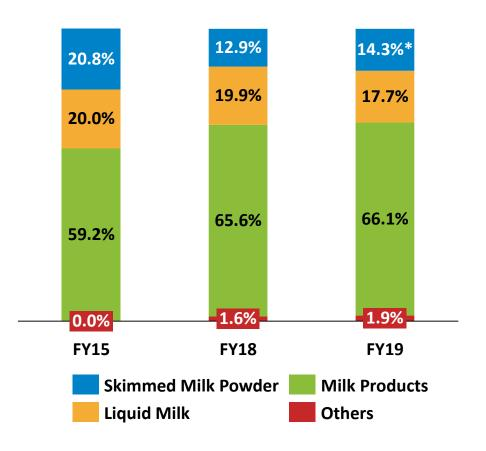


Gowardhan Kesar Dahi -**Flavoured Yogurt**



GO Chocolate Cheese Slices

Leading to Increased Contribution of Valueadded Products



North & East – Key Growth Driver



Distribution & Infrastructure

- > 200 new distributors added
- > 25K new outlets added
- 100% Cold Infrastructure ready in all key towns

Technology

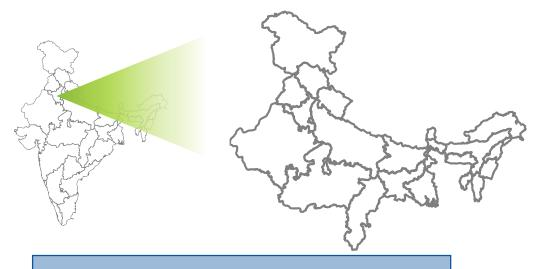
- Scale up in leveraging
 Technology Bizom and
 Distribution Management
 System (DMS)
- Optimized Network and availability

Sonipat Plant

- Commercial Production has commenced and fresh category products are supplied from this plant
- Further scale up of plant will happen in the next few quarters



Manufacturing Facility Sonipat, Haryana



Our Vision is to Expand our Reach and Penetration of our Products in Northern and Eastern India

Manpower

- Key leadership position created for this region
- Added Sales Force at ground level

Driving Execution Excellence through Best-in-Class Theory of Constraints Framework

☐ And TOC production

solution in plants

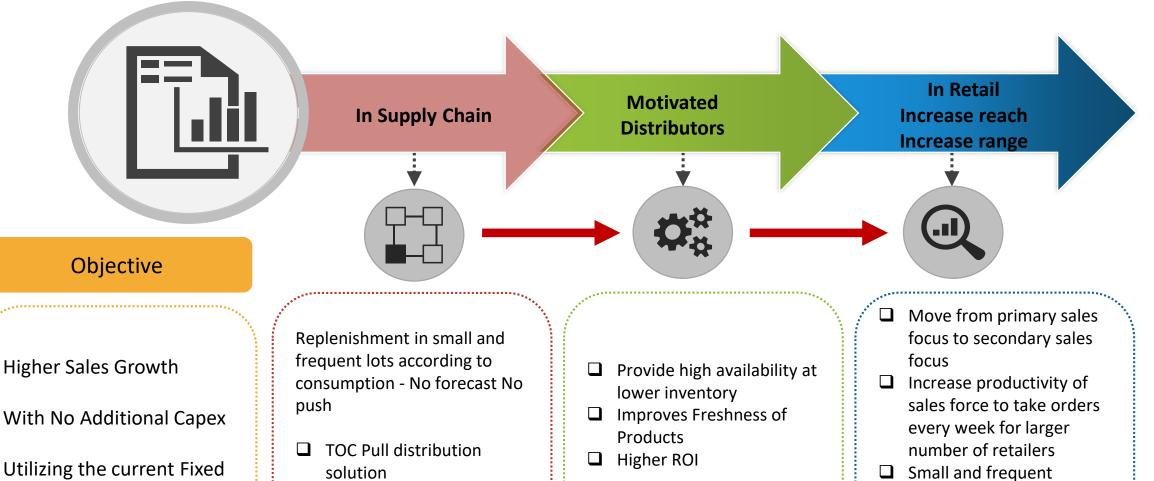
expenses



dispatches from

unavailability

distributor to avoid



TOC - Theory of Constraints

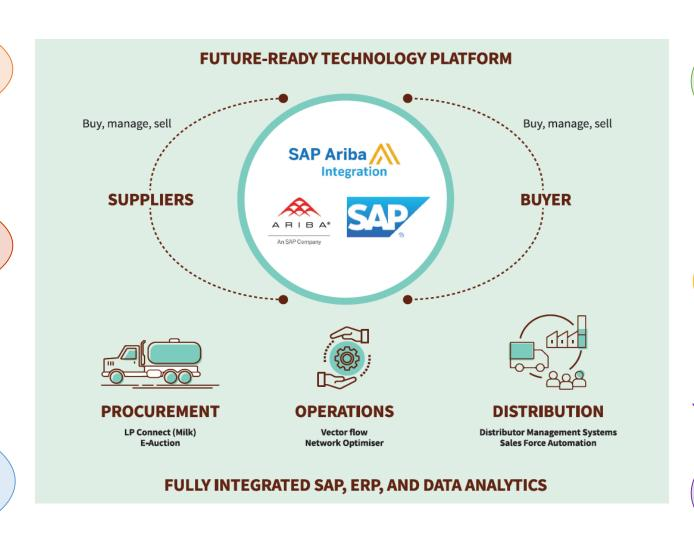
Integration of Technology across all verticals



Business intelligence and **Analytics** captured through SAP

Theory of Constraints (Vector) **Dashboard** for live monitoring of order taking and past trends of retailers

Our systems provide **realtime analysis** of the quality and quantity of milk procured



Seamless integration of our manufacturing facilities, cold chain and our distribution network of super-stockists & retailers

Sales Force Automation helps to **increase productivity** and enhance the time spent on **driving sales**

Distribution Management
System helps with inventory
management and provides
us with secondary sales data
in real-time

Marketing Campaigns & Consumer Engagement Initiatives



Gowardhan Milk



Gowardhan Pure Milk Radio Campaign Conducted in Delhi on Red FM, Radio City, Big FM, Radio Mirchi and Fever 104

Pride of Cows





Pride of Cows Digital Ad Campaign during various festivals

North East Region





Outdoor Campaigns for Gowardhan Ghee & Go UHT Milk conducted in North East Region

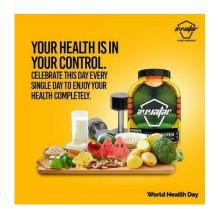
Gowardhan Ghee & Paneer



Cow's milk protein roz kha lol

Gowardhan Ghee and Paneer TV Ad Campaign conducted on various popular news and regional channels

Avvatar



Avvatar being promoted on Digital & Social Media Platforms

Topp Up





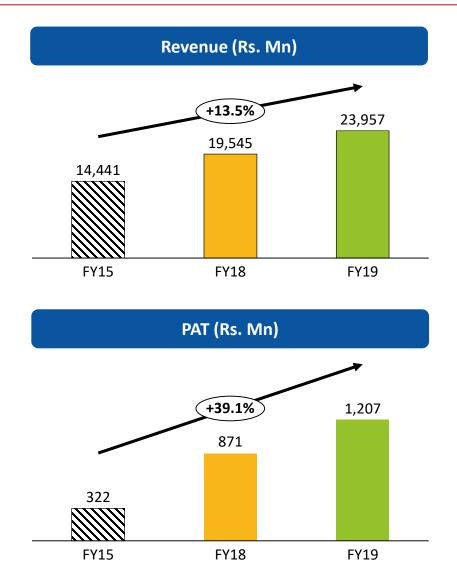
Topp Up digital campaign

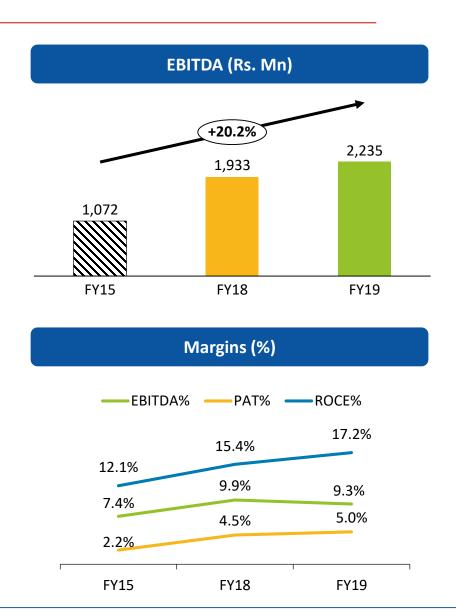


Financial Highlights

Key Financial Highlights

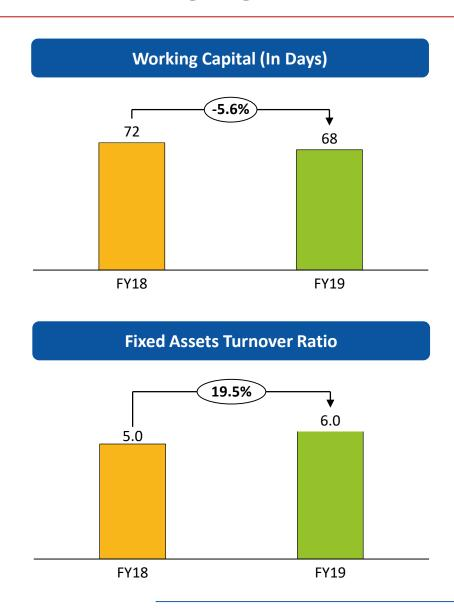


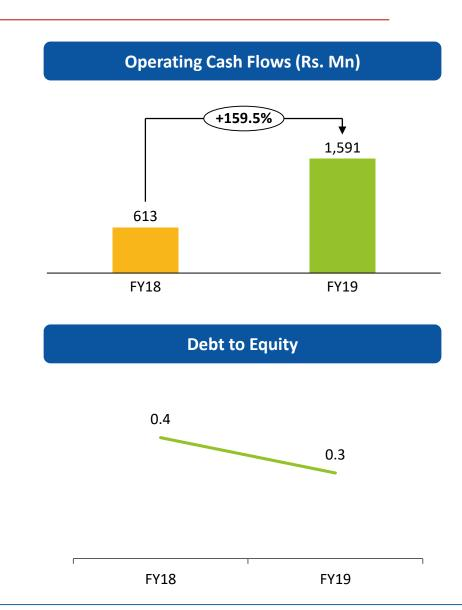




Key Financial Highlights







Consolidated Profit & Loss Statement



Particulars	FY19	FY18
Revenue from Operations	23,956.6	19,545.1
Raw Material Costs	16,573.6	13,678.9
GROSS PROFIT	7,383.0	5,866.2
Gross Margins	30.8%	30.0%
Employee Expenses	949.9	735.2
Other Expenses	4,198.1	3,198.1
EBITDA	2,235.0	1,932.9
EBITDA Margin %	9.3%	9.9%
Other Income	102.6	120.0
Depreciation	501.9	506.0
EBIT	1,835.7	1,546.9
Finance Cost	357.9	357.3
Exceptional Items	-	-
РВТ	1,477.9	1,189.6
Tax Expense	270.7	319.0
PAT	1,207.2	870.56
PAT Margin %	5.0%	4.5%
Other Comprehensive Income	1.0	-3.1
Total Comprehensive Income	1,208.2	867.5

Amounts in Rs. Million

Consolidated Balance Sheet



Particulars	Mar-19	Mar-18
ASSETS		
Non-current assets		
Property, plant and equipment	4,023.4	3,922.7
Capital work-in-progress	290.3	204.0
Other intangible assets	34.5	47.5
Biological assets other than bearer plants	337.6	290.9
Financial assets		
Investments	5.3	5.1
Loans	3.5	3.5
Other financial assets	130.0	95.6
Deferred tax assets (net)	166.7	75.2
Other non-current assets	219.2	119.7
Sub-total - Non-Current Assets	5,210.4	4,764.0
Current assets		
Inventories	4,628.8	4,379.3
Financial assets		
Trade receivables	2,786.5	2,517.2
Cash and cash equivalents	73.5	310.0
Other Bank balances	46.9	186.0
Other current assets	1,674.3	1,658.7
Sub-total - Current Assets	9,209.9	9,051.3
TOTAL - ASSETS	14,420.4	13,815.3

Particulars	Mar-19	Mar-18
EQUITY AND LIABILITIES		
Equity		
Equity Share capital	839.4	838.9
Other equity	7,432.0	6,282.8
Sub-total - Shareholders' funds	8,271.4	7,121.6
LIABILITIES		
Non-current liabilities		
Financial liabilities		
Borrowings	646.2	635.2
Provisions	40.8	35.5
Other non-current liabilities	0.0	58.2
Sub-total - Non-current liabilities	799.8	728.8
Current liabilities		
Financial liabilities		
Borrowings	1,497.5	2,001.5
Trade payables	2,971.0	3,032.6
Other financial liabilities	725.7	742.5
Other current liabilities	75.7	113.0
Provisions	13.9	13.8
Current tax liabilities (net)	178.4	61.5
Sub-total - Current liabilities	5,462.0	5,964.8
TOTAL - EQUITY AND LIABILITIES	14,420.4	13,815.3

Amounts in Rs. Million



Vision 2020

Vision 2020



FY 2018

Rs. 1,955 Crs

FY 2020

Rs. 2,700 – 3,000 Crs

EBITDA Margin*

Revenue

10.5%

11- 12%



ROCE

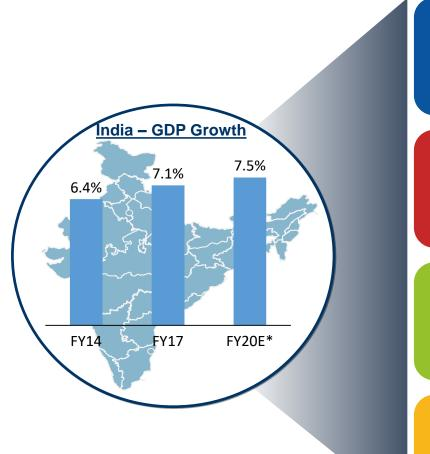
15.8%

18-20%

Annexures

India's Favourable Dynamics offer Huge Opportunities





Rising Middle Class
Population & Income
Levels

- Middle class households to grow from 255 million in 2015 to 586 million in 2025 at a CAGR of 8.7%
- Rising income & disposable income to drive consumption of milk & dairy products

Urbanisation

- Urban population expected to increase from 31.2% in 2011 to 34.5% in 2021
- Preference for clean, hygienic & ready-to-eat milk & dairy products to boost organised dairy industry

Changing Dietary
Patterns with focus on
Milk

- Milk being important source of vital nutrients especially for vegetarians, consumers are shifting away from cereals to milk & dairy products
- 31% Indian population is vegetarian, ensuring continuous demand for milk & dairy products

Shift to Packaged Food to drive Organised Market

- Increasing quality & safety concerns increasing demand for packaged food, in particular pasteurised packaged milk
- Organised market share to also increase to 26%, in value terms, by 2020

Source: IMARC Report

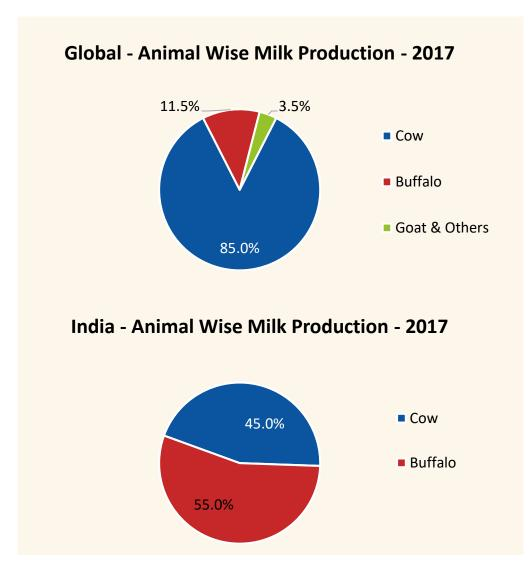
^{*} As per World Bank report on Global Economic Prospects – January 2018

India Contributes > 20% of Global Milk Production



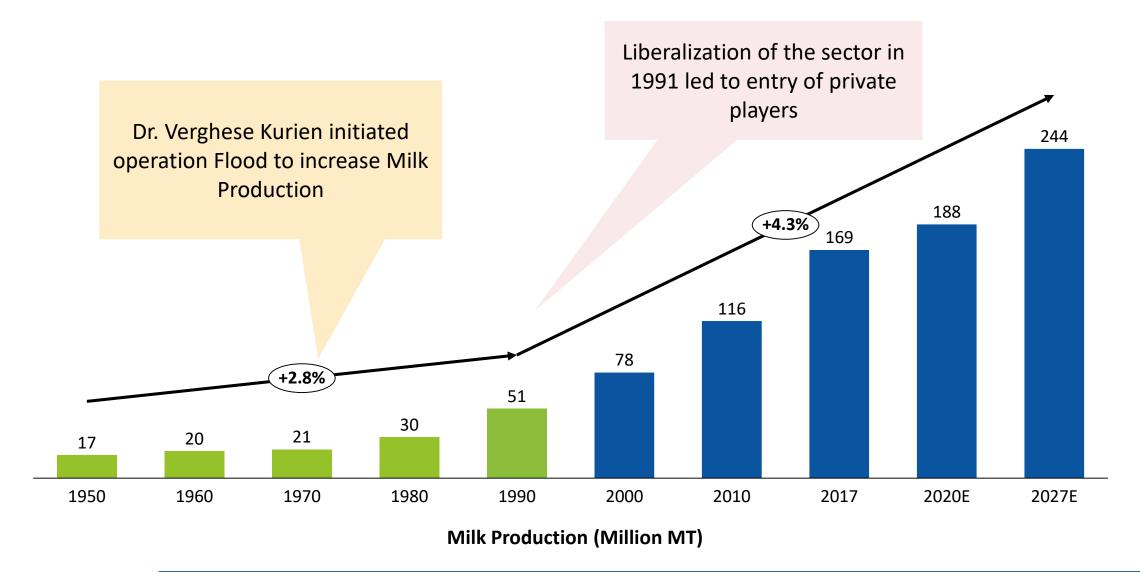
Top Milk Producing Countries (Million MT)

Countries	2017	2018E	2019E	2020E	2027E	CAGR
India	169	174	181	188	244	3.7%
EU – 28	164	167	167	169	177	0.8%
USA	98	98	99	100	105	0.7%
Pakistan	54	56	58	59	70	2.8%
China	40	43	44	45	50	2.3%
Russia	31	31	31	31	31	0.0%
Brazil	29	30	30	31	36	2.1%
New Zealand	21	22	22	23	25	1.5%
World	823	844	859	875	994	1.9%



Milk Production in India

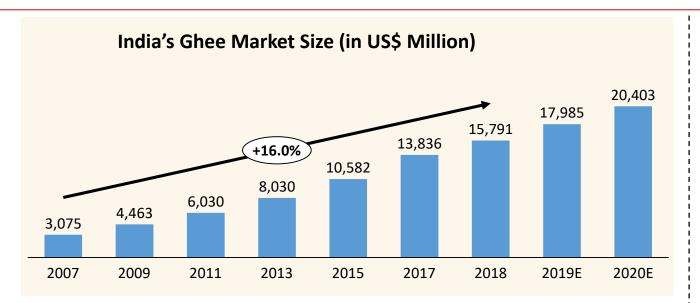


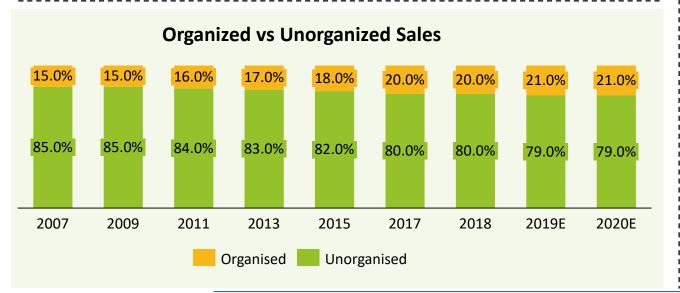


Source: Ministry of Animal Husbandry, Dairy and Fisheries

Ghee Market (Butter Oil/Cooking Oil/Clarified Butter)







Key Highlights

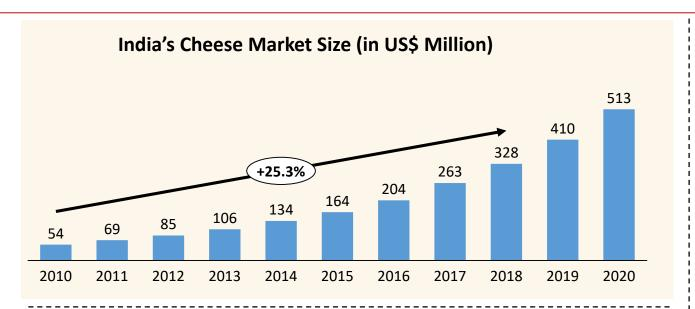
- Ghee is traditionally used as cooking oil in Indian households
- It is the 2nd largest category in the Indian dairy industry after Liquid Milk
- The organized market is currently 20% of total, and is growing rapidly at a CAGR of 17%
- Parag is present in the "Cow Ghee" category and are not only pioneers of the category but also the most sought after brand in the segment
- The Cow Ghee segment is growing faster than the overall Ghee market and has higher margins

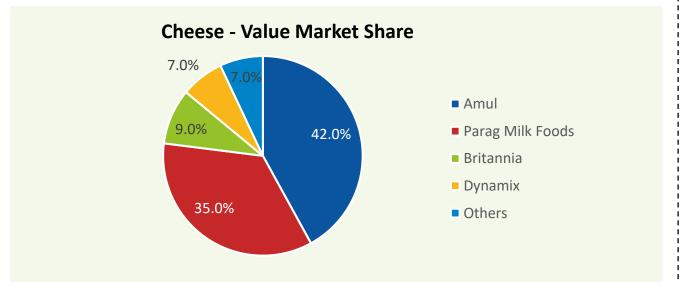
Source: IMARC Report 1US\$ = INR 67

36

Cheese Market





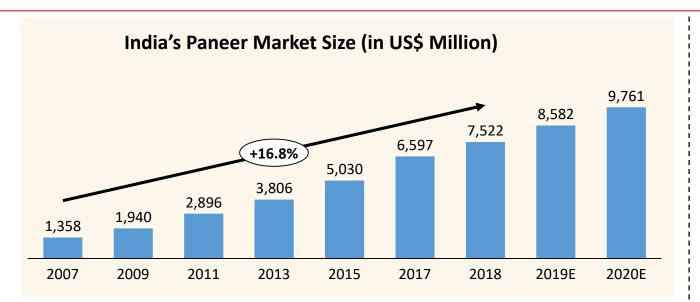


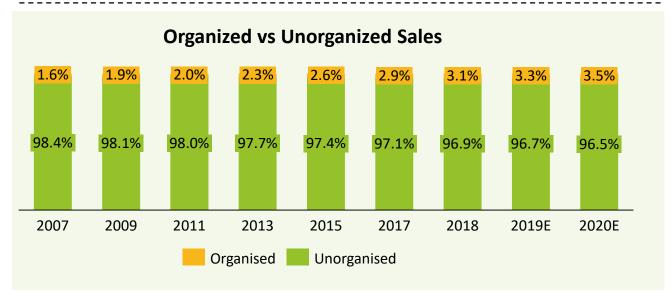
Key Highlights

- Cheese is one of the fastest growing segments among dairy products in India
- Rise in food service outlets and changing food habits are major drivers
- Earlier, the cheese market in India was dominated by block cheese, slices and cubes
- Through innovation Parag has achieved a leadership position with a 1/3rd market share
- Parag dominates the Institutional & HoReCa segment
- Maharashtra is the biggest market for cheese consumption, followed by Gujarat, Delhi, Tamil Nadu and Uttar Pradesh

Paneer (Cottage cheese)





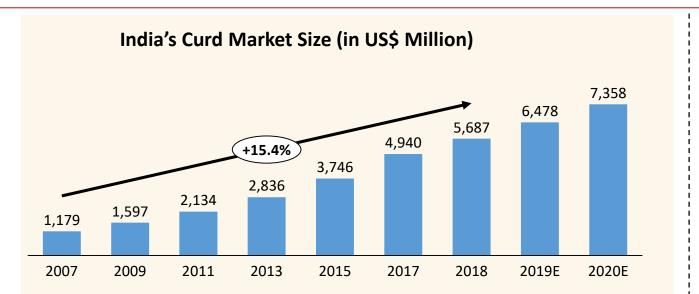


Key Highlights

- Paneer is to India what cheese is to the Western world and is an integral part of many Indian recipes
- Paneer is the third largest segment in the milk products category
- Paneer is consumed like vegetables in Indian households and therefore purchased fresh on a daily basis
- With innovation in manufacturing & packaging,
 Parag has created a long-shelf life Fresh Paneer
 made from 100% cow milk
- Due to hygiene and consistency in taste, the trend towards branded packaged paneer is gaining momentum

Curd (Dahi)







Key Highlights

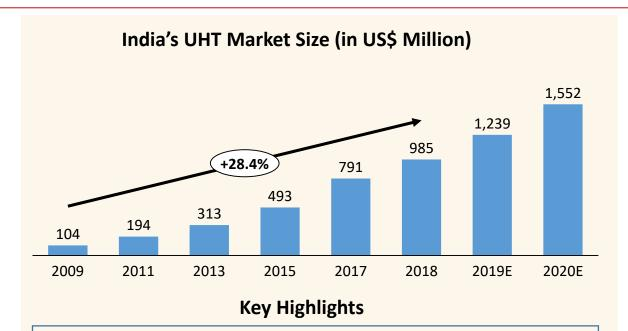
- Curd industry has transformed from being a product that was traditionally made at home to a branded & packaged product
- The organized curd market is growing rapidly at a CAGR of 20%+ with even higher growth in metros
- With a distinctive home-made recipe and made of pure Cow milk, our curd is well-positioned to dominate this category in major markets
- Parag has significant presence in major metros like Mumbai, Pune, Nagpur, Hyderabad, Bangalore & Chennai and is now expanding into Delhi NCR and nearby markets of North & East

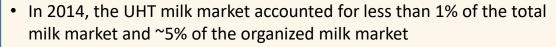
Source: IMARC Report

1US\$ = INR 67

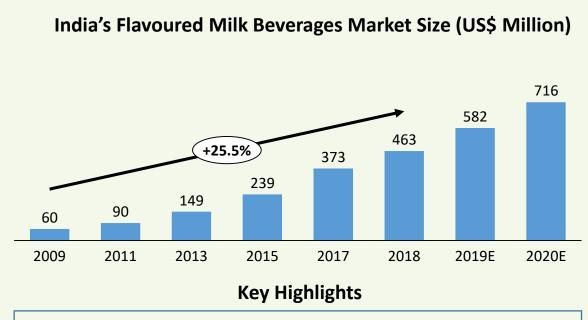
UHT & Beverages







- However, with benefits like safety, convenience and longer shelf life, usage of UHT milk is increasing at a fast pace in major metros
- Milk deficit areas are switching from milk powders to UHT milk
- Parag has established itself as a the largest private player in this segment



- Flavoured milk represents one of the fastest growing segments in the Indian dairy market due to:
 - Indian consumers slowly substituting carbonated soft drinks with healthier options
 - Advent of single serve, re-sealable bottles and tetra packs which has made milk convenient for use and easier to distribute

Whey Protein



Category

Market Size

Historical Growth Rates

Target Consumer Group

Market Players

Sports Nutrition Segment

US\$ 225-300 Million

25-30%

Athletes, Sports Enthusiasts, Gymgoers

Almost 100% Imported Products Health & Nutrition Segment

US\$ 225-300 Million

25-30%

Mass consumers like children, women, aged people

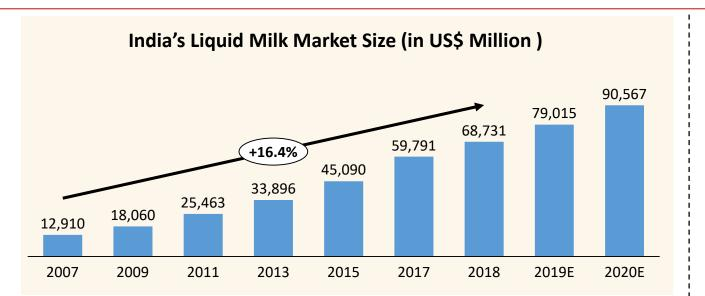
Few Large MNCs are present

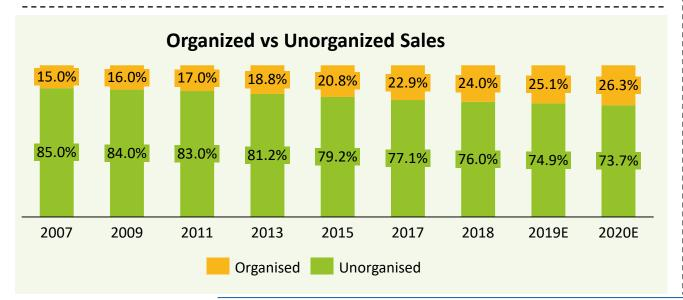
Key Highlights

- Whey Protein market is estimated at 35,000 MT, translating into business potential of US\$ 450 Million, growing upwards of 25%
- Parag has the most integrated & largest whey processing facility in the country and intends to dominate this market
- We have introduced 'Avvatar' whey protein in the sports nutrition category and are in process of launching various products under the Health & Nutrition segment as well
- Parag intends to not only have the Health & Nutrition business as 7% of its portfolio in the medium term, but more importantly, intends to drive its profitability and growth for both Cheese & Whey businesses

Liquid Milk Market





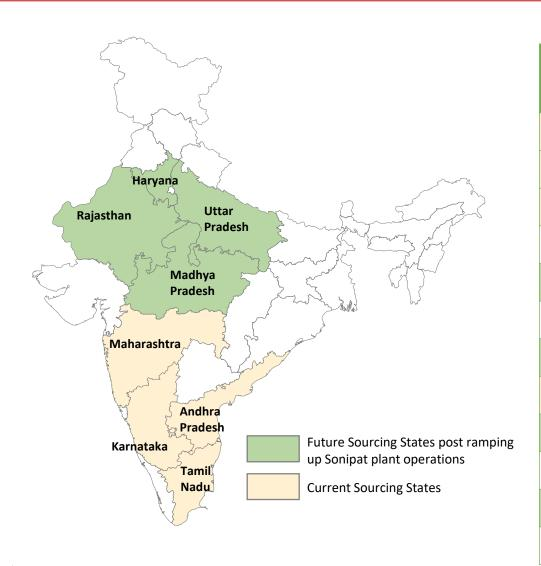


Key Highlights

- A majority (77%) of the milk sold in India is unorganized and in the form of loose milk sold by milkmen
- The organized sector in liquid milk is highly fragmented with several regional players and cooperatives
- Consumers are shifting from loose liquid milk to branded packaged milk due to safety and quality concerns
- The organized liquid milk market is growing faster than the unorganized market
- Parag has a strong presence in urban parts of West and South India and is currently the largest private player in Mumbai

We are present in all key Cow milk procuring States





In Million MT

Sr. No	States	Milk Production (2016-17)	% Share of Total Milk Produced	CAGR for last 2 years	Cow Milk Production (2016-17)	% Share of Cow Milk	CAGR for last 2 years
1	Tamil Nadu	7.6	4.6%	2.9%	7.1	93%	3.1%
2	Karnataka	6.6	4.0%	3.5%	4.6	70%	2.6%
3	Maharashtra	10.4	6.4%	4.4%	6.2	60%	8.2%
4	Bihar	8.7	5.3%	5.8%	5.2	60%	9.2%
5	Madhya Pradesh	13.4	8.2%	11.7%	6.6	49%	14.7%
6	Gujarat	12.8	7.8%	4.6%	5.8	45%	7.7%
7	Rajasthan	19.4	11.9%	6.9%	7.1	37%	7.9%
8	Andhra Pradesh*	16.9	10.3%	12.3%	5.3	31%	12.1%
9	Uttar Pradesh	27.6	16.9%	4.6%	8.6	31%	16.2%
10	Punjab	11.3	6.9%	4.4%	3.2	28%	3.1%
11	Haryana	9.0	5.5%	6.6%	1.7	19%	17.8%
	India Total	163.7	100.0%	5.8%	70.2	43%	8.2%

^{*}Including Telangana

Contact Us





SGA Strategic Growth Advisors

Company: Investor Relations Advisors:

Parag Milk Foods Limited Strategic Growth Advisors Pvt. Ltd.

CIN: L15204PN1992PLC070209 CIN: U74140MH2010PTC204285

Name: Natasha Kedia Mr. Rohan Adhiya / Mr. Deven Dhruva

Email: natasha.kedia@paragmilkfoods.com rohan.adhiya@sgapl.net / deven.dhruva@sgapl.net

Phone: +91 22 4300 5555/ Ext: 631 +91-9833219522 / +91-9833373300