

# Investor Presentation

June 2013

BSE:

Symbol: ALEMPHARM

Code: 533573

NSE:

Symbol: APLLTD ISIN: INE901L01018

www.alembic-india.com

## Safe Harbour Statement



Materials and information provided during this presentation may contain 'forward-looking statements'. These statements are based on current expectations, forecasts and assumptions that are subject to risks and uncertainties which could cause actual outcomes and results to differ materially from these statements.

Risks and uncertainties include general industry and market conditions and general domestic and international economic conditions such as interest rate and currency exchange fluctuations. Risks and uncertainties particularly apply with respect to product-related forward-looking statements. Product risks and uncertainties include, but are not limited, to technological advances and patents attained by competitors, challenges inherent in new product development including completion of clinical trials; claims and concerns about product safety and efficacy; obtaining regulatory approvals; domestic and foreign healthcare reforms; trend towards managed care and healthcare cost containment and governmental laws and regulations affecting domestic and foreign operations.

Also, for products that are approved, there are manufacturing and marketing risks and uncertainties, which include, but are not limited, to inability to build production capacity to meet demand, unavailability of raw materials and failure to gain market acceptance.

## Agenda



**The Alembic Journey** 

>

**Insight - Alembic Overview** 

>

**Insight - Strategic Advantage** 

- >

**Growth Drivers** 

**>** 

**Business Strategy and Approach** 

**Financials** 

**-**>

**Corporate Social Responsibility** 



# Agenda



**The Alembic Journey** 

>

Insight - Alembic Overview

)

Insight - Strategic Advantage

**Growth Drivers** 

×

**Business Strategy and Approach** 

\_

Financials

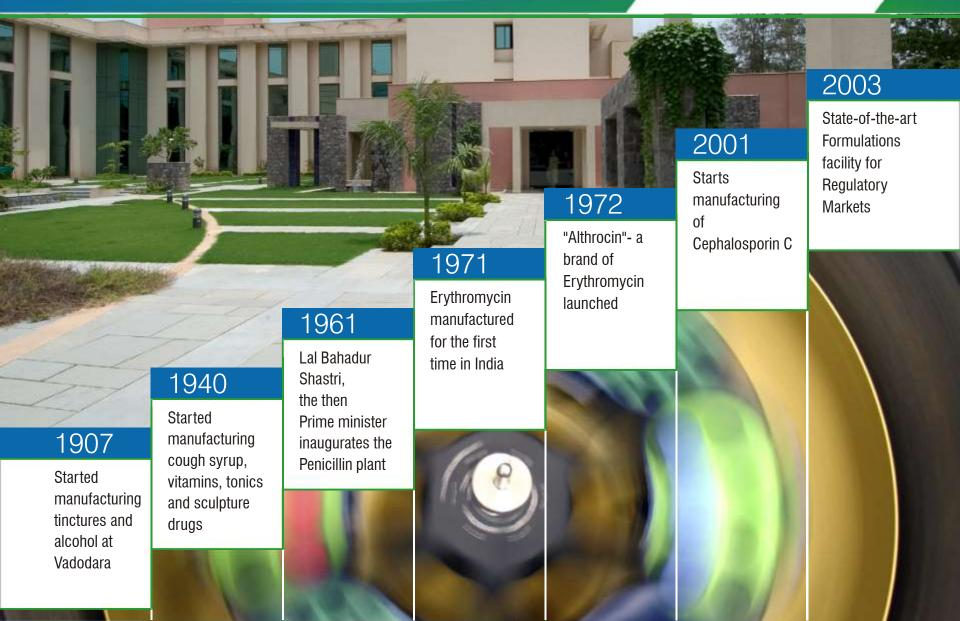
Corporate Social Responsibility

>



## The Alembic Journey





# The Alembic Journey





## Agenda



The Alembic Journey

>

**Insight - Alembic Overview** 

×

Insight - Strategic Advantage

**Growth Drivers** 

>

**Business Strategy and Approach** 

Financials

>

Corporate Social Responsibility



## Insight - Alembic Overview



#### **Branded Formulations**



Revenue of INR 8860 million in the domestic market for the financial year 2012-13



Ranked 20th in the Indian Formulations market with a market share of 1.79%\*



Ranked 15th in Doctors Prescription Universe\*\*



Well equipped Formulations Plant located at Baddi, Himachal Pradesh



Robust product basket with export sales of INR 440 million in the financial year 2012-13 in International Branded Formulations



Strong presence in anti-infective, pain management, cough & cold



Thrust on Cardiology, Gynecology, GI, Diabetes, Orthopedics, Rheumatology and Ophthalmology segments



Dermatology division launched

\*Source: ORG June, 2013 \*\*Source: ORG Prescription Audit

## Insight - Alembic Overview



#### International Division



Business size of INR 5960 million in the financial year 2012-13



Sales in Regulatory Generics Market of INR 2450 million in the financial year 2012-13



1 US FDA approved Formulations Plant



World-class R&D and F&D facility



Alliances with leading generic players in USA, Canada, Europe, Australia, Brazil and South Africa



Robust product basket with 26 ANDA/NDA approvals (57 filings) and 61 DMFs. and Para IV filing



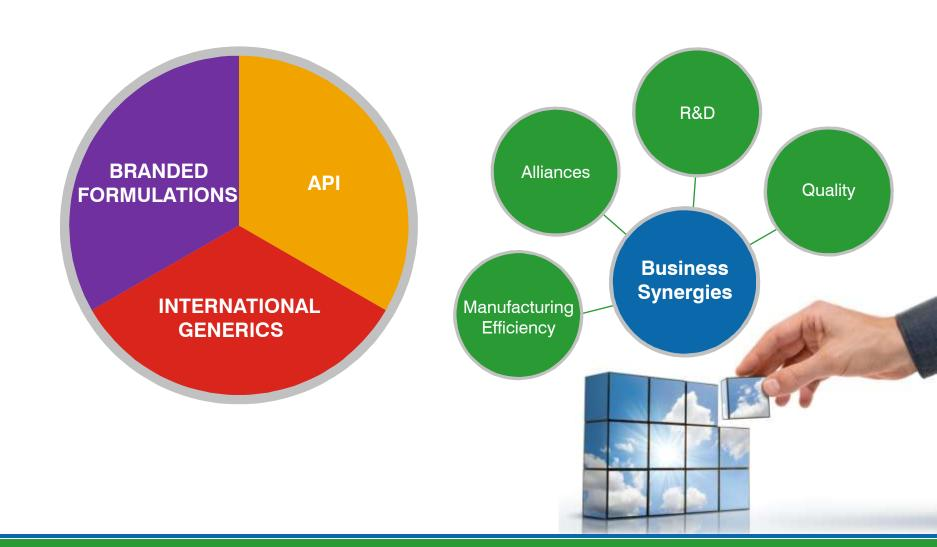
3 US FDA approved API Plants



Approved
Bio Equivalence
Centre

## **Business Portfolio**





## Agenda



The Alembic Journey

Insight - Alembic Overview

**Insight - Strategic Advantage** 

**Growth Drivers** 

**Business Strategy and Approach** 

Financials

Corporate Social Responsibility



## Strategic Advantage



Alembic Research Centre is the first in India to be Information Security Certified

Highly talented pool of 300 Research Scientists

R&D / F&D / Captive Bio-equivalence facility Effective Marketing

Well-developed Infrastructure facility -4 US FDA approved plants

High-end quality / RA structure

Manufacturing excellence with optimal cost benefits

Therapy focused marketing through 12 marketing arms on PAN India basis

Therapy focused marketing through over 3,600 field force covering over 1 lac doctors

Strong partnership and alliance in Generic space Long term relationship with API customers

# Manufacturing Infrastructure



#### Formulations - Generics (Regulatory Markets)



USFDA, MCC, MHRA, ANVISA, TPD approved formulations facility at Panelav

Current annual production capacity of plus 3 billion tablets/capsules

Expansion to 5 billion by H1 FY14

#### **Branded Formulations**



Formulations plant at Baddi, Himachal Pradesh

#### **API**



USFDA, EDQM, TGA, WHO approved API facility at Panelav (2 units) and at Karkhadi (1 unit)







# Manufacturing Infrastructure



#### **Certifications**













## Alembic Research Centre



## State-of-the-art Analytical & IPR infrastructure

#### **R&D FACILITY**



R&D Centre has been recognized by DSIR, Govt. of India

High-end R&D Equipment - NMR XRD, TGA, DSC, LCMS

World-class Infrastructure

#### F&D CAPABILITIES



Expertise in Drug Deliveries and Niche Formulations

Well-defined Processes and Quality Systems

Capabilities in Solid Oral, Liquid Oral Products

#### **BIO EQUIVALENCE CENTRE**



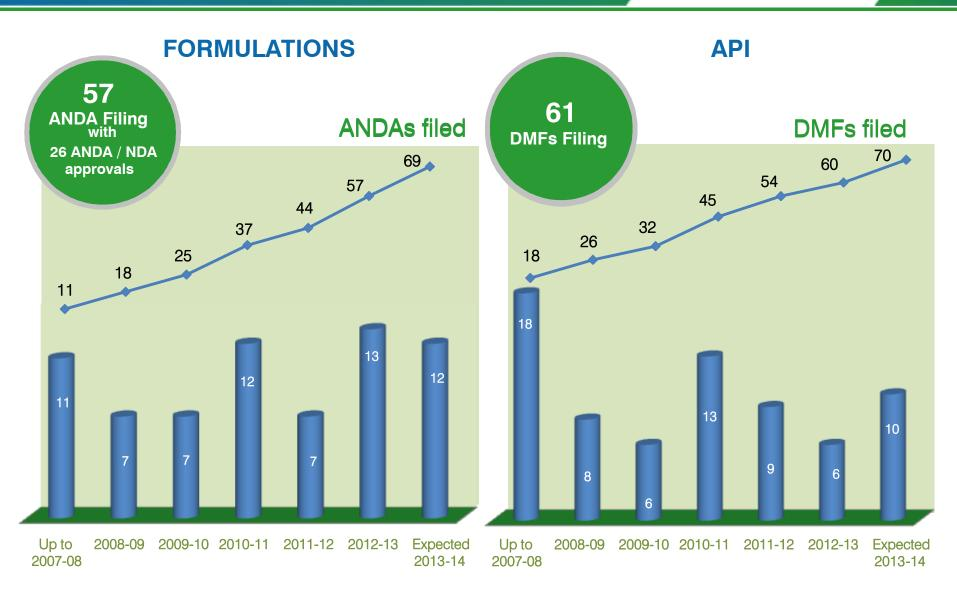
State-of-the-art 90-bedded new Bio Centre

100 Bio Pilot Studies

50 Pivotal Studies

## Research Capabilities





## Global Presence



### USA / CANADA Generics

#### 25 ANDA Approvals:

Pramipexole Dihydrochloride Tablets

Famotidine Tablets USP

Venlafaxine Hydrochloride Tablets

Lithium Carbonate Capsules USP

Metronidazole Tablets USP

Metronidazole Capsules

Meprobamate Tablets USP

Metronidazole ER Tablets

Fluoxetine Capsules USP

Ropinirole Hydrochloride Tablets

Theophylline Extended - Release Tablets

**Donepezil Tablets** 

Ropinirole ER Tablets

Lamotrigine Tablets

Losartan Potassium Tablets (Para IV)

Irbesartan Tablets USP (Para IV)

Hydrochlorothiazide Capsules

Clonidine Hydrochloride Tablets USP

Leflunomide Tablets USP

Irbesartan and Hydrochlorothiazide Tablets USP

Losartan Potassium-Hydrochlorothiazide Tablets

Rivastigmine Tartrate Capsules

Modafinil Tablets USP

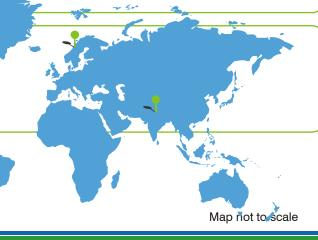
Valsartan and Hydrochlorothiazide Tablets USP

**Metoprolol Tartrate Tablets** 

Desvenlafaxine (Base) ER Tablets (NDA)

EUROPE Generics

Working on complex generics products



## Effective Marketing



### PAN India Marketing and Distribution Network





















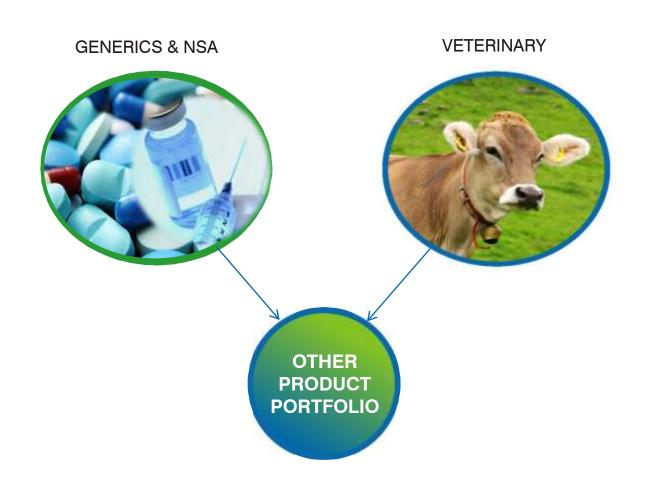




# Effective Marketing



## PAN India Marketing and Distribution Network



# Major Product Portfolio



Top Products	Therapatic Area	Ranking*			
Azithral	Anti Infective	28			
Althrocin	Anti Infective	51			
Wikoryl	Cough & Cold	148			
Roxid	Anti Infective	150			
Aithrocin-250  **ROXITHROMYCIN TABLETS ROXIO-150  **AZITHROMYCIN TABLETS 250 m2 AZITHRAL**  **AZITHRAL**  **AZITHRAL**  **AZITHRAL**  **ACITHRAL**  **ACITHR					

Other Products	Therapatic Area	
Ulgel	Antacid and Anti Flatulant	
Zeet/Bro-Zeet	Cough & Cold	
Tellzy	Cardiology	
Gestofit	Gynecology	
Sharkoferrol	Tonic	
Tetan	Cardiology	
Livfit	Hepaprotectives	
Zofix	Anti Infective	
Revas	Cardiology	
Glisen	Anti Diabetic	
Glycodin	Cough & Cold	

\*Source: ORG June, 2013

# Agenda



The Alembic Journey

>

Insight - Alembic Overview

×

Insight - Strategic Advantage

>

## **Growth Drivers**

>

Business Strategy and Approach

-

Financials

2

Corporate Social Responsibility

>



## Growth Drivers





## **Growth Drivers**





#### **Branded Formulations**

## Enhanced focus on existing branded business

Through effective pan-India distribution network and therapy based marketing and by pushing ahead acute and chronic segments like anti-infectives and cough & cold medications

## > Launch 20-25 new products

Launch of new products to boost sales momentum and brand build up

# > Enter into new therapeutic segment

Future indentified therapy – Respiratory will further expand the company's spread

## **Growth Drivers**





#### **International Generics**

## Superior cost efficiency

Position Alembic as a cost efficient dependable quality manufacturer

## Expanded annual production capacity

Annual production to increase from 2.6 billion tablets/capsules to 5 billion tablets/capsules in 2013-14

## ANDA filings and approvals for off-patent drugs

Over the next five years, products that currently generate more than USD 142 billion In sales are expected to go off-patent. Alembic can tap these opportunities by launching new generic products at appropriate times.

# Agenda



The Alembic Journey

>

Insight - Alembic Overview

×

Insight - Strategic Advantage

>

**Growth Drivers** 

>

**Business Strategy and Approach** 

Financials

**-**>

Corporate Social Responsibility

>



## Business Strategy & Approach





## Sustainable Business Streams

Retaining and consolidating strong presence in acute therapies in the domestic market


Growing chronic therapies through multiple marketing divisions



## Vertical Integration

Vertical integration in R&D and manufacturing of intermediates, APIs and dosage forms.

Cost efficient processes



# High Growth in Advanced Markets

Partner in international market through alliances with big pharma, leading generic players and MNC distributors

Para IV and NDA Filings Technically complex products

# Agenda



The Alembic Journey

Insight - Alembic Overview

Insight - Strategic Advantage

**Growth Drivers** 

**Business Strategy and Approach** 

**Financials** 

Corporate Social Responsibility



# Financial Highlights – Quarterly



#### Consolidated Q I - FY 13-14

INR million

Sales	Q I / 13-14	Q I / 12-13	Business Share '13	Growth %
Formulation				
Branded Domestic	1,958	1,703	45%	15%
Generic & NSA	254	270	6%	(6)%
Branded International	122	75	3%	62%
Total	2,334	2,048	54%	14%
International Division				
International Generics	855	460	20%	86%
API Domestic	202	305	5%	(34)%
API Export	868	835	20%	4%
Total	1,925	1,600	45%	20%
Export Incentive	29	33	1%	
Grand Total	4,288	3,681	100%	16%
Total Domestic	2,440	2,287	57%	7%
Total Export	1,848	1,394	43%	33%

# Financial Highlights – Quarterly



#### Result Highlight (Consolidated) Q I - FY 13-14

INR million

Particulars	Q I / 13-14	Q I / 12-13	Growth %
EBDITA (Before R&D)	939	664	41%
R&D Expenses	224	139	-
EBDITA (Post R&D)	715	522	37%
PBT	605	381	59%
PAT	466	308	51%







# Financial Highlights – 2012-13



Consolidated 2012-13 INR million

Sales	2012-13	2011-12	Business Share '12	Growth %
Formulation				
Branded Domestic	7,696	6,750	50%	14%
Generic & NSA	1,167	1,076	8%	8%
Branded International	441	567	3%	(22)%
Total	9,304	8,393	61%	11%
International Division				
International Generics	2,358	2.418	15%	(2)%
API Domestic	1,138	943	7%	21%
API Export	2,367	2,792	16%	(15)%
Total	5,863	6,153	38%	(5)%
Export Incentive	93	133	1%	
Grand Total	15,260	14,679	100%	4%
Total Domestic	10,088	8,772	66%	15%
Total Export	5,172	5,907	34%	(12)%

# Financial Highlights – 2012-13



## Result Highlight (Consolidated) 2012-13

	_				
IN	R	m	ill	io	n

Particulars	2012-13	2011-12	Growth %
EBDITA (Before R&D)	3295	2795	18%
R&D Expenses	736	586	-
EBDITA (Post R&D)	2559	2209	16%
PBT	2064	1610	28%
PAT	1,653	1301	27%



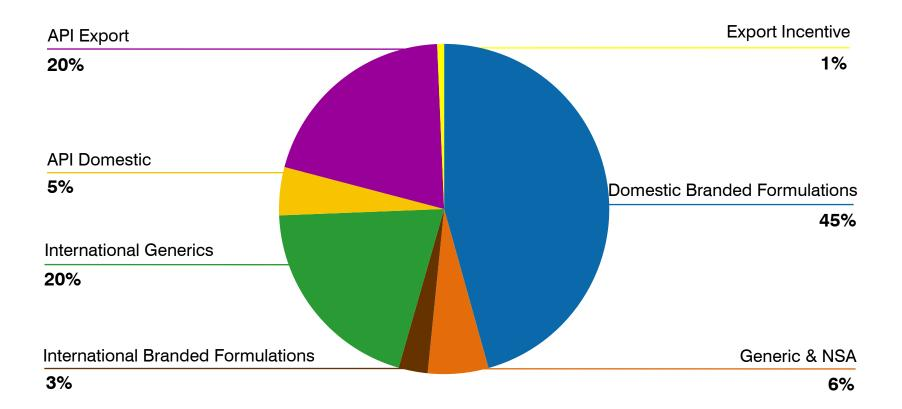




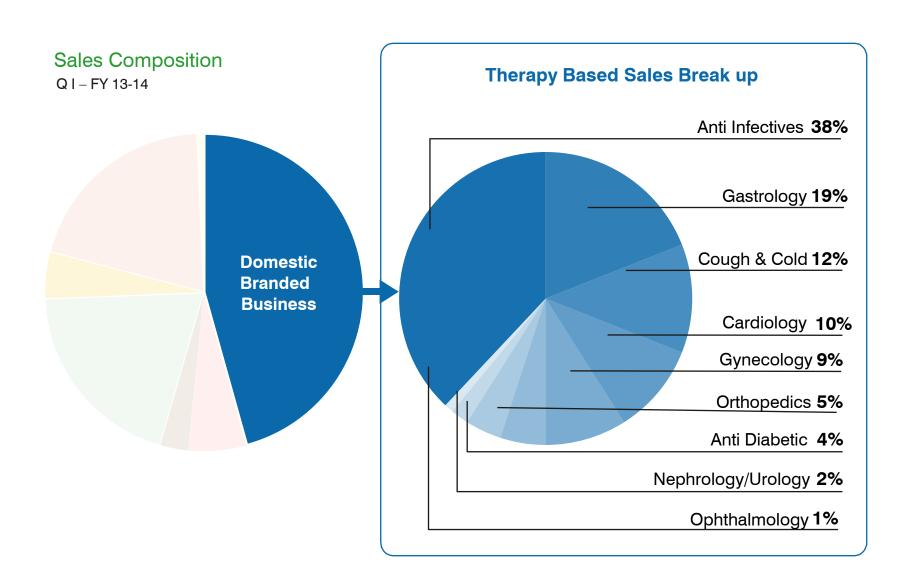


#### **Sales Composition**

Q I – FY 13-14



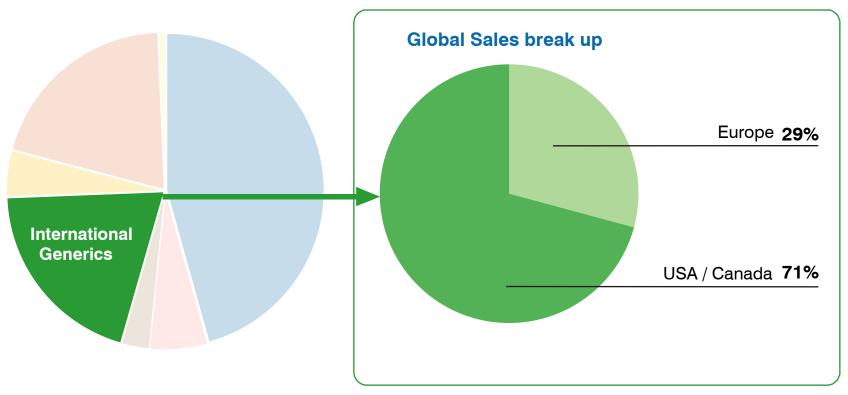






## Sales Composition

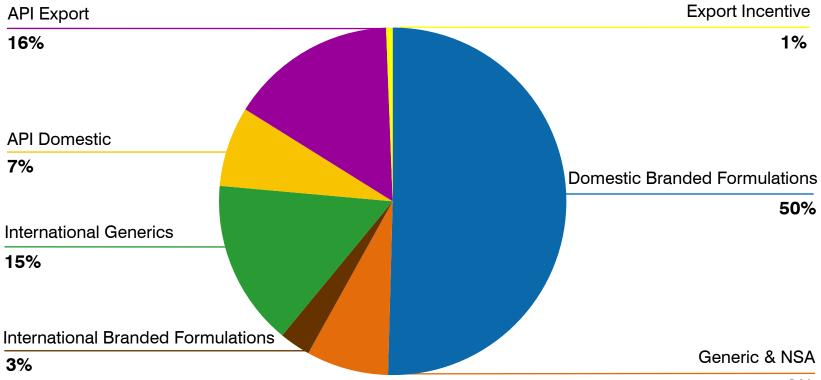
Q I – FY 13-14





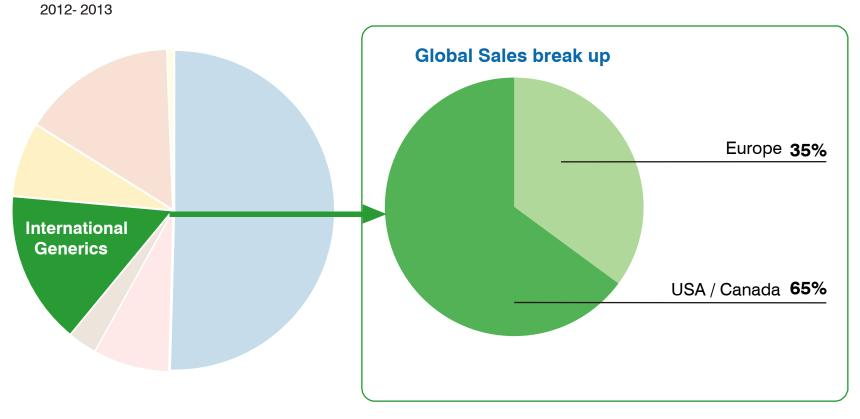
#### **Sales Composition**

2012 - 2013





# Sales Composition

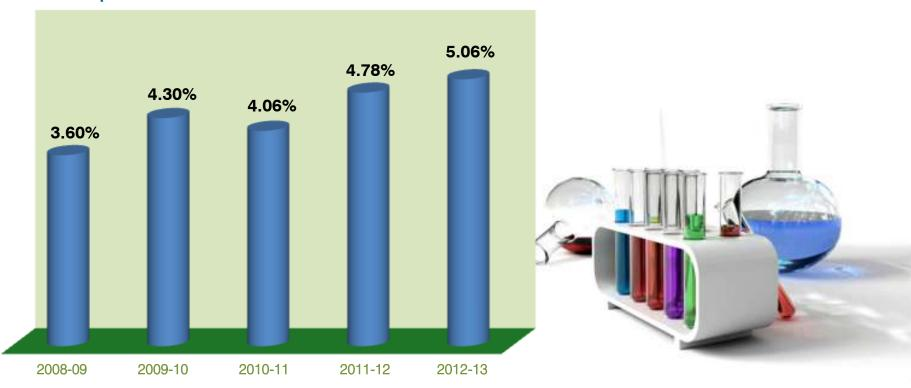


# R & D Expense



Increased Thrust on Research to create Intellectual Property

#### R&D spend as a % to Sales



# Financial Snapshot

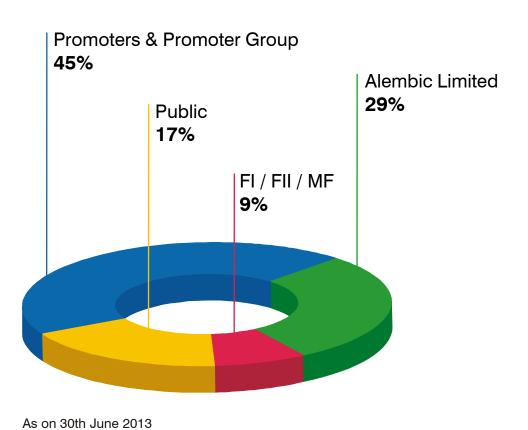




## Shareholding Pattern



#### Alembic Pharmaceuticals Limited



Total No. of Shareholders 46,186

**Total Paid up Capital** 

INR 377.03 million

Total No. of Shares 188.52 million

# Agenda



The Alembic Journey

Insight - Alembic Overview

Insight - Strategic Advantage

**Growth Drivers** 

**Business Strategy and Approach** 

Financials

**Corporate Social Responsibility** 





# Corporate Social Responsibility



## Rural Development Society



Rural Development Society is a Social Responsibility Initiative of Alembic founded in 1979

Enhancement for self employment and income generation for economic development

School, hostel and medical facilities for local villagers

# Corporate Social Responsibility



#### **Environment**



Alembic believes in clean and green chemistry

Zero discharge facilities comprising of state-of-the-art aeration system, ultra filtration and reverse osmosis plant, evaporation and incineration plant

Dedicated scrubbing system for process gas emissions



For updates and specific queries, please visit: www.alembic-india.com or feel free to contact

#### Mitanshu Shah

Tel.: 0265 - 300 7630 • Fax: 0265 - 228 2506 mitanshu.shah@alembic.co.in

#### Alembic Pharmaceuticals Limited

Alembic Road, Vadodara 390 003, India .Tel.: 0265 - 300 7000



# Thank You