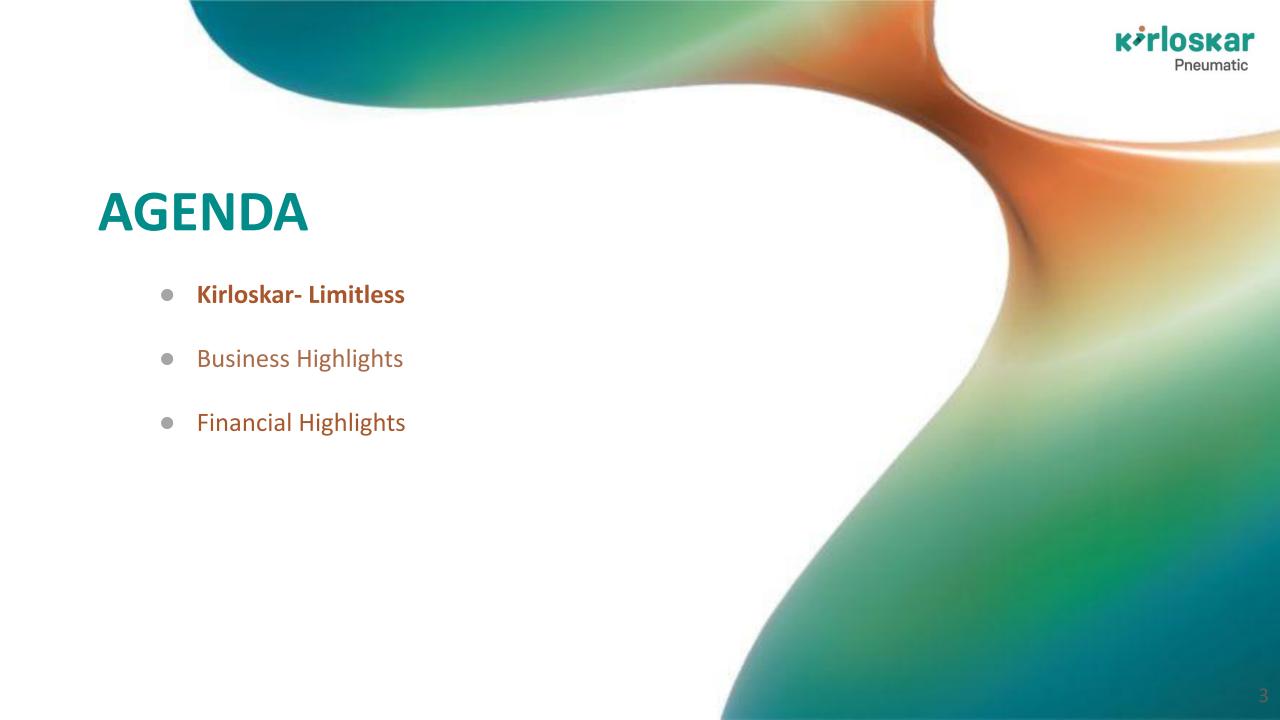


Disclaimer



This presentation has been prepared solely for use at the investor/analyst presentation. By attending the meeting where this presentation is made, or by reading the presentation slides, you agree to be bound by the following limitations:

Statements in this presentation, particularly those which relate to management's views and analysis, describing the Company's objectives, projections, estimates and expectations may constitute "forward looking statements" within the meaning of applicable laws and regulations. Actual results may differ materially from those anticipated in the forward-looking statements. The company assumes no obligation to update forward-looking statements to reflect actual results, changed assumptions or other factors.



Kirloskar - limitless



- Refreshed Brand Kirloskar with new logo and new business vision: limitless;
- What stays at the core of the group, for last 130 years, is to work towards progress of the society
- At Kirloskar we are engineered to always think about our customer, about society and what's next
- When you think about what's next, you inevitably unleash innate potential

It is this potential that makes opportunities limitless







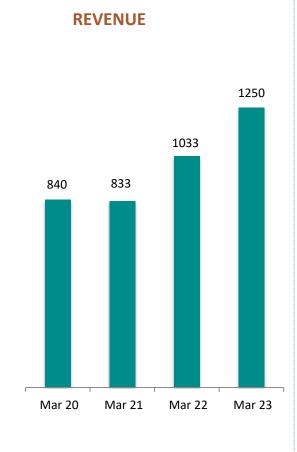
BUSINESS HIGHLIGHTS

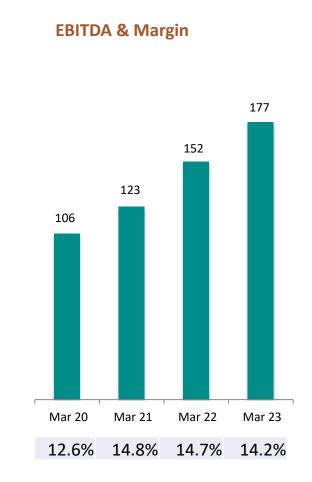
- FY 23 Operating Revenue @ Rs. 1,239 Cr.
- 21% Y-O-Y Growth in Revenue
- 25% Y-O-Y growth in PBT
- Export Business all time high @ Rs. 177 Cr. (PY Rs. 25 Cr.)
- Oil & Gas business continues to be major contributor.
- Order Board of Rs. 1,150 Cr.

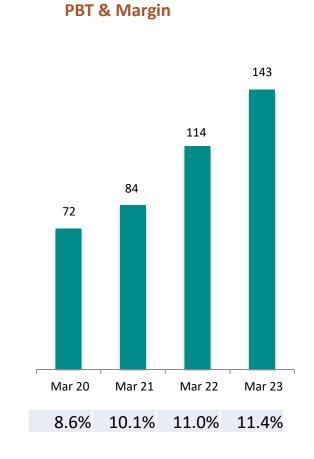


P&L Highlights









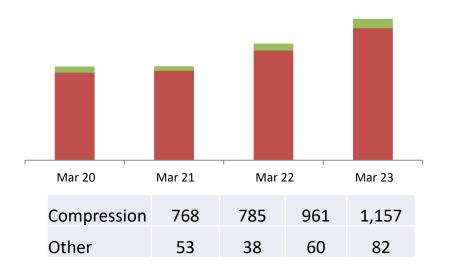


PAT & Margin

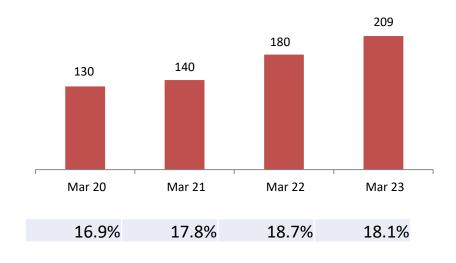
SEGMENT PERFORMANCE



SEGMENT REVENUE



SEGMENT PBIT & %



Key Comments

- Compression Segment contributes about 94% of total revenue
- Predominantly serves Petrochemical, Oil & Gas Sector
- Major player in CNG market





Sr. No.		Quarter ended on			Year ended on	
	Particulars	Mar 31	Dec 31	Mar 31	March	31,
		2023	2022	2022	2023	2022
		Audited	Reviewed	Audited	Audit	ed
I II	Revenue from operations Other Income	35,958 274	31,228 221	39,840 370	123,934 1,118	102,118 1,232
Ш	Total income (I + II)	36,232	31,449	40,210	125,052	103,350
IV	EXPENSES					
	Cost of material consumed	17,998	17,604	24,919	66,612	59,162
	Changes in inventories of finished goods, stock in trade & work in progress	1,747	(9)	(2,622)	3,103	(3,130)
	Employee benefit expense	3,599	3,538	3,348	14,369	12,948
	Finance Cost	2	6	1	8	211
	Depreciation and amortisation expense Other Expenses	857 7,824	852 5,096	816 6,428	3,354 23,278	3,522 19,225
	Total expenses (IV)	32,027	27,087	32,890	110,724	91,938
	Profit/(Loss) before exceptional items & tax (III - IV) Exceptional items	4,205	4,362	7,320	14,328	11,412
VII	Profit/ (Loss) before tax (V - VI)	4,205	4,362	7,320	14,328	11,412

STATEMENT OF AUDITED FINANCIAL RESULTS FOR THE QUARTER AND YEAR ENDED MARCH 31, 2023



Sr. No.		Quarter ended on			Year ended on	
		Mar 31	Dec 31	Mar 31	March 31,	
		2023	2022	2022	2023	2022
		Audited	Reviewed	Audited	Audited	
VIII	Tax expenses					
	Current Tax (net of write back of previous year)	1,015	1,015	1,910	3,578	2,899
	Deferred Tax	(34)	62	(30)	(108)	21
IX	Profit/ (Loss) for the period (VII - VIII)	3,224	3,285	5,440	10,858	8,492
X	Other Comprehensive Income					
	i) Items that will not be reclassified to profit or loss	3,316	2,004	470	6,430	1,581
	ii) Income tax relating to items that will not be reclassified to profit or loss	(524)	(242)	(112)	(879)	(163)
XI	Total Comprehensive Income for the period (IX + X) (Comprising Profit / (Loss) and Other Comprehensive					
	Income for the period)	6,016	5,047	5,798	16,409	9,910
XII	Paid up Equity Share Capital (Face Value of Rs. 2/- each)	1,293	1,292	1,289	1,293	1,289
XIII	Other Equity				78,224	64,557
XIV	Earning per equity share basic (Rs.)	4.99	5.09	8.45	16.82	13.19
ΛIV	Earning per equity share diluted (Rs.)	4.98	5.07	8.40	16.77	13.12
	(Not Annualised)					

Statement of Assets and Liabilities as at 31st March 2023

Kir	oskar
	Pneumatic

Sr. No.	Particulars	As at 31st March	
		2023	2022
		Audit	ted
	ASSETS		
(1)	Non-current assets		
	(a) Property, Plant and Equipment	21,798	22,725
	(b) Capital work-in-progress	2,138	521
	(c) Other Intangible assets	543	211
	(d) Intangible assets under development	238	569
	(e) Financial Assets		
	(i) Investments	14,188	7,891
	(ii) Loans	-	-
	(iii) Other Financial Assets	489	251
	(f) Other non-current assets	54	20
	Total non-current assets	39,448	32,188
(2)	Current assets		
()	(a) Inventories	17,679	20,275
	(b) Financial Assets		
	(i) Investments	10,377	12,657
	(ii) Trade receivables	32,917	29,883
	(iii) Cash and cash equivalents	3,586	3,566
	(iv) Bank balance other than (iii)above	358	313
	(v) Others	5,311	91
	(c) Other current assets	3,277	3,491
	Total current assets	73,505	70,276
	TOTAL ASSETS	112,953	102,464

Statement of Assets and Liabilities as at 31st March 2023



Sr. No.	Particulars	As at 31st March		
Sr. No.		2023	2022	
		Audited		
	EQUITY AND LIABILITIES			
	Equity			
	(a) Equity share capital	1,293	1,289	
	(b) Other equity	78,224	64,557	
	Total equity	79,517	65,846	
(1)	Liabilities			
	Non-current liabilities			
	(a) Financial Liabilities			
	(i) Borrowings	70	-	
	(ii) Lease Liabilities	78	95	
	(iii) Other financial liabilities	9	9	
	(b) Provisions	664	611	
	(c) Deferred tax liabilities (net)	1,312	542	
	(d) Other non-current liabilities	-		
	Total non-current liabilities	2,063	1,257	
(2)	Current liabilities			
	(a) Financial liabilities			
	(i) Borrowings	-	-	
	(i) Lease Liabilities	24	29	
	(iii) Trade payables			
	Total Oustanding due to Micro and small			
	enterprises	3,644	3,909	
	Total Oustanding dues of Creditors other			
	than Micro and small enterprises	12,054	13,128	
	(iv) Other financial liabilities	7,003	6,41	
	(b) Other current liabilities	7,781	11,004	
	(c) Provisions	721	598	
	(d) Current tax liability (net)	146	278	
	(d) Current tax hability (net)	140		
	Total current liabilities	31,373	35,361	
	TOTAL LIABILITIES	33,436	36,618	
	TOTAL EQUITY AND LIABILITIES	112,953	102,464	

THANK YOU

For further Information Please Contact:

Kirloskar Pneumatic Co. Ltd. Group Investor Relations

Suhas S. Kolhatkar Ms. Mayura Bhusari Vice President & CFO

Ph: +91 98220 00003 Tel: (020) 2970 4348