6th August, 2021

To, BSE Limited

Listing Dept. / Dept. of Corporate Services, Phiroze Jeejeebhoy Towers, Dalal Street, Mumbai - 400 001.

Security Code: 539301
Security ID : ARVSMART

Dear Sir,

To,
National Stock Exchange of India Limited
Listing Dept., Exchange Plaza, 5th Floor,
Plot No. C/1, G. Block, Bandra-Kurla Complex,
Bandra (E), Mumbai - 400 051.

Symbol: ARVSMART

Sub: Investor Update / Investor Presentation for Q1 FY22.

We are attaching herewith the Information Update / Investor Presentation for the quarter ended on 30th June, 2021.

You are requested to take note of the above and bring this to the notice of all concerned.

Thanking you,

Yours faithfully, For Arvind SmartSpaces Limited

Prakash Makwana Company Secretary



Arvind SmartSpaces Information Update – Q1FY22



Fresh Sales

• Fresh Sales Q1FY22 Rs. 110 Cr vs Rs. 22 Cr in Q1FY21 (400% Growth)

Unrecognised Sales

• Rs. 832 Cr as on June 30, 2021 vs Rs. 474 Cr as on June 30, 2020

Sales and New Launches during the Quarter

- Strong Sales momentum continues
- Forreste total **7.7 lacs sq ft** area added with Phase 4
- Chirping Woods launched with freshness hit the market consisting of 6.3 lacs sq
 ft area

Collections

• Strong collections ~Rs. 118 Cr during Q1FY22 vs Rs. 20 Cr in Q1FY21

Debt

- Net Interest bearing funds as on Jun 30, 2021 is Rs. 76 Cr (vs Jun-20 Rs. 217 Cr)
- Net Interest bearing funds to Equity ratio stands at **0.25** as on Jun-21 vs 0.46 as on Mar-21

Project Completion

• Till date completed and handed over 10 projects measuring total developed area of **3.8 Million** sqft (Alcove, Megatrade, Parishkaar, Trade square, Expansia, Citadel, Sporcia, Megapark, Megaestate and Skylands)

Ongoing Projects

 Currently, executing 10 projects in Ahmedabad, Bengaluru and Pune measuring 14.9 Million sq ft of developable area (Uplands One, HighGrove, Oasis, Aavishkaar, Elan, The Edge, Forreste, Uplands Two, Belair and Chirping Woods)

Financial performance vs Fresh Sales

- Financial performance is based on applicable accounting standards wherein the revenue recognition is based on transfer of control with Project completion and satisfaction of performance obligation.
- Despite witnessing strong Sales momentum in fresh bookings, the same does not reflect in Financial performance due to a lag between the two.

Revenue

Rs. 27 Cr during Q1 FY22 as against Rs. 10.5 Cr in Q1FY21

Revenue up by 156% Q-o-Q

EBITDA

Rs. 8.2 Cr during Q1 FY22 as against Rs. 2.2 Cr in Q1FY21

EBITDA margin at 30% vs 20% LY

PBT

Rs. 3.0 Cr during Q1 FY22 as against Rs. (4.7) Cr in Q1FY21

PBT up by Rs. 7.7 Cr

PAT

Rs. 2.5 Cr during Q1 FY22 as against Rs. (4.8) Cr in Q1FY21

PAT up by

Rs. 7.3 Cr

Strategic Initiatives

Focus on Horizontal Development

Long term value creation

Low investment in construction

Less Operating leverage

Brand Equity

Steps taken

- Successful New launches
 - Forreste, 135 acre township with state of art villas with potential topline of Rs. 500 – 600 Cr
 - Phase 1, 2 and 3 sold successfully. Launched Phase 4.
 - High Grove & Chirping Woods projects measuring ~ 5.8 mil sq ft launched
 - Land acquisition completed ~60% for the new project in Bangalore under strategic partnership with HDFC
- Clear focus on execution and completion of existing projects to recover time lost during Covid-19
- Present in all three segments of horizontal development; luxury, mid-priced and affordable with large land parcels in each segment
- Clear focus on optimizing media mix and project promotions significantly optimized expenses and achieved higher efficiency and sales
- Consolidated the Brand 'Arvind' and built further on the success of Uplands

Capital Infusion

- 2016 Preferential capital infusion by Promoters Rs. 51 Cr
- 2018 Preferential capital infusion by Promoters Rs. 53 Cr
- 2021 Preferential capital infusion by MD & CEO Rs. 29 Cr (Warrants issued)

Project wise	Q1FY21 Rs. Cr	Q1FY22 Rs. Cr	
Uplands Two	-	38	
Uplands	(20)	4	
Chirping Woods	-	27	
High Grove	-	8	
Forreste	16	17	
Skylands	7	5	
Belair	11	1	
Oasis	3	5	
The Edge	5	(1)	
Aavishkaar	1	3	
Elan	(6)	3	
Other Completed Projects	4	1	
Total	22	110	



Financial Performance

Q1 FY22

Particulars	Q1 FY22 (Rs. Cr)				
Particulars	PY	CY	Growth %		
Revenue	10.5	26.9	156%		
EBITDA	2.2	8.2	281%		
EBITDA %	20%	30%			
Finance Cost	6.8	6.2			
PBT	-4.7	3.0			
PBT %	-45%	11%			
PAT	-4.8	2.5			
PAT %	-46%	9%			

Revenue recognition during Q1FY22 is mainly Skylands Rs. 18 Cr, Uplands Rs. 6 Cr, Sporcia 1.8 Cr, Forreste DM Rs. 0.9 Cr and PY Q1 Revenue Recognition mainly relates to Skylands.

Financial performance is based on Project completion method as per applicable Accounting Standards. However, there is strong momentum in Sales with fresh bookings and healthy pipeline.

Note: PAT is Net profit attributable to Equityholders of the Company



Amount in Rs. Cr	30-Jun-2020	31-Mar-2021	30-Jun-2021
Gross Debt*	232	177	147
Net Interest bearing funds	217	138	76
Net Interest bearing funds to Equity	0.76	0.46	0.25

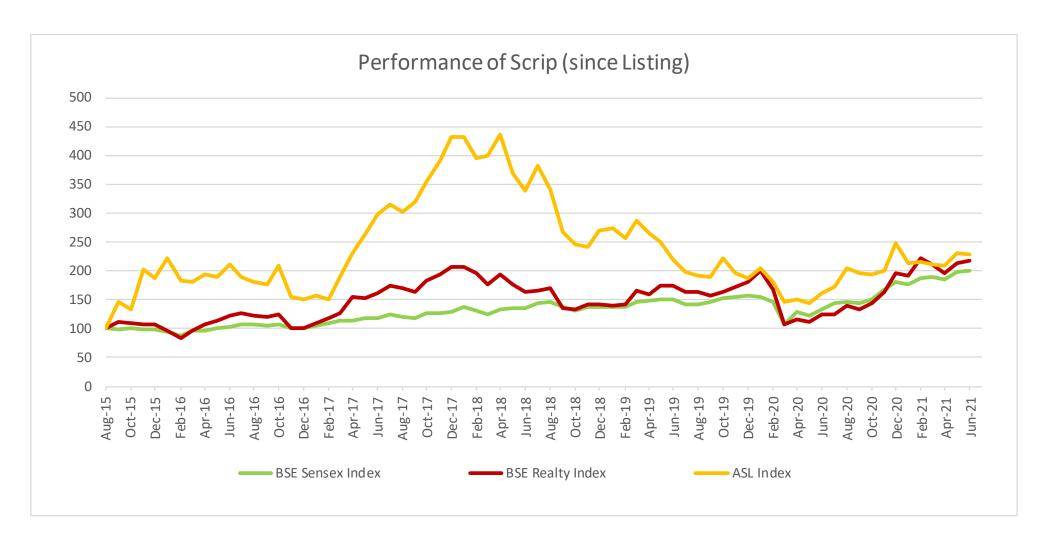
- Net Interest bearing funds comes down by Rs. 62 Cr in a quarter (45% reduction)
- The above statement does not include OCD of Rs. 50 Cr issued to HDFC (15 years tenure) for joint project in Bangalore
- Net Interest bearing funds is netted off with Short term Loans and Advances given to third parties to optimize Cash flow mismatch
- Out of Rs. 147 Cr Gross Debt Rs. 13 Cr is due within a year and Rs. 134 Cr more than one year
- Net Interest bearing funds for Mar-21 has been reinstated for like to like comparison

Note: * The numbers for Gross Debt and Net Debt may appear different in financials basis the reporting as per accounting standards.

Lenders

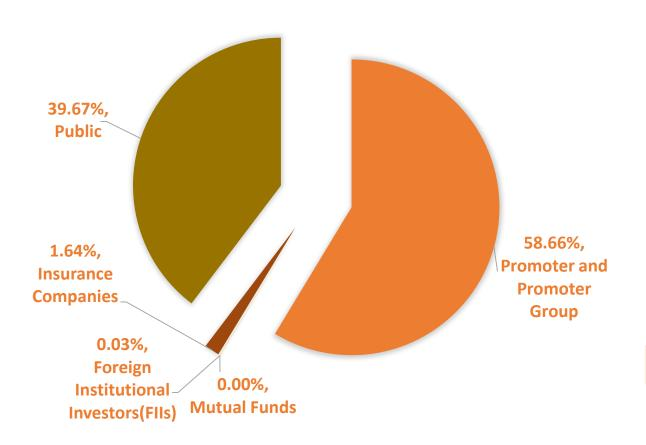
HDFC Ltd., SBM Bank India Ltd., Arka Fincap Ltd. and TATA Capital Financial Services Ltd.

Performance of Scrip (since Listing)



Note:
Closing levels of Sensex and Realty Index as on Aug 31, 2015 was 26,283 and 1,261 respectively, the same have been indexed to 100.
For Arvind SmartSpaces Limited, the Listed closing price as on Aug 31, 2015 of Rs. 45.85 is indexed to 100.

Shareholding Pattern (%)



Category	31-Dec-2021	31-Mar-2021	30-Jun-2021
Promoter and Promoter Group	58.66%	58.66%	56.88%
Foreign Institutional Investors(FIIs)	0.03%	0.03%	0.05%
Mutual Funds	0.00%	0.00%	0.00%
Insurance Companies	3.73%	1.64%	0.31%
Public	37.58%	39.67%	42.76%


Number of Shareholders as on Jun 30, 2021: 111,419

Completed Projects

















Ongoing Projects

















Quarterly Synopsis

Residential Projects	Area Booked in Q1 FY22	Units Booked in Q1 FY22	Sales Value for Q1 FY22	Amount Collected in Q1 FY22	Revenue Recognized in Q1 FY22
	(sq ft.)	(nos.)	(Rs. Lac)	(Rs. Lac)	(Rs. Lac)
Skylands	6,342	6	482	1,488	1,752
Uplands ONE	8,550	1	374	2,600	605
Oasis	10,475	9	512	1,640	-
Aavishkaar	11,597	12	309	316	-
Elan	4,496	3	252	412	-
The Edge	(967)	(1)	(64)	(6)	-
Forreste^	1,03,593	17	1,670	1,656	91
Uplands Two	1,17,711	2	3,753	773	-
Belair	1,469	1	74	675	-
Highgrove	80,046	12	809	1,867	-
Chirping Woods	2,77,011	49	2,653	267	-
Expansia	-	-	-	1	-
Sporcia	1,337	1	78	45	181
Megapark	11,565	1	69	37	-
Megaestate	-	-	-	-	-
Megatrade	-	-	-	-	-
Alcove	-	-	-	-	-
Total	6,33,225	113	10,970	11,771	2,630

Projects till Date - Synopsis



Geography	Project	Completion (%)	Saleable Area (sq. ft.)	Area Sold to date (sq. ft.)	Inventory (sq. ft.)	Booking Value (INR Cr)	Revenue Recognized (INR Cr)	Realization (INR/sq. ft.)
	HighGrove	10	5,168,182	1,666,711	35,01,471	148	-	887
	Uplands	90	3,192,901	2,676,280	5,16,622	422	252	1,575
	Uplands Two	10	1,112,742	446,364	6,66,378	100	-	2,242
	Chirping Woods		632,407	277,011	3,55,396	27		958
	Forreste**	15	2,972,443	1,813,653	11,58,789	239	7	1,315
	Aavishkaar	80	545,524	280,248	2,65,276	73	-	2,595
Ahmedabad	Alcove	100	1,032,660	984,150	48,510	25	25	251
	Megapark	100	501,222	461,484	39,738	27	26	575
	Parishkaar	100	915,809	915,809	-	254	254	2,776
	Citadel	100	101,859	101,859	-	55	55	5,407
	Megatrade	100	82,526	72,318	10,208	29	29	4,075
	Megaestate	100	59,180	23,115	36,065	7	7	3,228
	Oasis	60	547,428	333,391	2,14,037	170	-	5,091
	Sporcia	100	501,265	497,502	3,763	233	233	4,689
Bengaluru	Skylands	100	491,111	403,497	87,614	213	200	5,278
	Edge	30	168,224	57,939	1,10,285	36	-	6,250
	Expansia	100	140,276	138,384	1,892	74	74	5,337
	BelAir	35	469,620	96,425	3,73,195	52	-	5,378
Pune	Elan	25	134,952	31,472	1,03,480	24	-	7,574
	TOTAL		18,770,331	11,277,612	7,492,719	2,206	1,161	

^{**}Forreste Revenue recognition for Arvind SmartSpaces would be equivalent to DM Fees only.

Unsold Inventory

	Inventory (sq. ft.)
Inventory from Existing Projects	7,492,719
Additional acquired pipeline	702,187
Acquisition under process	430,373
Total Inventory	8,625,279

Projects



Uplands

Location: Nasmed Village, Gandhi Nagar

Product: Premium golf based township

Project Size: 180 Villas (Phase I)

Deal Structure: Joint Development

Architect: Woods Bagot

Features: 9 Hole Executive Golf Course

3 Clubs (Golf Square,

Zen Square, Fun Square)

Premium Concierge Services

Disney® themed kids bedroom

Personal Swimming Pool, Gym,

Home Theatre - Optional



Arvind smartspaces

Uplands











Arvind smartspaces

Uplands






Uplands ClubHouse






Arvind smartspaces

Uplands ClubHouse











Skylands

Location: Jakkur Road,

Shivanahalii, Bengaluru

Product: High rise Residential Apartments

Project Size: 417 Units

Deal Structure: Outright Purchase


Architect: Apurva Amin

Features: Sky lounge on terrace

Jogging track on terrace

Open café on terrace

Star gazing deck on terrace Club House with Indoor & Outdoor Sports Amenities



Skylands











Aavishkaar

Location : Naroda Road, Ahmedabad

Product : Affordable Residential Apartments

Project Size : 574 Units

• Deal Structure : Development Agreement

Rera Number : PR/GJ/AHMEDABAD/AHMEDABAD

CITY/AUDA/RAA02798/A1R/110219

Architect : Vitan (Jagrut & Partners LLP)


Features : Gated community & CCTV camera

Central Landscape area Outdoor & Indoor Gym

Yoga & Multipurpose room

Jogging pathway/track

Children's splash pool & sports facilities



Aavishkaar

Actual Construction Images





Model Flat









Oasis

Location : Tumkur Road, Bengaluru

Product : 2 and 3 BHK Residential Apartments

Project Size : 452 units

Deal Structure : Outright Purchase

Rera Number : PRM/KA/RERA/1251/309/PR/180425/

001543

Architect : Apurva Amin

• Features : Aqua Center

Terrace café


Central Landscape Area

Senior Citizen's Nook

Indoor Gym & Steam room

Sports facilities like Cricket pitch,

Basketball post & Badminton



Oasis

Actual Construction Images









BelAir

ACVIND SMACTSPACES

Location : New Town Road Yelahanka, Bengaluru

Product : 2, 2.5 &3 BHK Residential Apartments

Project Size : 334 units

Deal Structure : Outright Purchase

Rera Number : PRM/KA/RERA/1251/472/PR/200515/

003406

Features : Cantilevered Sky Club

Vaastu Compliant

Water Management Solutions

Kids Play Area Swimming Pool

Indoor Gym

Smart Amenities – Smart switches, Wifi enabled CCTV, Keyless smartlock, Car parking with electrical charging point



Arvind smartspaces

Belair

Actual Construction Images









Elan

Location : Kothrud Road, Pune

Product : High rise Residential Apartments

Project Size : 81 Units

Deal Structure : Development Agreement

Rera Number : P52100018613

Features : Landscape Walkway

Club Terrace Café Sitting Outdoor & Indoor Gym

Fully equipped Home Theatre room

State of art Security System

Kids Play Area, Basketball, Splash Pool

CCTV, Intercom Facility



Arvind smartspaces

Elan

Actual Construction Images







Arvind smartspaces

The Edge

Location : Tumkur Road, Bengaluru

Product : Commercial & Retail Space

Project Size : 130 Units

Deal Structure : Outright Purchase

Rera Number : PRM/KA/RERA/1251/309/PR/190823/

002822

Features : Common Conference Room

Theatre/Auditorium

Modern Cafetaria

Gymnasium

CCTV, Intercom Facility

Parking & Automatic Elevators



The Edge

Actual Construction Images





Highgrove

Location : Moti Devti, Sanand, Ahmedabad

Product : Weekend Homes - Plots

Project Size : 814 Units

Deal Structure : Joint Development

Architect: : Woods Bagot

Features : 9 Hole Executive Golf Course

Clubhouse powered by

SMAAASH, which is perfected by

Sachin Tendulkar

Bowling Alley

Golf Promenade

Ahmedabad's biggest shallow

water lily pond spread over 3 acres



Highgrove

Actual Construction Images





Forreste

ACVIND SMACTSPACES

Location : Racharda Khatraj Road, Ahmedabad

Product : Premium Land Oriented Villa Scheme

Project Size : 250+ Units

• Deal Structure : DM

Rera Number : PR/GJ/GHANDINAGAR/GHANDINAGAR/

AUDA/RAA06788/A2R/291020

Architect : InHouse

Features : Lounge with Seating & Library

Café & Restaurant

Banquet Hall & Kids Zone

Gymnasium

Multimedia Theatre

Sports amenities like Badminton,

Tennis & Basketball Court, Skating Rink



Arvind smartspaces

Forreste

Actual Construction Images









About the Company

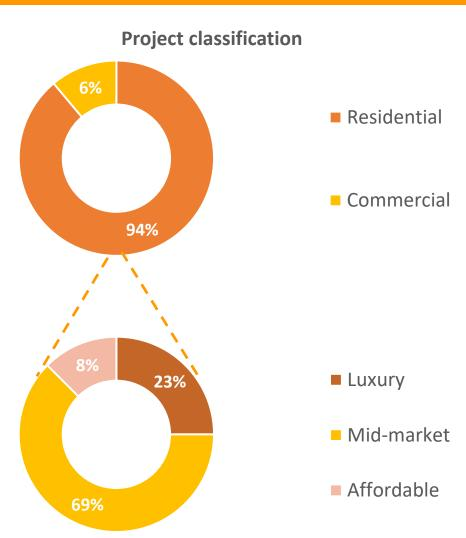


Overview | Arvind Smartspaces

Company profile

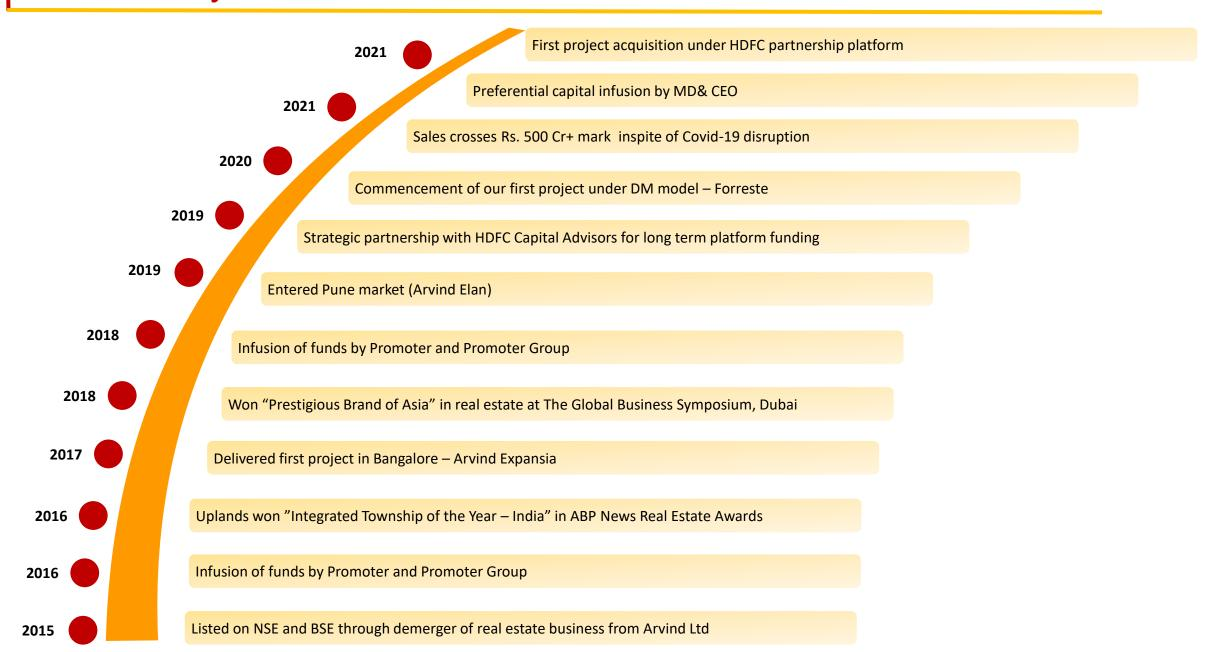
Ongoing and upcoming projects

- One of the fastest growing real estate developer in the listed space
- Ahmedabad-based real estate developer, commenced operations in 2009
- Operates largely in Ahmedabad and Bangalore, has forayed into Pune
- Experienced in diverse real estate products such as townships, plotting, affordable & mid-priced housing, commercial real estate, industrial shed and luxury villas
- 10 projects delivered till date, aggregating to ~3.8mn sq ft and ~14.2 mn sq
 ft under development across 9 projects
- Strong Financial performance with 5 year CAGR in Topline @ 28% and
 Bottomline @ 30%
- Long Term Credit Rating A- /Stable from India Ratings



The Journey so far





Board of Directors



Mr. Sanjay S. Lalbhai
Chairman & Non-Executive Director
And Promoter



Mr. Kamal Singal *Managing Director & CEO*



Mr. Kulin S. Lalbhai
Non-Executive Director



Mr. Pratul Shroff
Independent Director



Ms. Pallavi Vyas
Independent Director

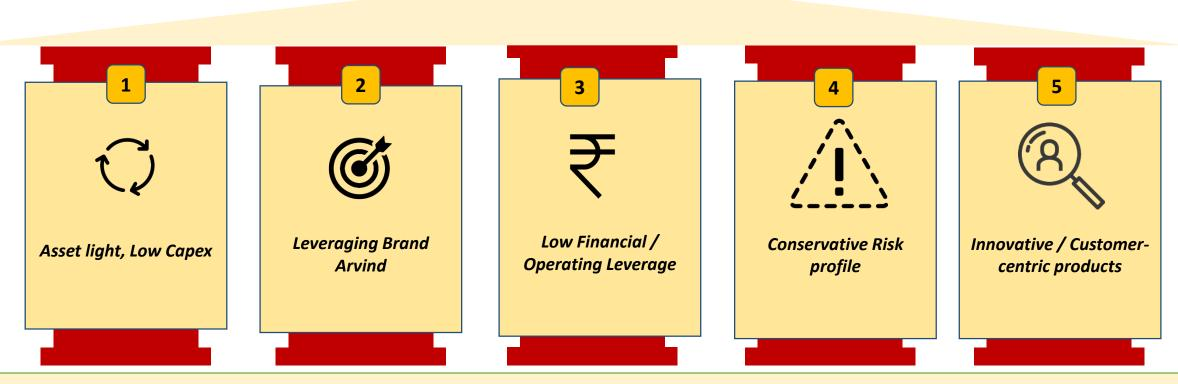


Mr. Nirav Shah
Independent Director

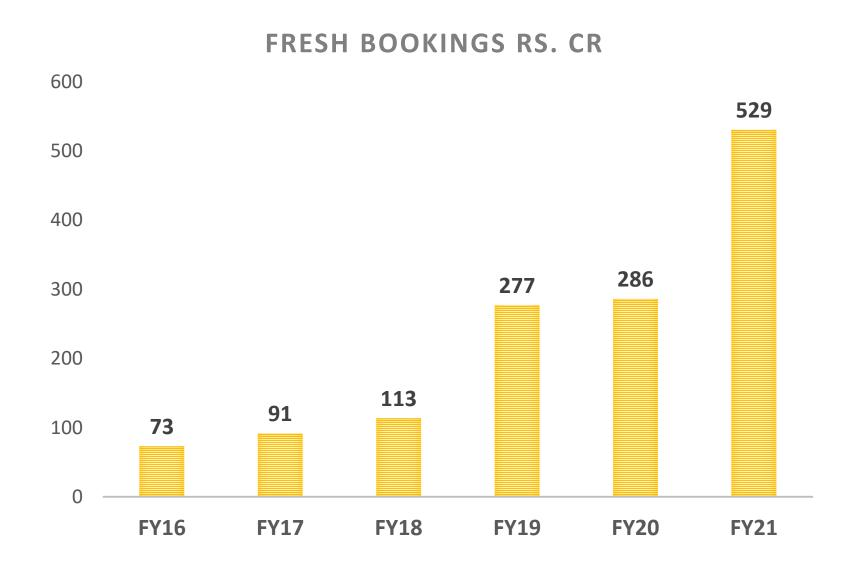


Mr. Prem Prakash Pangotra
Independent Director

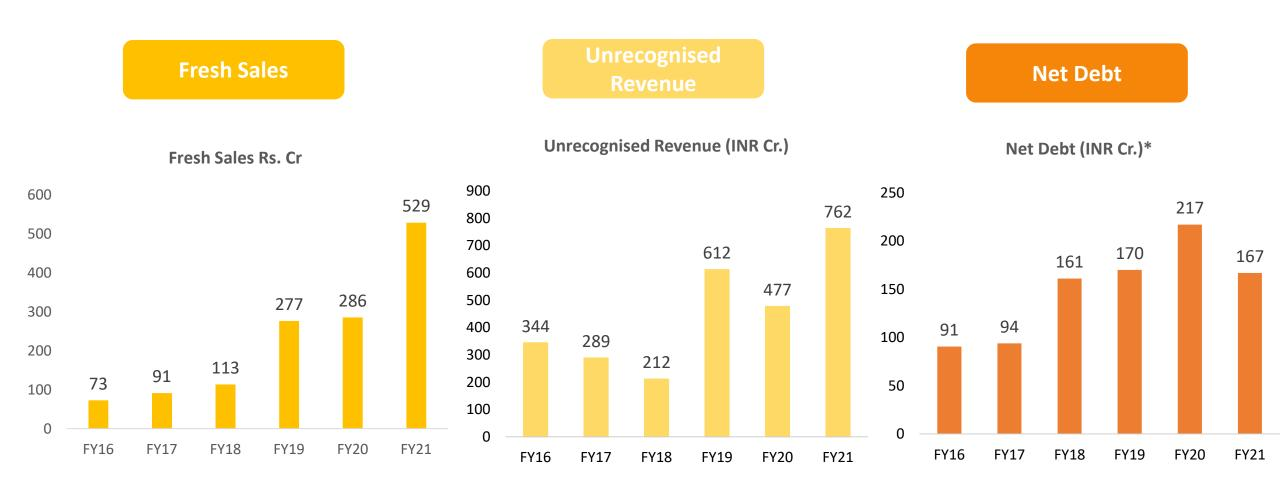
Strategic Pillars of Growth



- **1** Land as Raw Material, no Land Bank. Focus on JD/JV. Focus on Residential projects (low Capex requirement)
- **2** Leverage Arvind's Brand Equity. Focus on end use customer. Expand in mini-metros like Ahmedabad, Bangalore and Pune
- **3** Optimum D/E ratio, Maintain operation efficiency with lower working capital requirements. Lean organization structure with outsourcing of non-core.
- Focus on end-consumption. Steady and cautious geographical expansion with reasonable critical mass. Conservative Legal and Technical Due diligence
- 5 Set industry benchmark in Product design and innovation. Partner with best in class agencies. Use technology for best in class customer experience



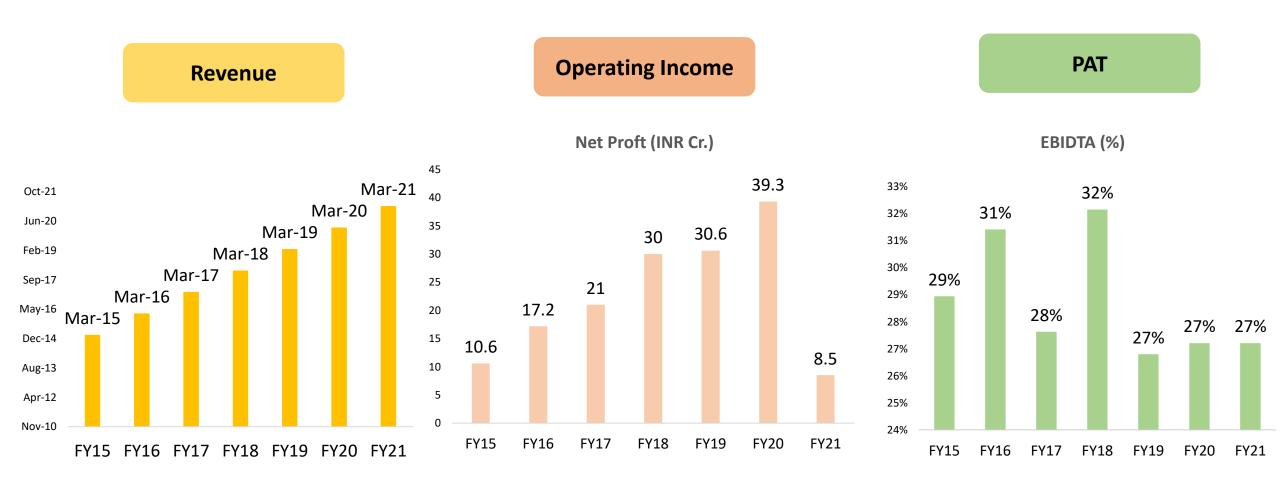
CAGR 49%



^{*} Net Debt does not include OCD of Rs. 29 Cr issued to HDFC (15 years tenure) under strategic partnership

Financial Snapshot

ACVIND SMACTSPACES



• Financial performance is based on applicable accounting standards wherein the revenue recognition is based on transfer of control with Project completion and satisfaction of performance obligation.

Awards & Recognition

ACVIOD SMACTSPACES























Infrastructure, Mumbai

Design
Project of
the Year

9th Realty Plus Conclave &
Excellence Awards







ACVIND SMACTSPACES

Awards & Accolades 2021





Thank You

Arvind smartspaces

Arvind SmartSpaces Ltd

(CIN: L45201GJ2008PLC055771)

Registered & Corporate Office:

24, Govt. Servant's Society,

Adj. Municipal Market,

C. G. Road, Ahmedabad- 380009

Tel: +91 79 68267000

www.arvindsmartspaces.com

Investor Relations:

Ankit Jain

Chief Financial Officer

Email: ankit.jain@arvind.in

Prakash Makwana

Company Secretary

Email: prakash.makwana@arvind.in

Jagdish Dalal

Investor Relations

Email: jagdish.dalal@arvind.in

Disclaimer:

The information in this presentation contains certain forward-looking statements. These include statements regarding outlook on future development schedules, business plans and expectations of Capital expenditures. These statements are based on current expectations that involve a Number of risks and uncertainties which could cause actual results to differ from those anticipated by the Company.