

www.arvindsmartspaces.com

28th May, 2021

To,

BSE Limited

Listing Dept. / Dept. of Corporate Services, Phiroze Jeejeebhoy Towers, Dalal Street, Mumbai - 400 001.

Symbol: ARVSMART

Bandra (E), Mumbai - 400 051.

National Stock Exchange of India Limited Listing Dept., Exchange Plaza, 5th Floor,

Plot No. C/1, G. Block, Bandra-Kurla Complex,

Security Code: 539301
Security ID : ARVSMART

Dear Sir,

Sub: Investor Update / Investor Presentation for Q4 FY 2020-21

We are attaching herewith the Information Update / Investor Presentation for the quarter and year ended on 31st March, 2021.

To,

You are requested to take note of the above and bring this to the notice of all concerned.

Thanking you,

Yours faithfully,

For Arvind SmartSpaces Limited

PRAKASH BHOGIBHAI MAKWANA

Digitally signed by PRAKASH BHOGIBHAI MAKWANA Dht: c=lh, o=Personal, postalCode=380054, st=GUJARAT, serialNumber=f671636d730236e613037267 0ca72fed14ae5a679f1a6cdd0d5b8f5cff02050, o=n2PAKASH BHOGIBHAI MAKWANA Date: 2021.05.28 12:14:09+05'30'

Prakash Makwana Company Secretary

Arvind SmartSpaces Limited

Regd. Office: 24, Government Servant Society,

Near Municipal Market, Off C. G. Road, Navrangpura, Ahmedabad, 3800 009, India Tel.: +91 79 68267000 Fax.: +91 79 68267021

CIN: L45201GJ2008PLC055771

Arvind SmartSpaces Information Update – Q4FY21



Fresh Sales

- Highest ever Fresh Sales Q4FY21 Rs. 207 Cr vs Rs. 149 Cr last year (39% Growth)
- Highest ever Fresh Sales FY21 Rs. 529 Cr vs Rs. 286 Cr last year (85% Growth)

Unrecognised Sales

• Rs. 762 Cr as on March 31, 2021 vs Rs. 477 Cr as on March 31, 2020

Sales and New Launches during the year

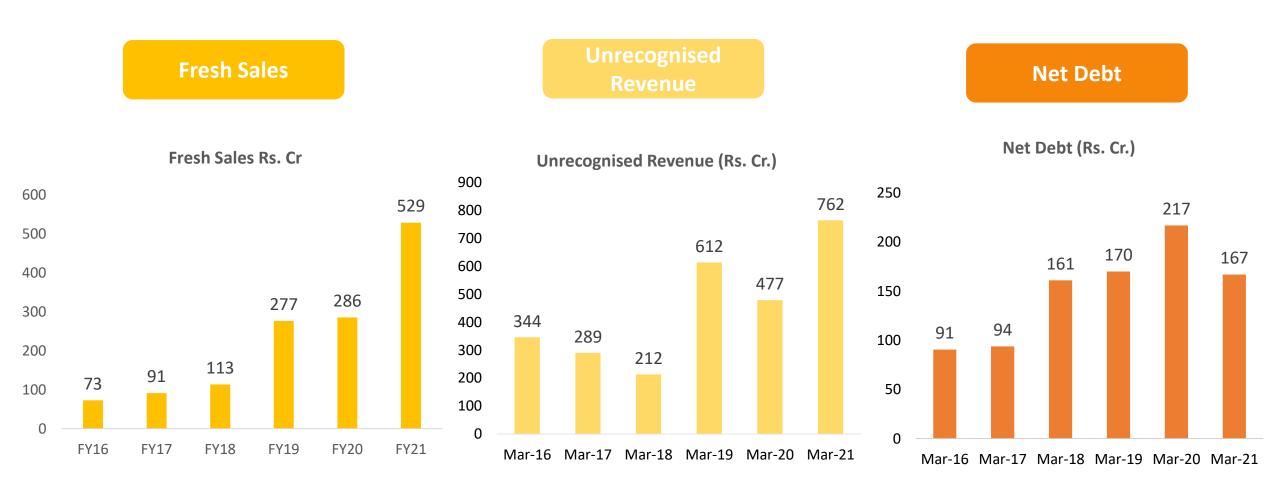
- Strong Sales momentum continues back to back on quarter on quarter basis
- Forreste total 13.1 lacs sq ft area added with Phase 2 and Phase 3
- High Grove (earlier Beyond Five) relaunched with freshness hit the market consisting of **58 lacs sq ft** area
- Bel Air high rise apartment project launched with an area of 4.7 lacs sq ft

Collections

- Strong collections ~Rs. 133 Cr during Q4FY21
- Collections for the year Rs. 326 Cr

Debt

- Consolidated Net debt as on Mar 31, 2021 is **Rs. 167 Cr** (vs Mar 2020 Rs. 217 Cr)
 - Comparable Net debt is **Rs. 122 Cr** after adjusting for New capital investment
- Net D/E ratio stands at on Mar 0.56 (comparable 0.41) vs 0.75 as on March 2020



^{*} Net Debt does not include OCD of Rs. 29 Cr issued to HDFC (15 years tenure) under strategic partnership

Project Completion

• Till date completed and handed over 10 projects measuring total developed area of **3.8 Million** sqft (Alcove, Megatrade, Parishkaar, Trade square, Expansia, Citadel, Sporcia, Megapark, Megaestate and Skylands)

Ongoing Projects

• Currently, executing 9 projects in Ahmedabad, Bengaluru and Pune measuring **14.2 Million** sq ft of developable area (Uplands One, Beyond Five, Oasis, Aavishkaar, Elan, The Edge, Forreste, Uplands Two and Belair)

Financial performance vs Fresh Sales

- Financial performance is based on applicable accounting standards wherein the revenue recognition is based on transfer of control with Project completion and satisfaction of performance obligation.
- Despite witnessing strong Sales momentum in fresh bookings, the same does not reflect in Financial performance due to a lag between the two.

Revenue

Rs. 64 Cr during Q4 FY21 as against Rs. 135 Cr in Q4FY20

Revenue down by **52%** Y-o-Y

EBITDA

Rs. 15 Cr during Q4 FY21 as against Rs. 28 Cr in Q4FY20

EBITDA margin at 23% vs 21% LY

PBT

Rs. 9.4 Cr during Q4 FY21 as against Rs. 22 Cr in Q4FY20

PBT down by **57%** Y-o-Y

PAT

Rs. 6.6 Cr during Q4 FY21 as against Rs. 14.7 Cr in Q4FY20

PAT down by **55%** Y-o-Y

Awards & Accolades





Strategic Initiatives

Focus on Horizontal Development

Long term value creation

Low investment in construction

Less Operating leverage

Brand Equity

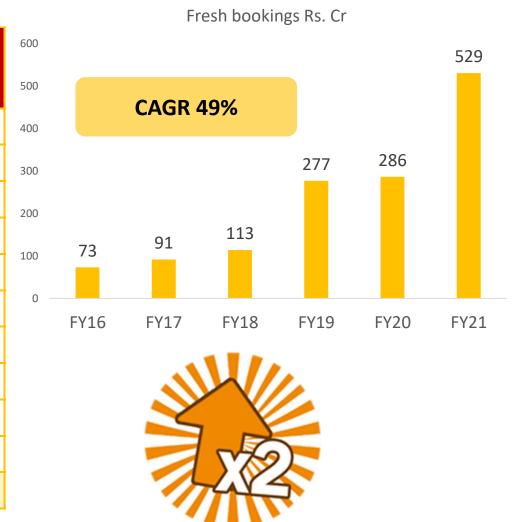
Steps taken

- Successful New launches
 - Forreste, 135 acre township with state of art villas with potential topline of Rs. 500 – 600 Cr
 - Phase 1 and 2 sold successfully
 - High Grove, a project measuring approx. ~ 5.8 mil sq ft launched
 - Land acquisition completed ~60% for the new project in Bangalore under strategic partnership with HDFC
- Clear focus on execution and completion of existing projects to recover time lost during Covid-19
- Present in all three segments of horizontal development; luxury, mid-priced and affordable with large land parcels in each segment
- Clear focus on optimizing media mix and project promotions significantly optimized expenses and achieved higher efficiency and sales
- Consolidated the Brand 'Arvind' and built further on the success of Uplands

Capital Infusion

- 2016 Preferential capital infusion by Promoters Rs. 51 Cr
- 2018 Preferential capital infusion by Promoters Rs. 53 Cr
- 2021 Preferential capital infusion by MD & CEO Rs. 29 Cr (In process)

Project wise	FY20	FY21
	Rs. Cr	Rs. Cr
Uplands	42	105
High Grove	(3)	131
Forreste	107	115
Skylands	41	68
Belair	-	51
Oasis	33	28
The Edge	27	9
Aavishkaar	11	12
Elan	10	3
Other Completed Projects	17	7
Total	286	529



Fresh Bookings – Q4 FY21

Project wise	Q4FY20	Q4FY21
Project wise	Rs. Cr	Rs. Cr
Uplands	21	80
High Grove	-	22
Forreste	107	32
Skylands	2	26
Belair	-	17
Oasis	9	13
The Edge	9	3
Aavishkaar	(1)	4
Elan	1	6
Other Completed Projects	1	4
Total	149	207

Q4FY21

Particulars	Q4 FY21 (Rs. Cr)				
Fai ticulai S	PY	CY	Growth %		
Revenue	135.3	64.5	-52%		
EBITDA	28.0	14.9			
EBITDA %	21%	23%			
Finance Cost	6.2	6.4			
PBT	22.0	9.4			
PBT %	16%	15%			
PAT	14.7	6.6	-55%		
PAT %	11%	10%			

FY21

Particulars	FY21 (Rs. Cr)				
Particulars	PY	CY	Growth %		
Revenue	299.5	149.3	-50%		
EBITDA	88.8	40.6			
EBITDA %	30%	27%			
Finance Cost	24.3	26.9			
PBT	65.4	14.5			
PBT %	22%	10%			
PAT	39.3	8.7	-78%		
PAT %	13%	6%			

Revenue recognition during Q4FY21 is mainly Skylands Rs. 25 Cr, Uplands Rs. 28 Cr, Sporcia 4.8 Cr, Expansia 1.3 Cr, Forreste DM Rs. 2.2 Cr and Megestate Rs. 0.5 Cr. Q4FY20 Revenue Recognition mainly relates to Skylands and Uplands.

Financial performance is based on Project completion method as per applicable Accounting Standards. However, there is strong momentum in Sales with fresh bookings and healthy pipeline.

Liabilities

Amount in Rs. Cr	As on	As on	
Amount in Rs. Ci	Mar 31, 2020	Mar 31, 2021	
Equity and liabilities			
Share Capital	35.6	35.6	
Reserves and Surplus	253.3	275.8	
Shareholders Funds	288.8	311.4	
Non-Controlling	15.8	38.7	
Non Current Liabilities	75.2	166.8	
Current Liabilities	417.8	408.9	
Total	797.6	925.7	

Assets

Amount in Rs. Cr	As on	As on	
Amount in Ns. Ci	Mar 31, 2020	Mar 31, 2021	
ASSETS			
Fixed Assets	29.2	39.4	
Non-Current Financial	65.2	67.6	
Inventories	662.8	703.3	
Current Assets	40.4	115.3	
Total	797.6	925.7	

• Gross Debt as on Mar 31, 2020 stood at Rs. 218 Cr and as on Mar 31, 2021 at Rs. 177 Cr; does not include OCD Rs. 29 Cr issued to HDFC

Debt Profile and Lenders

Amount in Rs. Cr	31-March-2020	31-Dec-2020	31-Mar-2021
Gross Debt	218	203	177
Net Debt	217	197	167
Net Debt to Equity	0.75	0.68	0.56
Capital usage	-	20	45
Effective Working Capital Debt	217	177	122
Effective Working Capital Debt to Equity	0.75	0.61	0.41

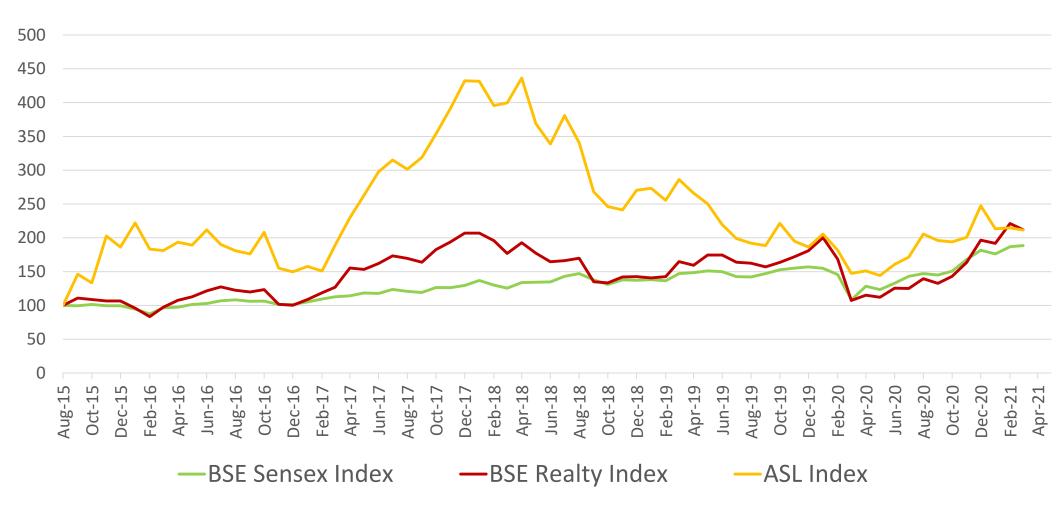
- Effective Working capital Debt comes down by Rs. 95 Cr in a year (44% reduction)
- The above statement does not include OCD of Rs. 29 Cr issued to HDFC (15 years tenure) for joint project in Bangalore
- Out of Rs. 177 Cr Gross Debt Rs. 25 Cr is due within a year and Rs. 152 Cr more than one year

Lenders

HDFC Ltd., SBM Bank India Ltd., Arka Fincap Ltd., TATA Capital Financial Services Ltd. and Bajaj Finance Ltd.

Performance of Scrip (since Listing)

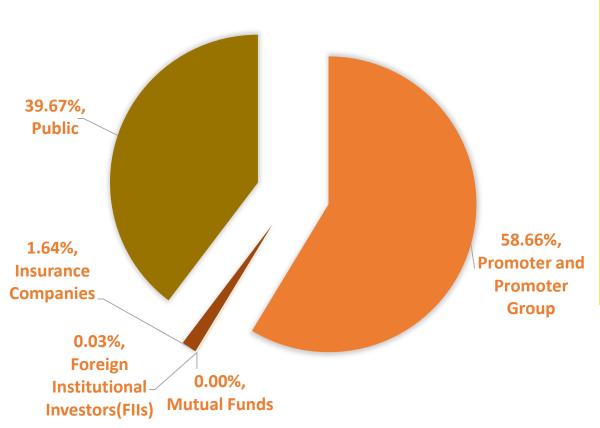




Note:

Closing levels of Sensex and Realty Index as on Aug 31, 2015 was 26,283 and 1,261 respectively, the same have been indexed to 100. For Arvind SmartSpaces Limited, the Listed closing price as on Aug 31, 2015 of Rs. 45.85 is indexed to 100.

Shareholding Pattern (%)



Category	31-Mar-2020	31-Dec-2021	31-Mar-2021
Promoter and Promoter Group	59.06%	58.66%	58.66%
Foreign Institutional Investors(FIIs)	0.03%	0.03%	0.03%
Mutual Funds	1.61%	0.00%	0.00%
Insurance Companies	3.82%	3.73%	1.64%
Public	35.48%	37.58%	39.67%


Number of Shareholders as on Mar 31, 2021: 115,639

Completed Projects

















Ongoing Projects

















Quarterly Synopsis

Residential Projects	Area Booked in Q4FY21	Units Booked in Q4 FY21	Sales Value for Q4 FY21	Amount Collected in Q4 FY21	Revenue Recognized in Q4 FY21
	(sq ft.)	(nos.)	(Rs. Lac)	(Rs. Lac)	(Rs. Lac)
Skylands	42,962	37	2,611	2,627	2,545
Uplands ONE	1,42,492	15	3,985	2,665	2,779
Oasis	22,300	18	1,283	1,290	-
Aavishkaar	16,735	18	396	269	-
Elan	5,617	6	586	179	-
The Edge	4,641	3	255	24	-
Forreste^	1,70,298	20	3,160	2,315	220
Uplands Two	1,97,187	7	4,076	652	-
Belair	32,242	23	1,711	489	-
Highgrove	5,35,905	37	2,244	2,174	-
Sporcia	10,118	8	519	572	478
Megapark	-	-	-	-	66
Megaestate	-	-	-	45	54
Megatrade	-	(2)	(30)	22	23
Expansia	(1,884)	(1)	(118)	9	134
Alcove	-	-	-	-	-
Total	11,78,613	189	20,675	13,332	6,299

[^]Forreste Revenue recognition for Arvind SmartSpaces would be equivalent to DM Fees only.

Yearly Synopsis

Residential Projects	Area Booked in FY21	Units Booked Sales Value in FY21 for FY21		Booked Units Booked Sales Value Collecte FY21 in FY21 for FY21		Amount Collected in FY21	Revenue Recognized in FY21
	(sq ft.)	(nos.)	(Rs. Lac)	(Rs. Lac)	(Rs. Lac)		
Skylands	1,14,572	98	6,826	6,998	7,410		
Uplands ONE	2,41,821	22	5,225	5,842	5,576		
Oasis	50,538	42	2,817	3,731	-		
Aavishkaar	46,700	49	1,199	1,304	-		
Elan	1,121	2	271	272	-		
The Edge	17,113	17	949	269	-		
Forreste^	5,47,275	87	11,458	5,178	488		
Uplands Two	2,90,793	10	5,303	2,124	-		
Belair	94,886	67	5,112	798	-		
Highgrove	14,60,503	264	13,092	4,893	-		
Sporcia	11,446	9	639	601	616		
Megapark	(11,565)	(1)	(69)	117	192		
Megaestate	-	-	-	158	173		
Megatrade	-	(1)	(7)	36	23		
Expansia	-	-	-	141	134		
Alcove	-	1	113	113	113		
Total	28,65,204	666	52,929	32,577	14,725		

^{*}Forreste Revenue for Arvind SmartSpaces it would be equivalent to DM Fees only.

Projects till Date - Synopsis



Geography	Project	Completion (%)	Saleable Area (sq. ft.)	Area Sold to date (sq. ft.)	Inventory (sq. ft.)	Booking Value (INR Cr)	Revenue Recognized (INR Cr)	Realization (INR/sq. ft.)
	HighGrove	10	5,800,589	1,586,665	4,213,924	140	-	881
	Uplands	90	3,192,901	2,667,730	525,172	418	246	1,566
	Uplands Two	10	1,112,742	328,653	784,089	63	-	1,903
	Forreste**	15	2,202,295	1,710,060	492,235	222	6	1,297
	Aavishkaar	70	5,45,524	268,651	276,873	70	-	2,592
Ahmedabad	Alcove	100	1,032,660	984,150	48,510	25	25	251
	Megapark	100	501,222	449,919	51,303	26	25	574
	Parishkaar	100	915,809	915,809	-	254	254	2,776
	Citadel	100	101,859	101,859	-	55	55	5,407
	Megatrade	100	82,526	72,318	10,208	29	29	4,075
	Megaestate	100	59,180	23,115	36,065	7	7	3,228
	Oasis	55	547,428	322,916	224,512	165	-	5,097
	Sporcia	100	501,265	496,165	5,100	232	231	4,686
Bengaluru	Skylands	100	491,111	397,155	93,956	208	183	5,241
Deligalulu	Edge	30	168,224	58,906	109,318	37	-	6,257
	Expansia	100	140,276	138,384	1,892	74	74	5,337
	BelAir	35	469,620	94,886	374,734	51		5,388
Pune	Elan	25	134,952	26,976	107,976	21	-	7,901
	TOTAL		18,000,184	10,644,317	7,355,867	2,097	1,135	

^{**}Forreste Revenue recognition for Arvind SmartSpaces would be equivalent to DM Fees only.

Unsold Inventory

	Inventory (sq. ft.)
Inventory from Existing Projects	7,355,867
Additional acquired pipeline	702,187
Acquisition under process	430,373
Total Inventory	8,488,427

^{**}Forreste Revenue recognition for Arvind SmartSpaces would be equivalent to DM Fees only.

Projects



Uplands

Location: Nasmed Village, Gandhi Nagar

Product: Premium golf based township

Project Size: 180 Villas (Phase I)

Deal Structure: Joint Development

Architect: Woods Bagot

Features: 9 Hole Executive Golf Course

3 Clubs (Golf Square,

Zen Square, Fun Square)

Premium Concierge Services

Disney® themed kids bedroom

Personal Swimming Pool, Gym,

Home Theatre - Optional



Uplands












Uplands






Uplands ClubHouse









Uplands ClubHouse











Skylands

Location: Jakkur Road,

Shivanahalii, Bengaluru

Product: High rise Residential Apartments

Project Size: 417 Units

Deal Structure: Outright Purchase

Architect: Apurva Amin

Features: Sky lounge on terrace

Jogging track on terrace

Open café on terrace

Star gazing deck on terrace Club House with Indoor & Outdoor Sports Amenities



Skylands











Aavishkaar

Location : Naroda Road, Ahmedabad

Product : Affordable Residential Apartments

Project Size : 574 Units

Deal Structure : Development Agreement

Rera Number : PR/GJ/AHMEDABAD/AHMEDABAD

CITY/AUDA/RAA02798/A1R/110219

Architect : Vitan (Jagrut & Partners LLP)


Features : Gated community & CCTV camera

Central Landscape area Outdoor & Indoor Gym

Yoga & Multipurpose room


Jogging pathway/track

Children's splash pool & sports facilities



Aavishkaar

Actual Construction Images



Model Flat









Oasis

Location : Tumkur Road, Bengaluru

Product : 2 and 3 BHK Residential Apartments

Project Size : 452 units

Deal Structure : Outright Purchase

Rera Number : PRM/KA/RERA/1251/309/PR/180425/

001543

Architect : Apurva Amin

Features : Aqua Center

Terrace café


Central Landscape Area

Senior Citizen's Nook

Indoor Gym & Steam room

Sports facilities like Cricket pitch,

Basketball post & Badminton



Oasis

Actual Construction Images







BelAir

Arvind smartspaces

Location : New Town Road Yelahanka, Bengaluru

Product : 2, 2.5 &3 BHK Residential Apartments

Project Size : 334 units

Deal Structure : Outright Purchase

Rera Number : PRM/KA/RERA/1251/472/PR/200515/

003406

Features : Cantilevered Sky Club

Vaastu Compliant


Water Management Solutions

Kids Play Area Swimming Pool

Indoor Gym

Smart Amenities – Smart switches, Wifi enabled CCTV, Keyless smartlock, Car

parking with electrical charging point



Belair

Actual Construction Images







Elan

Location : Kothrud Road, Pune

• **Product** : High rise Residential Apartments

• Project Size : 81 Units

Deal Structure : Development Agreement

Rera Number : P52100018613

Features : Landscape Walkway

Club Terrace Café Sitting Outdoor & Indoor Gym

Fully equipped Home Theatre room

State of art Security System

Kids Play Area, Basketball, Splash Pool

CCTV, Intercom Facility



Elan











Arvind smartspaces

The Edge

Location : Tumkur Road, Bengaluru

Product : Commercial & Retail Space

Project Size : 130 Units

Deal Structure : Outright Purchase

Rera Number : PRM/KA/RERA/1251/309/PR/190823/

002822

Features: Common Conference Room


Theatre/Auditorium

Modern Cafetaria


Gymnasium

CCTV, Intercom Facility

Parking & Automatic Elevators



The Edge







Highgrove

Location : Moti Devti, Sanand, Ahmedabad

Product : Weekend Homes - Plots

Project Size : 814 Units

Deal Structure : Joint Development

Architect: : Woods Bagot

Features : 9 Hole Executive Golf Course

Clubhouse powered by

SMAAASH, which is perfected by

Sachin Tendulkar

Bowling Alley


Golf Promenade

Ahmedabad's biggest shallow

water lily pond spread over 3 acres



Highgrove







Forreste

Arvind smartspaces

Location : Racharda Khatraj Road, Ahmedabad

Product : Premium Land Oriented Villa Scheme

Project Size : 250+ Units

Deal Structure : DM

Rera Number : PR/GJ/GHANDINAGAR/GHANDINAGAR/

AUDA/RAA06788/A2R/291020

Architect : InHouse

Features : Lounge with Seating & Library

Café & Restaurant

Banquet Hall & Kids Zone

Gymnasium

Multimedia Theatre

Sports amenities like Badminton,

Tennis & Basketball Court, Skating Rink



Forreste











About the Company

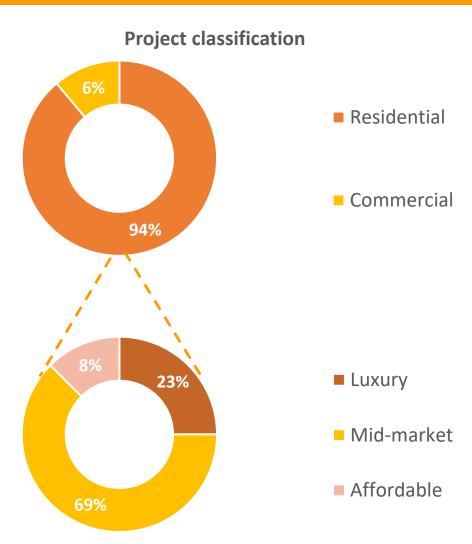


Overview | Arvind Smartspaces

Company profile

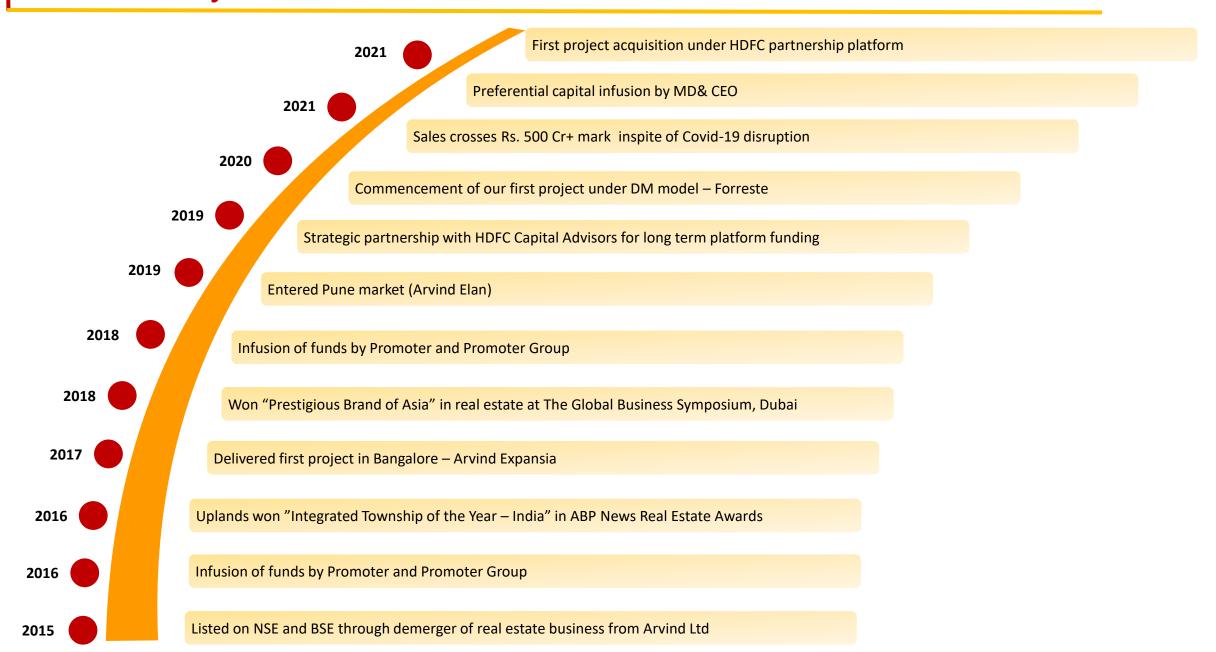
Ongoing and upcoming projects

- One of the fastest growing real estate developer in the listed space
- Ahmedabad-based real estate developer, commenced operations in 2009
- Operates largely in Ahmedabad and Bangalore, has forayed into Pune
- Experienced in diverse real estate products such as townships, plotting, affordable & mid-priced housing, commercial real estate, industrial shed and luxury villas
- 10 projects delivered till date, aggregating to ~3.8mn sq ft and ~14.2 mn sq
 ft under development across 9 projects
- Strong Financial performance with 5 year CAGR in Topline @ 28% and
 Bottomline @ 30%
- Long Term Credit Rating A- /Stable from India Ratings



The Journey so far





Board of Directors



Mr. Sanjay S. Lalbhai
Chairman & Non-Executive Director
And Promoter



Mr. Kamal Singal *Managing Director & CEO*



Mr. Kulin S. Lalbhai
Non-Executive Director



Mr. Pratul Shroff Independent Director



Ms. Pallavi Vyas
Independent Director

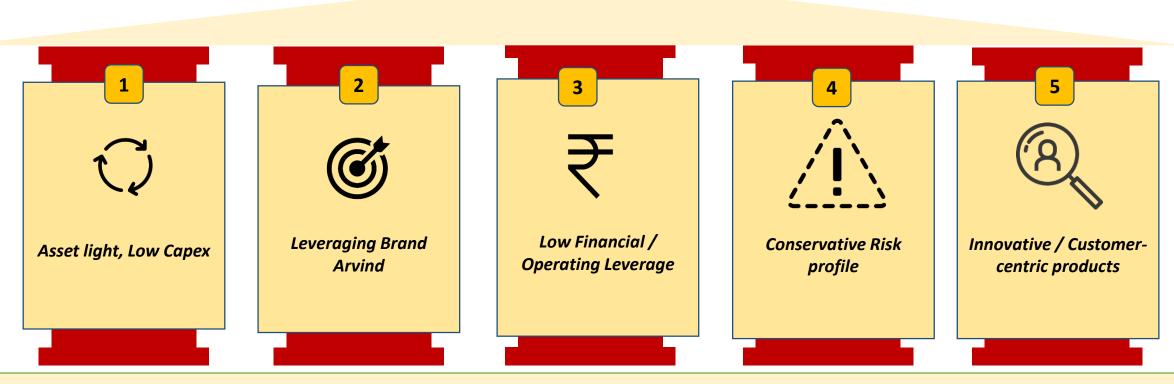


Mr. Nirav Shah
Independent Director

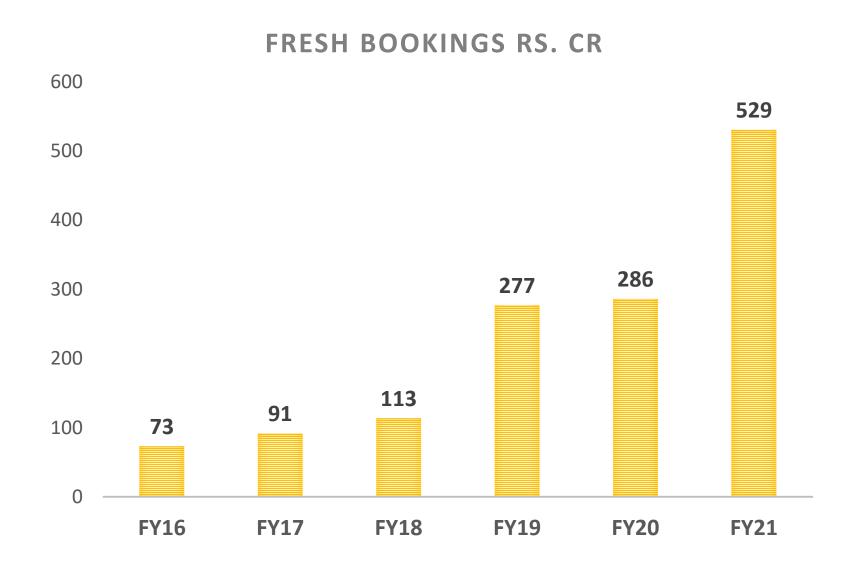


Mr. Prem Prakash Pangotra
Independent Director

Strategic Pillars of Growth

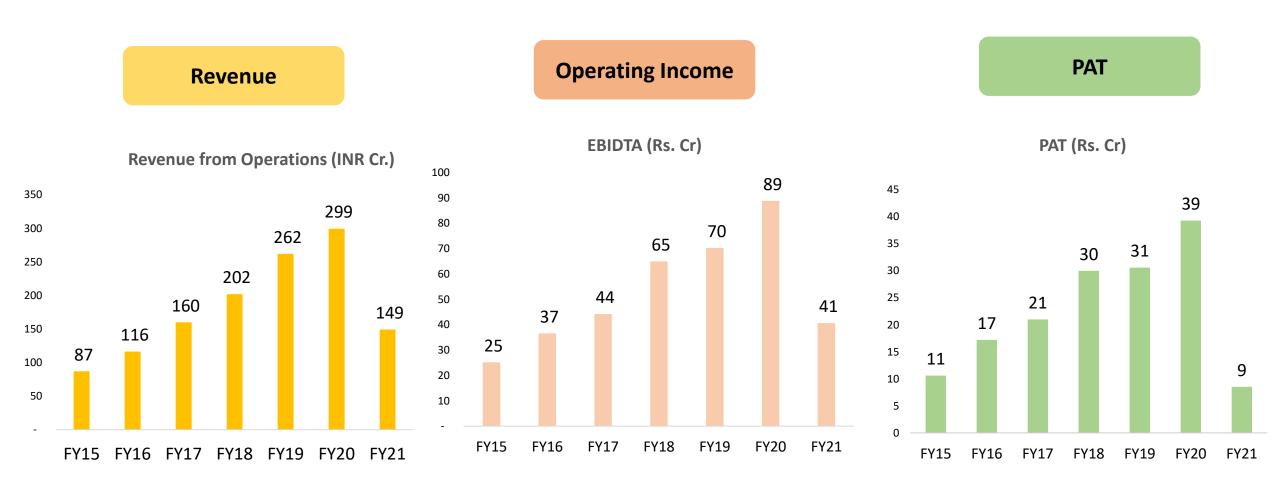


- **1** Land as Raw Material, no Land Bank. Focus on JD/JV. Focus on Residential projects (low Capex requirement)
- **2** Leverage Arvind's Brand Equity. Focus on end use customer. Expand in mini-metros like Ahmedabad, Bangalore and Pune
- **3** Optimum D/E ratio, Maintain operation efficiency with lower working capital requirements. Lean organization structure with outsourcing of non-core.
- Focus on end-consumption. Steady and cautious geographical expansion with reasonable critical mass. Conservative Legal and Technical Due diligence
- 5 Set industry benchmark in Product design and innovation. Partner with best in class agencies. Use technology for best in class customer experience



CAGR 49%

Financial Snapshot



• Financial performance is based on applicable accounting standards wherein the revenue recognition is based on transfer of control with Project completion and satisfaction of performance obligation.

Awards & Recognition

ACVIND SMACTSPACES























Infrastructure, Mumbai









Thank You

Arvind smartspaces

Arvind SmartSpaces Ltd

(CIN: L45201GJ2008PLC055771)

Registered & Corporate Office:

24, Govt. Servant's Society,

Adj. Municipal Market,

C. G. Road, Ahmedabad- 380009

Tel: +91 79 68267000

www.arvindsmartspaces.com

Investor Relations:

Ankit Jain

Chief Financial Officer

Email: ankit.jain@arvind.in

Prakash Makwana

Company Secretary

Email: prakash.makwana@arvind.in

Jagdish Dalal

Investor Relations

Email: jagdish.dalal@arvind.in

Disclaimer:

The information in this presentation contains certain forward-looking statements. These include statements regarding outlook on future development schedules, business plans and expectations of Capital expenditures. These statements are based on current expectations that involve a Number of risks and uncertainties which could cause actual results to differ from those anticipated by the Company.