Registered Office: Maithri " 132, Cathedral Road, Chennai 600 086. India.

Tel: 91 44 2811 2472

URL: www.ranegroup.com

CIN: L35999TN1936PLC002202

Rane Holdings Limited



//Online Submission//

RHL/SE/010/2023-24

May 12, 2023

BSE Limited (BSE)	National Stock Exchange of India Ltd (NSE)
Listing Centre	NEAPS
Scrip Code: 505800	Symbol: RANEHOLDIN

Dear Sir / Madam,

Sub: Outcome of Board Meeting held on May 12, 2023 - under Regulation 30 of SEBI LODR

Ref: Our letters no. RHL/SE/051/2022-23 dated March 30, 2023 and RHL/SE/007/2023-24 dated May 08, 2023

This is to inform that the Board of Directors at their meeting held today, have inter alia, approved:

The audited financial results of the Company for the quarter and year ended March 31, 2023 (standalone & consolidated) (AFR), based on the recommendation of the audit committee at its meeting held earlier today (May 12, 2023). The AFR is enclosed along with the Independent Auditor's Report on results issued by M/s. BSR & Co., Chartered Accountants, Statutory Auditors and a declaration in respect of unmodified opinion on the audited financial results for the year ended March 31, 2023 is enclosed (Regulation 33).

The financial results will be uploaded on the website of the company at www.ranegroup.com (Regulation 46).

- (ii) convening of the 87th Annual General Meeting of the members of the Company to be held on August 04, 2023 (Friday) at 14:00 hrs through Video Conferencing / Other Audio Visual Means (OAVM); and
- (iii) the cut-off date for the purposes of determining eligible shareholders for e-voting shall be July 28, 2023 (Friday).
- (iv) recommended a dividend of **Rs.** 17 /- per equity share on 1,42,77,809 equity shares of Rs.10/- each fully paid up, for the financial year 2022-23, subject to approval of members at the ensuing 87th AGM of the Company. The dividend, if declared by the shareholders will be paid/dispatched on August 11, 2023 (Friday) to the eligible shareholders.





Rane Holdings Limited

Continuation sheet ...

and Board of **Directors** commenced at 13:00 hrs the The meeting of concluded at 13:21 hrs. (IST).

We request you to take the above on record and note the compliance under above referred regulations of SEBI (Listing Obligations and Disclosure Requirements) Regulations, 2015 (SEBI LODR).

Thanking you.

Yours faithfully DIN For Rane Holdings Limited

CATHEDRAL Siva Chandrasekaran Secretary WNAL-609

Encl: a/a

1. Audited financial results (standalone & consolidated) for the quarter & year ended March 31, 2023

2. Independent Auditor's Report (standalone & consolidated) for the quarter & year ended March 31, 2023

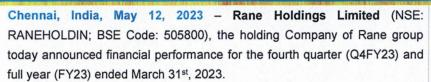
3. Declaration under Reg 33(3)(d) of SEBI LODR

4. Earnings release for the quarter & year ended March 31, 2023



RANE HOLDINGS LIMITED

Q4 FY23 Earnings Release



Consolidated Q4 FY23 Performance

- Total Revenue was ₹948.2 Crore in Q4 FY23 compared to ₹791.9 Crore in Q4 FY22, an increase of 19.7%
- EBITDA stood at ₹114.3 Crore compared to ₹73.9 Crore during Q4 FY22, an increase of 54.6%
- EBITDA Margin at 12.1% for Q4 FY23 against 9.3% in Q4 FY22
- Net Loss stood at ₹8.1 Crore for Q4 FY23 compared to loss ₹12.8 Crore in Q4 FY22

Consolidated FY23 Performance

- Total Revenue was ₹3,537.5 Crore in FY23 compared to ₹2,714.7 Crore in FY22, an increase of 30.3%
- EBITDA stood at ₹348.6 Crore compared to ₹203.1 Crore during FY22, an increase of 71.7%
- EBITDA Margin at 9.9% for FY23 against 7.5% in FY22
- PAT stood at ₹87.3 Crore for FY23 compared to ₹35.1 Crore in FY22, an increase of 149.0%

Corporate Action

 A dividend of ₹ 17 per equity share has been recommended by the Board of Directors on the paid up capital of 1,42,77,809 of ₹10/- each

Group's Operational Performance - Q4 FY23

- Revenue from Indian OE customers grew 10% supported by strong growth across vehicle segments
- Revenues from International customers increased 49% driven by higher off-take across steering, valve train, light metal casting and occupant safety products
- Revenue from Indian aftermarket segment grew 11%
- EBITDA margin increased 272 bps supported by higher volumes and improved operational performance.

MANAGEMENT COMMENT

"Rane Group companies posted strong revenue growth supported by favourable demand environment in India and higher off-take from international customers. Higher volumes and improved operational performance resulted in improved profitability. Though we see slowdown in major global economies, the growth momentum across vehicle segments in India continues to remain strong. We navigate this macro environment scenario cautiously prioritizing operational improvement and cost reduction measures."

- L. Ganesh, Chairman & Managing Director, Rane Holdings Ltd.

BUSINESS HIGHLIGHTS

CONSOLIDATED FINANCIAL PERFORMANCE

Particulars	Q4 FY23	Q4 FY22	YOY%
Total Revenue	948.2	791.9	19.7%
EBITDA	114.3	73.9	54.6%
Margin (%)	12.1%	9.3%	272 bps
PAT	-8.1	-12.8	36.9%

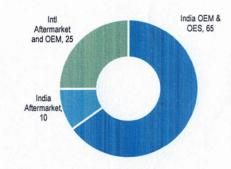
Particulars	FY23	FY22	YOY%
Total Revenue	3,537.5	2,714.7	30.3%
EBITDA	348.6	203.1	71.7%
Margin (%)	9.9%	7.5%	237 bps
PAT	87.3	35.1	149.0%

(In ₹ Crore, unless otherwise mentioned

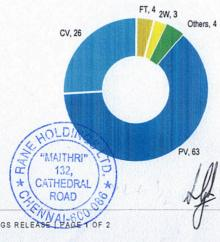
GROUP AGGREGATE SALES

(₹1,847.2 Cr - Q4 FY23)

BY MARKET (%)



BY VEHICLE SEGMENT (%)



CONSOLIDATED STATEMENT OF PROFIT AND LOSS

Particulars Particulars	Q4FY23	Q3FY23	QoQ%	Q4FY22	YoY%	FY23	FY22	YoY%
Revenue from Operations	937.7	874.3	7.3%	783.4	19.7%	3,508.3	2,677.3	31.0%
Other Income	10.6	31.7	-66.6%	8.5	23.9%	29.1	37.4	-22.0%
Total Revenue	948.2	905.9	4.7%	791.9	19.7%	3,537.5	2,714.7	30.3%
Expenses								
-Cost of Material Consumed	515.1	522.1	-1.3%	444.0	16.0%	2,048.8	1,560.4	31%
-Purchase of stock-in-trade	2.0	2.3	-10.5%	4.6	-55.7%	9.1	10.9	-16.7%
-Changes in inventories	23.6	-23.8	199.2%	3.2		-29.2	-63.3	
-Employee Benefit Expense	130.3	137.1	-5.0%	121.9	6.9%	527.2	480.0	9.8%
-Finance Cost	17.1	13.7	24.3%	8.2	109.2%	49.8	34.2	45.8%
-Depreciation & Amortization	39.9	35.6	12.0%	33.4	19.4%	141.7	128.8	10.0%
-Other Expenditure	162.8	158.7	2.6%	144.3	12.9%	633.0	523.7	20.9%
Total Expenses	890.9	845.8	5.3%	759.5	17.3%	3,380.4	2,674.6	4.0%
PBT before share of profit / (loss) of JV & associates	57.4	60.1	-4.6%	32.4	77.1%	157.1	40.1	292.1%
Share of Profit / (loss) of JV and Associate (includes share	-42.8	13.2		-23.3		-0.9	-7.4	
PBT before Exceptional items	14.5	73.3	-80.2%	9.1	60.4%	156.1	32.7	377.5%
Exceptional Item	-11.0	-5.1	-117%	-0.7	-1571%	-18.3	40.9	-144.8%
PBT	3.5	68.2	-94.9%	8.4	-58.4%	137.8	73.6	87.3%
Tax Expense	11.6	16.8	-31.0%	21.2	-45.4%	50.5	38.5	31.1%
PAT	-8.1	51.4	-115.7%	-12.8	36.9%	87.3	35.1	149.0%

KEY BALANCE SHEET ITEMS

Particulars	As at 31.03.2023	As at 31.03.2022
Non-current assets	1,354.68	1,371.71
-Property, Plant and Equipmer	777.42	755.04
-Financial Assets	74.29	111.46
Current assets	1,236.91	1,096.58
- Inventories	436.64	399.95
-Trade receivables	642.18	575.47
-Cash and cash equivalents	47.14	27.15
Total Assets	2,591.59	2,468.29
Shareholders Fund	807.88	776.22
Minority Interest	243.07	229.32
Non-current liabilities	401.91	396.44
-Long-term borrowings	334.78	324.31
Current liabilities	1,138.73	1,066.31
-Short-term borrowings	518.07	452.48
-Trade payables	486.12	499.16
Total Liabilities	1,540.64	1,462.75
Total Equity and Liabilities	2,591.59	2,468.29

(In ₹ Crore, unless otherwise mentioned. The sum of sub-segment amounts may not equal the total amounts due to rounding off)

ABOUT RANE HOLDINGS LIMITED

Rane Holdings Limited (RHL) is the holding company of Rane Group. RHL owns the trademark in Rane and provides a wide range of services to group Companies. These include employee training, development, investor services, business development and information system support.

ABOUT RANE GROUP

Headquartered in Chennai, India, Rane Group is engaged primarily in manufacturing auto components for well over five decades. Rane Group is a preferred supplier to major OEMs in India and abroad. Through its group companies, it provides Steering and Suspension systems, Friction materials, Valve train components, Occupant safety systems, Light metal casting products and Connected mobility solutions. Its products serve a variety of industry segments including Passenger Vehicles, Commercial Vehicles, Farm Tractors, Two-wheelers, Three-wheelers, Railways and Stationary Engines.

IF YOU HAVE ANY QUESTIONS OR REQUIRE FURTHER INFORMATION,

PLEASE FEEL FREE TO CONTACT: INVESTORSERVICES@RANEGROUP.COM OR DIWAKAR FINGLE@IN EY.COM

Certain statements in this document that are not historical facts are forward looking statements. Such forward-looking statements are subject to certain risks and uncertainties like government actions, local political or exploring developments, technologic risks, and many other factors that could cause actual results to differ materially from those contemplated by the relevant forward-looking statements. The Company will not be in any way responsible for any extinor taken based on such statements are subject to certain risks and uncertainties like government actions, local political or exploring developments, technologic risks, and many other factors that could cause actual results to differ materially from those contemplated by the relevant forward-looking statements. The Company will not be in any way responsible for any extinor taken based on such statements are subject to certain risks and uncertainties like government actions, local political or exploring developments, technologic risks, and many other factors that could cause actual results to differ materially from those contemplated by the relevant forward-looking statements. The Company will not be in any way responsible for any extinor taken based on such statements are subject to certain risks and uncertainties like government actions, local political or exploring developments.

98