

February 14, 2023

To, **BSE Limited** Dept. DSC\_CRD Phiroze Jeejeebhoy Towers, **Dalal Street** Mumbai 400 001 BSE Scrip Code: 506222

**National Stock Exchange of India Limited** 

Exchange Plaza, Plot No. C/1, 'G' Block, Bandra- Kurla Complex, Bandra ('E') Mumbai 400 051

NSE Symbol: STYRENIX

**Subject: Investor Presentation** 

Dear Sir,

In continuation to our letter dated February 10, 2023 informing about the earnings call organized by the Company on February 15, 2023, please find attached Investor Presentation relating to the Unaudited Financial Results for the third quarter ended on December 31, 2022.

The same is also being uploaded on the Company's website.

You are requested to kindly take the above information on your records.

Thanking you.

Yours faithfully, For Styrenix Performance Materials Limited

Abhijaat Sinha Head Legal & Company Secretary

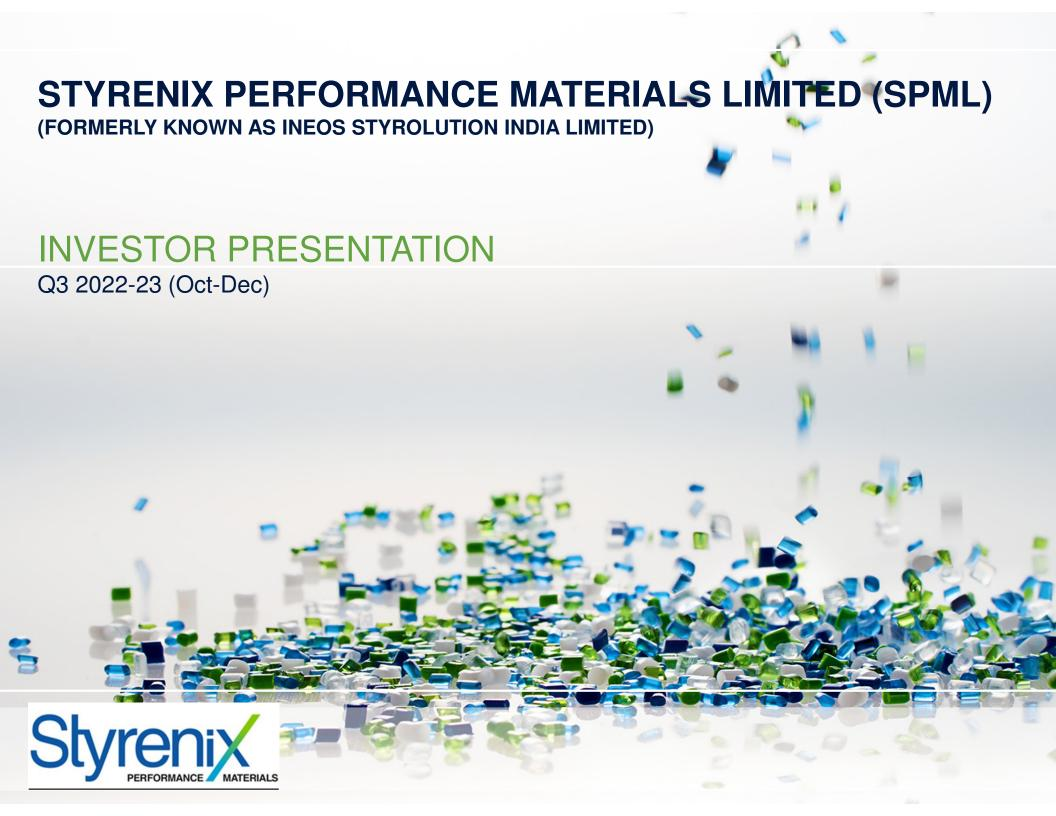
> Styrenix Performance Materials Limited (formerly known as INEOS Styrolution India Ltd.)

> > Registered Office

5th Floor, Ohm House-II, Ohm Business Park, Subhanpura, Vadodara - 390 023, Gujarat, India +91 265-2303201/02 🕓

secshare@styrenix.com

www.styrenix.com CIN: L25200GJ1973PLC002436



# **Disclaimer**

This presentation has been prepared by Styrenix Performance Materials Ltd. (the "Company") solely for your information and may not be taken away, distributed, reproduced, or redistributed or passed on, directly or indirectly, to any other person (whether within or outside your organization or firm) or published in whole or in part, for any purpose by recipients directly or indirectly to any other person. By accessing this presentation, you are agreeing to be bound by the trailing restrictions and to maintain absolute confidentiality regarding the information disclosed in these materials. The Company may alter, modify or otherwise change in any manner the contents of this presentation, without obligation to notify any persons of such change or changes. This presentation and its contents are should not be copied, published, reproduced or disseminated in any manner.

This presentation may contain certain forward-looking statements within the meaning of applicable securities law and regulations. These statements include descriptions regarding the intent, belief or current expectations of the Company or its directors and officers with respect to the results of operations and financial condition of the Company. Such forward-looking statements are not guarantees of future performance and involve risks and uncertainties, and actual results may differ from those in such forward-looking statements as a result of various factors and assumptions which the Company believes to be reasonable in light of its operating experience in recent years. Many factors could cause the actual results, performances, or achievements of the Company to be materially different from any future results, performances, or achievements. Significant factors that could make a difference to the Company's operations include domestic and international economic conditions, changes in government regulations, tax regime and other statutes. In addition, please note that the date of this presentation is mentioned at the beginning of the presentation, and any forward-looking statements contained herein are based on assumptions that we believe to be reasonable as of this date. The Company does not undertake to update any forward-looking statements that may be made from time to time by or on behalf of the Company unless it is required by law.

In no event shall the Company or its directors or management, be responsible to any person or entity for any loss or damage, whether direct, incidental, consequential or otherwise, arising out of access or use or dissemination of information contained in this presentation, including, but not limited to, loss of profits.

Continue...

# **Disclaimer**

No representation, warranty, guarantee or undertaking (express or implied) is made as to, and no reliance should be placed on, the accuracy, completeness or correctness of any information, including any projections, estimates, targets and opinions, contained herein, and no liability whatsoever is accepted as to any errors, omissions or misstatements contained herein and, accordingly, none of the Company, its advisors and representative and any of its or their affiliates, officers, directors, employees or agents, and anyone acting on behalf of such persons accepts any responsibility or liability (in negligence or otherwise) whatsoever arising directly or indirectly from this presentation or its contents or otherwise arising in connection therewith.

Readers must make their own assessment of the relevance, accuracy and adequacy of the information contained in this presentation and must make such independent investigation as they may consider necessary or appropriate for such purpose. Any opinions expressed in this presentation are subject to change without notice and past performance is not indicative of future results. By attending this presentation, you acknowledge that you will be solely responsible for your own assessment of the market and the market position of the Company and that you will conduct your own analysis and be solely responsible for forming your own view of the potential future performance of the Company's business.

This presentation is not for publication or distribution or release in any country where such distribution may lead to a breach of any law or regulatory requirement. The information contained herein does not constitute or form part of an offer or solicitation of an offer to purchase or subscribe for securities for sale. The distribution of this presentation in certain jurisdictions may be restricted by law and persons into whose possession this presentation comes should inform themselves about and observe any such restrictions. None of the Company's securities may be offered or sold in the United States without registration under the U.S. Securities Act of 1933, as amended, except pursuant to an exemption from registration therefrom.

This disclaimer clause and any claims arising out of the use of the information from this presentation shall be governed by the laws of India and only the courts in Vadodara, and no other Courts, shall have jurisdiction over the same. By accessing this presentation, the reader accepts this.

### **Notes**

Segment Information :

Segment reporting in financial results: Based on the "management approach" as defined in Ind AS 108 - 'Operating Segments', the Chief Operating Decision Maker (CODM), as represented by Chairman, Managing Director and CFO, evaluates the Company's performance and allocates resources based on an analysis of various performance indicators by business segments. The accounting principles used in the preparation of these financial results are consistently applied to record revenue and expenditure in individual segment.

# **Styrenix Performance Materials Limited**

# Unmatched in a growing industry

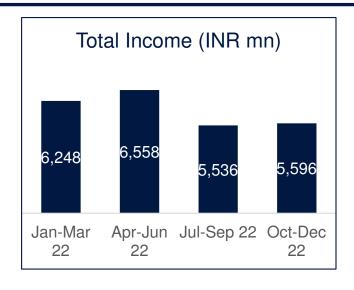
#### India's Market Leader in ABS plastics and leading player for Polystyrene

- An experienced leader with unmatched background in styrenics plastics
- No.1 producer of ABS (Absolac®) and SAN (Absolan®) in India, serving a well-diversified range of attractive applications
- Long-established relationships with Tier 1 customers in attractive markets
  on a stable growth trajectory
- Well-located assets with global safety standards and a strong safety record
- Technology leader with strong R&D capabilities
- Capability for further capacity expansions
- Profitability with a very robust balance sheet

# **About Styrenix Performance Materials Limited**

Styrenix Performance Materials Limited is leading producer of Styrenics resin in India.







# Our products: ABS and SAN



# ABSOLAC® Acrylonitrile butadiene styrene (ABS) plastics resin

- Aesthetic, colorful surfaces and excellent paintability
- Easy processing, good impact strength and heat resistance, high adhesion strength required for electroplating, good mechanical strength and chemical resistance.
- Applications include automotive exterior (radiator grilles, light housing, spoiler), helmets and automotive interior, housing for electronic devices, household applications, office equipment.



#### ABSOLAN® Styrene acrylonitrile (SAN) plastics resin

- Well balanced property profile ranging from excellent transparency and good chemical resistance to high stiffness, and good dimensional stability.
- Applications include industrial goods, stationery, electrical appliances, household applications and cosmetic jars.

# Our products: Polystyrene



#### STYRENIX® PS General Purpose Polystyrene (GPPS)

- Transparent polymers suitable for injection molding and extrusion applications.
- Uses for these products vary from food service and food packaging to refrigerator components, healthcare and diagnostic and lab ware as well as XPS insulation.
- Also ideal for toys, cases, hangers, plastic cups, IT equipment, jewel boxes, disposable medical products, bath accessories and garden equipments.



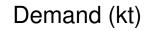
#### STYRENIX® PS-High Impact Polystyrene (HIPS)

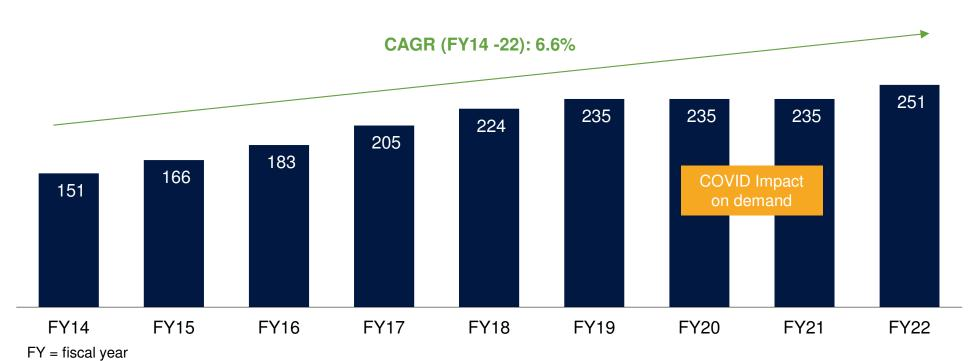
- Impact modified polystyrene resins
- Robust grades for a variety of customer's needs including Electronic goods housings, Refrigerator liners and parts, Toys and Stationary products, household items, Food packaging products like cups, dishes, containers, yogurt bottles etc..

# **Product Segments** and Applications

FY22 Net Sales % **Product End Use Application examples**  Automobile Household ABS - Absolac® Consumer **Electronics Brand**  Toys, Sports & Specialties Others Approx. 70% Household Consumer SAN - Absolan® **Electronics**  Packaging **Brand**  Toys and General Injection Moulding Household Polystyrene (PS) **GPPS** Consumer **Electronics**  Packaging Approx. 30% Construction Industrial (Injection) Molding) **HIPS** Healthcare & Others

# ABS demand on a growth trajectory





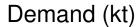
#### **ABS India market share estimates:**

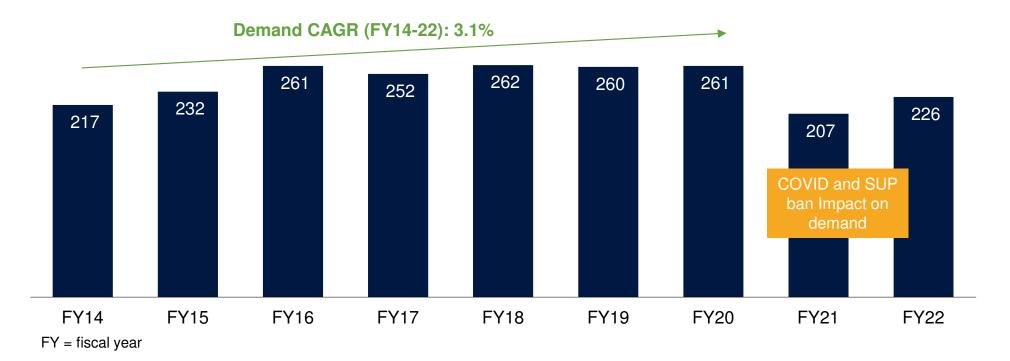
Styrenix Performance Materials Limited 25-35%

Domestic Competitor 15-25%

Imports 40-50%

# PS demand on a growth trajectory





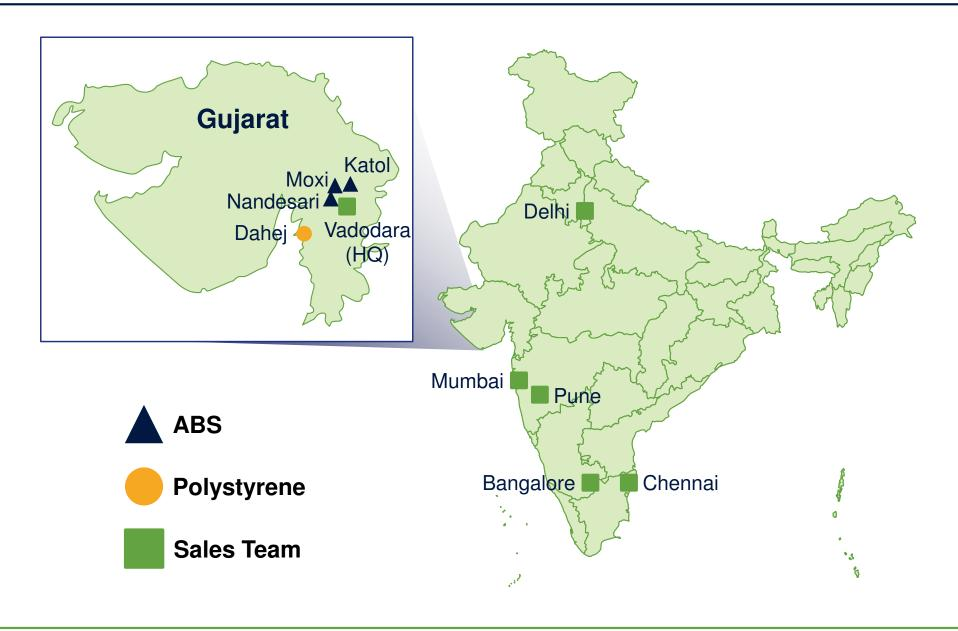
#### **PS India market share estimates:**

Styrenix Performance Materials Limited Approx. 20%


Domestic Competitors 60-70%

Imports Approx. 10%

# **India Footprint**



# Strong Footprint of Manufacturing Facilities in India



- Global standards of safety, health & environmental norms; strong safety record
- Well established site infrastructure and located in rich industrial corridors with good access to utilities and other infrastructure.
- Further capacity expansion options identified

# State of the Art Research & Development (R&D) Center

#### at Moxi

#### Moxi Color Excellence and R&D center

Established in 1996

Supports **process** optimization, **coloring**, **application** and **new product** development, **customer relations** and core **R&D** programs.



- Unique product innovation capabilities with world class color excellence center (> 800 colors)
- Continuous interaction with customers to understand performance needs as basis for **formulating new grades** in our state of the art R&D Centre.
- On spot color confirmation with customer requirement
- Committed to maintain highest quality & performance standards of our products.

# **Financial** review

#### Quarter & Nine months Ended Dec 2022 results highlights

(Unit : INR Mn except EPS)

Particulars	Oct-Dec 22	Jul-Sep 22	Oct-Dec 21	% vs Jul-Sep 22	% vs Oct-Dec 21
Sales revenue	5,572	5,500	5,119	-1%	9%
Other income	24	36	16	-32%	50%
Cost of goods sold	4,320	4,315	3,199	0%	35%
Other expenses	764	788	1,093	-3%	-30%
Profit before Depreciation, Interest and Tax	512	433	843	18%	-39%
Depreciation & amortization	95	95	94	-1%	0%
Finance Cost	13	13	14	-3%	-8%
Profit / (loss) before tax	404	324	734	25%	-45%
Profit / (loss) after tax	302	236	474	28%	-36%
Other comprehensive income	3	2	5	51%	-40%
Total comprehensive income	305	238	479	28%	-36%
EPS (Rs.)	17.2	13.4	27.0	28%	-36%

Apr-Dec 22	Apr-Dec 21	%
17,570	15,551	13%
121	130	-6%
13,163	9,771	35%
2,317	2,441	-5%
2,211	3,468	-36%
284	282	1%
40	61	-35%
1,887	3,125	-40%
1,406	2,235	-37%
5	0	1330%
1,411	2,235	-37%
79.9	127.1	-37%

# Segment revenue & results

### Quarter & Nine months Ended Dec 2022 results highlights

(Unit: INR Mn)

	Quarterly				
Particulars	Oct-Dec 22	Jul-Sep 22	Oct-Dec 21	% vs Jul- Sep 22	% vs Oct- Dec 21
1. Segment revenue					
(Revenue from operations)					
(a) Specialties	3,794	4,062	3,866	-7%	-2%
(b) Polystyrene	1,778	1,438	1,253	24%	42%
Total	5,572	5,500	5,119	1%	9%
2. Segment results					
(Segment profit before interest and tax)					
(a) Specialties	300	343	565	-12%	-47%
(b) Polystyrene	115	17	184	564%	-38%
Total segment profit before interest and tax	415	360	749	15%	-45%
(i) Interest expense	(13)	(13)	(14)	-3%	8%
(ii) Interest income	15	8	8	72%	84%
(iii) Other unallocable expenditure (Net of income)	(12)	(31)	(8)	61%	-46%
Profit before tax	404	324	734	25%	-45%

YTD			
Apr-Dec 22	Apr-Dec 21	% vs Apr- Dec 21	
11,905	10,829	10%	
5,665	4,722	20%	
17,570	15,551	13%	
1,344	2,325	-42%	
639	816	-22%	
1,983	3,140	-37%	
(40)	(61)	-35%	
36	58	-38%	
(91)	(12)	-636%	
1,887	3,125	-40%	

# Segment assets & liabilities

### Quarter & Nine months Ended Dec 2022 results highlights

(Unit: INR Mn)

	Quarterly				
Particulars	Oct-Dec 22	Jul-Sep 22	Oct-Dec 21	% vs Jul- Sep 22	% vs Oct- Dec 21
Segment assets					
(a) Specialties	7,709	8,256	8,083	-7%	-5%
(b) Polystyrene	2,356	1,974	1,415	19%	66%
(c) Unallocated	1,502	898	816	67%	84%
Total segment assets	11,567	11,128	10,314	4%	12%
Segment liabilities					
(a) Specialties	2,169	2,089	1,835	4%	18%
(b) Polystyrene	1,093	986	753	11%	45%
(c) Unallocated	176	229	156	-23%	13%
Total segment liabilites	3,438	3,304	2,744	4%	25%

YTD			
Apr-Dec 22	Apr-Dec 21	% vs Apr- Dec 21	
7,709	8,083	-5%	
2,356	1,415	66%	
1,502	816	84%	
11,567	10,314	12%	
2,169	1,835	18%	
1,093	753	45%	
176	156	13%	
3,438	2,744	25%	

# Outlook 2023

- We expect that the initiatives by Government such as Production Linked Incentive schemes,
   Atmanirbhar Bharat initiative and Capex investment in infrastructure will support overall economic growth
- Styrenix is working towards :
  - Developing new products to enhance customer value
  - Focus on EV, consumable durable products etc., market which has high growth expectations
  - Carry out various de-bottlenecking activities for full capacity utilization
  - Focus on various cost reduction initiatives to enhance profitability

# THANK YOU