(FORMERLY KNOWN AS STYROLUTION ABS (INDIA) LIMITED)

INVESTOR PRESENTATION Q4 2016-17 (January-March)



Disclaimer

This presentation has been prepared by INEOS Styrolution India Ltd. (the "Company") solely for your information and may not be taken away, distributed, reproduced, or redistributed or passed on, directly or indirectly, to any other person (whether within or outside your organization or firm) or published in whole or in part, for any purpose by recipients directly or indirectly to any other person. By accessing this presentation, you are agreeing to be bound by the trailing restrictions and to maintain absolute confidentiality regarding the information disclosed in these materials. The Company may alter, modify or otherwise change in any manner the contents of this presentation, without obligation to notify any persons of such change or changes. This presentation and its contents are should not be copied, published, reproduced or disseminated in any manner.

This presentation may contain certain forward looking statements within the meaning of applicable securities law and regulations. These statements include descriptions regarding the intent, belief or current expectations of the Company or its directors and officers with respect to the results of operations and financial condition of the Company. Such forward-looking statements are not guarantees of future performance and involve risks and uncertainties, and actual results may differ from those in such forward-looking statements as a result of various factors and assumptions which the Company believes to be reasonable in light of its operating experience in recent years. Many factors could cause the actual results, performances, or achievements of the Company to be materially different from any future results, performances, or achievements. Significant factors that could make a difference to the Company's operations include domestic and international economic conditions, changes in government regulations, tax regime and other statutes. In addition, please note that the date of this presentation is mentioned at the beginning of the presentation, and any forward-looking statements contained herein are based on assumptions that we believe to be reasonable as of this date. The Company does not undertake to update any forward-looking statements that may be made from time to time by or on behalf of the Company unless it is required by law.

In no event shall Styrolution or its directors or management, be responsible to any person or entity for any loss or damage, whether direct, indirect, incidental, consequential or otherwise, arising out of access or use or dissemination of information contained in this presentation, including, but not limited to, loss of profits.

Continue...



Disclaimer

No representation, warranty, guarantee or undertaking (express or implied) is made as to, and no reliance should be placed on, the accuracy, completeness or correctness of any information, including any projections, estimates, targets and opinions, contained herein, and no liability whatsoever is accepted as to any errors, omissions or misstatements contained herein and, accordingly, none of the Company, its advisors and representative and any of its or their affiliates, officers, directors, employees or agents, and anyone acting on behalf of such persons accepts any responsibility or liability (in negligence or otherwise) whatsoever arising directly or indirectly from this presentation or its contents or otherwise arising in connection therewith.

Readers must make their own assessment of the relevance, accuracy and adequacy of the information contained in this presentation and must make such independent investigation as they may consider necessary or appropriate for such purpose. Any opinions expressed in this presentation are subject to change without notice and past performance is not indicative of future results. By attending this presentation you acknowledge that you will be solely responsible for your own assessment of the market and the market position of the Company and that you will conduct your own analysis and be solely responsible for forming your own view of the potential future performance of the Company's business.

This presentation is not for publication or distribution or release in any country where such distribution may lead to a breach of any law or regulatory requirement. The information contained herein does not constitute or form part of an offer or solicitation of an offer to purchase or subscribe for securities for sale. The distribution of this presentation in certain jurisdictions may be restricted by law and persons into whose possession this presentation comes should inform themselves about and observe any such restrictions. None of the Company's securities may be offered or sold in the United States without registration under the U.S. Securities Act of 1933, as amended, except pursuant to an exemption from registration therefrom.

This disclaimer clause and any claims arising out of the use of the information from this presentation shall be governed by the laws of India and only the courts in Vadodara, and no other Courts, shall have jurisdiction over the same. By accessing this presentation, the reader accepts this.



Notes

- These statements have been prepared in accordance with the Companies (Indian Accounting Standards) Rules, 2015 (Ind AS) prescribed under Section 133 of the Companies Act, 2013 and other recognised accounting practices and policies to the extent applicable. Beginning April 1, 2016, the Company has for the first time adopted Ind AS with a transition date of April 1, 2015 and the impact has been given in opening reserves of that date. March 31, 2016 results have been restated accordingly.
- Pursuant to the Court approved Scheme of Amalgamation, Styrolution India Private Limited ('SIN') has been amalgamated with the Company w.e.f. the appointed date of April 1, 2015. The Company has followed the 'Pooling of Interest method' as per the court approved Scheme of Amalgamation for the accounting of Assets and Liabilities of SIN. Figures published under IGAAP for the quarter ended March 31, 2016 included 12 months figures of SIN on account of amalgamation. To give effect of amalgamation from April 1, 2015, figures for quarter ended March 31, 2016 published under IGAAP have been restated.
- The figures for the previous periods have been regrouped wherever necessary.
- Segment Information :

Segment reporting in financial results: Based on the "management approach" as defined in Ind AS 108 - 'Operating Segments', the Chief Operating Decision Maker (CODM), as represented by Chairman, Managing Director and CFO, evaluates the Company's performance and allocates resources based on an analysis of various performance indicators by business segments. The accounting principles used in the preparation of these financial results are consistently applied to record revenue and expenditure in individual segment.





Executive summary

Company information

Financial review

Outlook 2017



Executive summary

Jan-Mar 17 & YTD Performance summary	 Profit Before Tax (PBT) increased to 388 Mio INR in Jan-Mar 17 compared to 273 Mio INR in Jan-Mar 16 and 92 Mio INR in Oct-Dec 16. YTD Apr 16-Mar 17 PBT increased to 1,003 Mio INR compared to 602 Mio INR in the corresponding previous year's period. This increase in PBT was mainly driven by better margins and inventory gain.
Jan-Mar 17 Market update	 Market recovered in current quarter after the impact of demonetization in previous quarter. Improved in utilization rates for Automotive and Household industries as compared to previous quarter.
Jan-Mar 17 Business update	 Specialties growth in focus industries of Automotive, Household and Electronics was in line with market. We had a planned shutdown in this period.



INEOS Styrolution at a glance

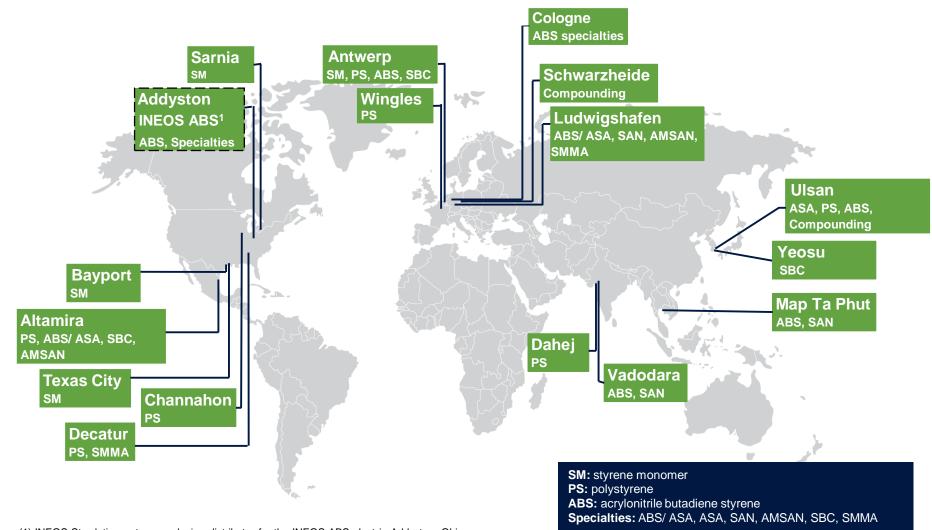


STYROLUTION Driving

Driving Success. Together.

Global reach and proximity

to customer markets



(1) INEOS Styrolution acts as exclusive distributor for the INEOS ABS plant in Addyston, Ohio.

INEOS STYROLUTION

INEOS Styrolution (India) Limited Footprint in India





Nandesari

- Graft rubber 27 kt/a
- Compounding 14 kt/a
- 45,000 m²

Katol

- SAN 100 kt/a
- 45,000 m²



Moxi
- Compounding 66 kt/a

- 37,700 m²



Dahej

- GPPS 38 kt/a; HIPS 40kt/a
- 227,286 m²



Moxi - R&D Centre



Kandla - Shore tanks - 11 tanks, 13.2 km²



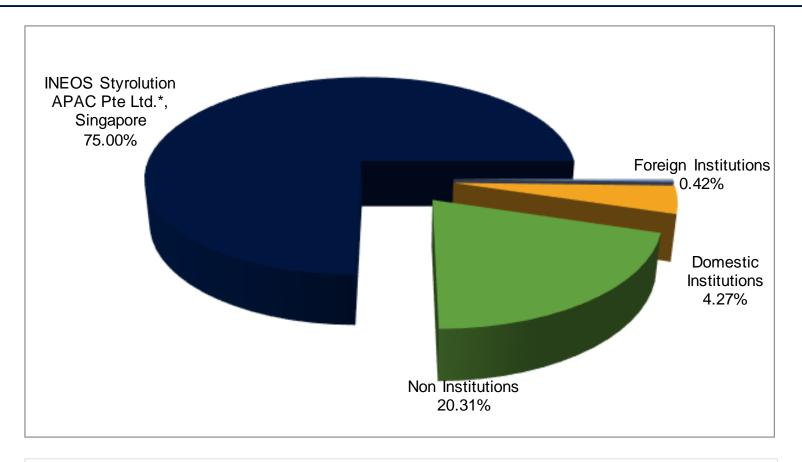
Lamba, Dhank, Pransla -Windmills - 40 wind turbines

- 8.6 MW



Shareholding pattern

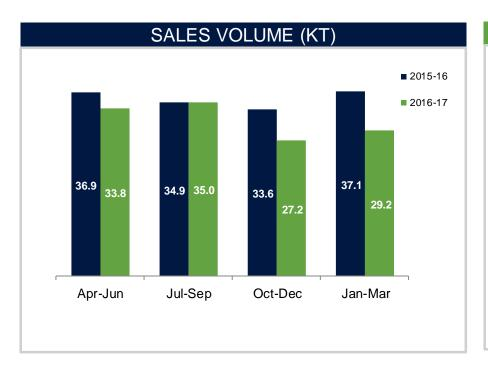
as at March 31, 2017

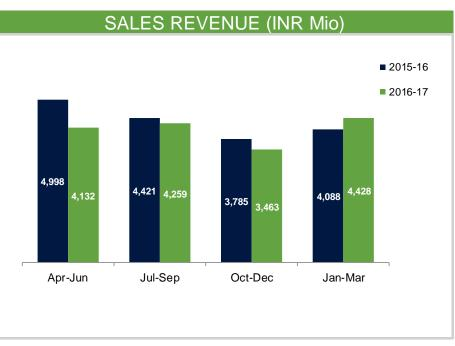


* INEOS Styrolution APAC Pte Ltd. formerly known as Styrolution South East Asia Pte Ltd.



Sales performance





- Sales volume increased as market recovered from demonetization.
- Sales revenue increased due to increase in prices of basic raw material and international finished goods.
- Continued to optimize product mix to improve the business.



Q4 2016-17 (Jan-Mar) results highlights

(Unit : INR Mio except volumes & EPS) % vs % vs **Particulars** Jan-Mar 17 Oct-Dec 16 Jan-Mar 16 Oct-Dec 16 Jan-Mar 16 Volumes (kt) 29.2 27.2 37.1 7.5 -21.3 Sales Revenue 4,428 3,463 4,088 27.8 8.3 Other Income 77 74 157 4.4 -51.0 Cost of goods sold 2,844 1.2 2,285 2,811 24.4 Excise Duty 517 411 455 25.7 13.6 **Depreciation & amortization** 63 63 67 0.0 -6.3 Other expenses 693 685 639 1.1 8.4 Profit before tax 388 320.4 92 273 42.1 Profit after tax 297 54 265 448.1 11.8 Other comprehensive income -1.1 -2.0 0.04 -103.2-101.8 Total comprehensive income 297 53 263 459.9 12.7 EPS (Rs.) 16.88 3.08 15.10 448.1 11.8

• Increase in profit before tax was mainly driven by better margins and inventory gain.

Financial review

YTD 2016-17 (Apr-Mar) results highlights

(Unit : INR Mio except volumes & EP				
Particulars	Apr 16-Mar 17	Apr 15-Mar 16	% vs Apr 15-Mar 16	
Volumes (kt)	125.2	142.5	-12.2	
Sales Revenue	16,282	17,293	-5.8	
Other Income	451	488	-7.7	
Cost of goods sold	10,929	12,151	-10.1	
Excise Duty	1,868	1,914	-2.4	
Depreciation & amortization	253	272	-7.1	
Other expenses	2,680	2,841	-5.7	
Profit before tax	1,003	602	66.5	
Profit after tax	693	638 [*]	8.5	
Other comprehensive income	-4.5	-6.7	-33.7	
Total comprehensive income	688	632	9.0	
EPS (Rs.)	39.40	36.30	8.5	

* Apr 15–Mar 16 : Profit after tax includes tax credit of 188 Mio INR pertaining to Styrolution India Private Limited consequent to amalgamation with the company w.e.f. April 1, 2015.

INEOS STYROLUTION

Financial review

Balance sheet

			(U	nit : INR Mio
	Particulars	As at March 31, 2017	As at March 31, 2016	As at April 1, 2015
I ASSETS				
1 Non-current	assets			
(a) Property,	plant and equipment	2,190.39	2,412.15	2,653.37
(b) Capital wo	ork in progress	176.89	21.32	1.98
(c) Financial	assets			
(i) Invest	ments	8.54	5.19	5.00
(ii) Loans		1.03	0.79	0.78
(iii) Other	financial assets	55.66	55.59	56.55
(d) Non-curre	nt tax assets	258.50	296.32	196.44
(e) Other non	-current assets	39.32	31.55	32.13
Total nor	-current assets	2,730.31	2,822.91	2,946.25
2 Current asse	ts			
(a) Inventories	3	3,200.35	1,922.76	2,118.00
(b) Financial	assets			
(i) Trade i	eceivables	2,275.06	2,240.06	2,645.58
(ii) Cash a	nd cash equivalents	158.21	245.05	198.8
(iii) Bank I	balance other than (ii) above	2.89	2.68	2.48
(iv) Loans		2.47	2.38	2.71
(c) Other curr	ent assets	2,182.72	2,016.34	2,117.84
Total cur	rent assets	7,821.70	6,429.28	7,085.42
TOTAL A	SSETS	10,552.01	9,252.19	10,031.68



Financial review

Balance sheet

			(U	nit : INR Mio)
	Particulars	As at March 31,	As at March 31,	As at April 1,
		2017	2016	2015
п	EQUITY AND LIABILITIES			
1	Equity			
	(a) Equity share capital	175.86	175.86	175.86
	(b) Other equity	5,694.63	5,090.95	4,551.83
	Total equity	5,870.48	5,266.81	4,727.68
2	Non-Current liabilities			
	(a) Financial liabilities	16.34	11.34	5.67
	(b) Provisions	5.20	5.20	5.20
	(c) Employee benefit obligations	38.23	30.59	22.62
	(d) Deferred tax liabilities (net)	224.90	181.54	225.07
	Total non-current liabilities	284.67	228.68	258.55
3	Current liabilities			
	(a) Financial liabilities			
	(i) Borrowings	2,088.66	1,698.09	1,696.14
	(ii) Trade payables	1,667.70	1,570.94	2,966.63
	(iii) Other financial liabilities	568.81	433.93	308.09
	(b) Employee benefit obligations	12.60	10.69	13.80
	(c) Current tax liabilities	21.29	-	-
	(d) Other current liabilities	37.80	43.05	60.80
	Total current liabilities	4,396.86	3,756.71	5,045.45
	Total liabilities	4,681.53	3,985.39	5,303.99
	TOTAL EQUITY AND LIABILITIES	10,552.01	9,252.19	10,031.68

INEOS Styrolution

Segment revenue & results

Q4 2016-17 (Jan-Mar) results highlights

(Unit : INR Mio)

				V -	
Particulars	Jan-Mar 17	Oct-Dec 16	Jan-Mar 16	% vs Oct-Dec 16	% vs Jan-Mar 16
1. Segment revenue					
(Revenue from operations)					
(a) Specialties	3,351	2,548	2,726	31.5	22.
(b) Polystyrene	1,076	915	1,362	17.6	-21.
(c) Others	66	68	153	-3.7	-57.
Total	4,493	3,532	4,241	27.2	5.
2. Segment results					
(Segment profit before interest and tax)					
(a) Specialties	372	155	221	139.9	68.
(b) Polystyrene	67	-24	64	379.4	4.
(c) Others	13	5	22	165.1	-41.
Total segment profit before interest and tax	452	136	307	231.9	47.
(i) Interest expense	19	15	18	29.8	7.
(ii) Interest income	3.9	0.1	0.9	5,203	340.
(iii) Other unallocable expenditure (Net of income)	49	29	17	67.3	185.
Profit before tax	388	92	273	320.4	42.



Segment revenue & results

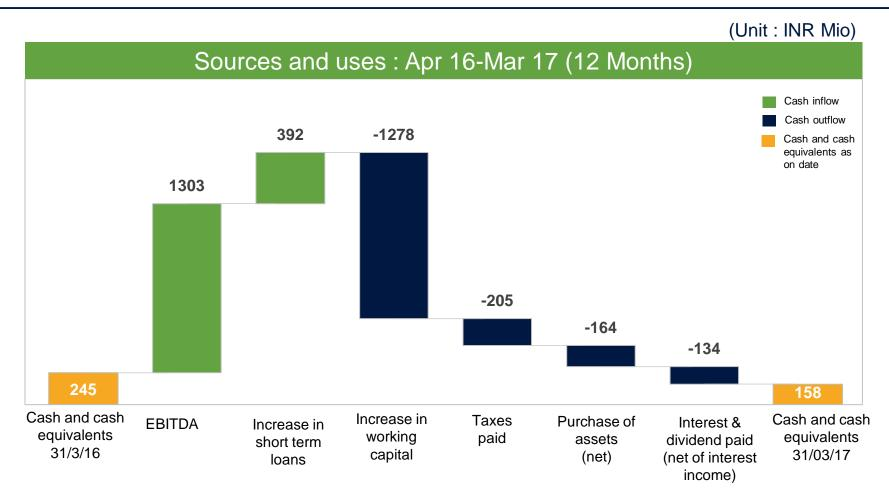
YTD 2016-17 (Apr-Mar) results highlights

		(U	Init : INR Mio)
Particulars	Apr 16-Mar 17	Apr 15-Mar 16	% vs Apr 15-Mar 16
1. Segment revenue			
(Revenue from operations)			
(a) Specialties	11,683	11,942	-2.2
(b) Polystyrene	4,599	5,351	-14.1
(c) Others	410	461	-11.1
Total	16,692	17,753	-6.0
2. Segment results			
(Segment profit before interest and tax)			
(a) Specialties	1,118	784	42.6
(b) Polystyrene	74	97	-23.5
(c) Others	28	33	-13.8
Total segment profit before interest and tax	1,220	913	33.5
(i) Interest expense	61	98	-37.8
(ii) Interest income	14	9	50.0
(iii) Other unallocable expenditure (Net of income)	170	222	-23.6
Profit before tax	1,003	602	66.5

INEOS STYROLUTION

Financial profile

Sources and uses of cash and cash equivalents for the period Apr 16 to Mar 17



• Short-term increase in working capital driven by demonetization.



Outlook 2017

Assumptions for 2017

- We expect the new budget to enhance consumer spending.
- We expect a positive buying behavior by the consumers post demonetization.
- No major impact expected from implementation of GST.
- We do not expect abnormal movement in currency rates and raw material prices.

Target 2017

- Continue to strengthen our position in specialties, drive product mix to maximize margins and addition of new grades to our product portfolio.
- Continue to optimize distribution network through third party logistics.
- Ensure stable operations.
- Successful GST transition.



THANK YOU



Driving Success. Together.