

PRESS MEET Q1 FY15



Dr. Reddy's Laboratories Limited July 30, 2014





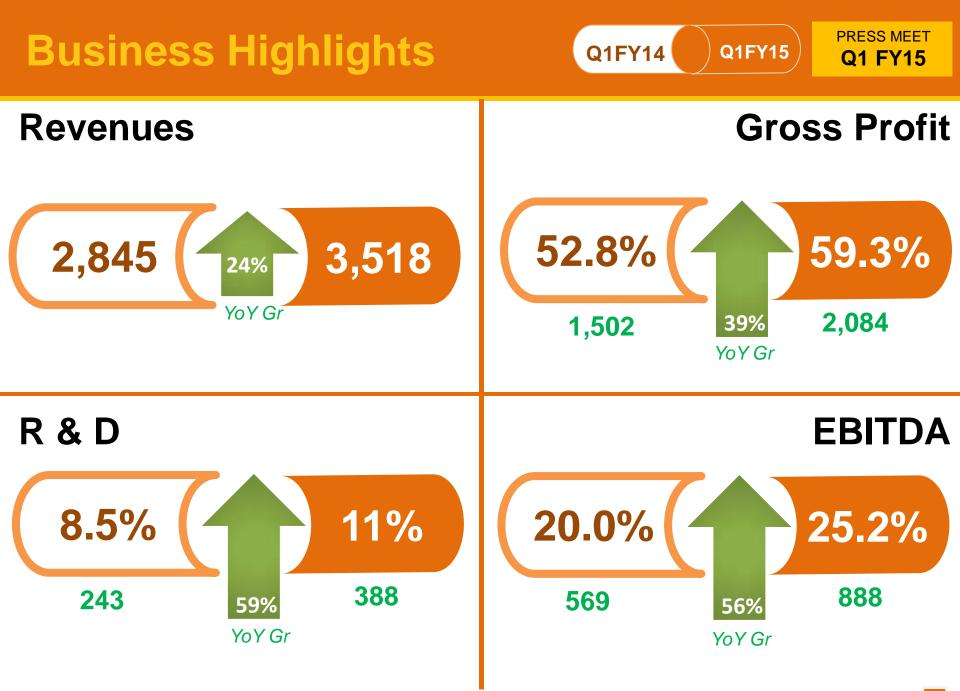






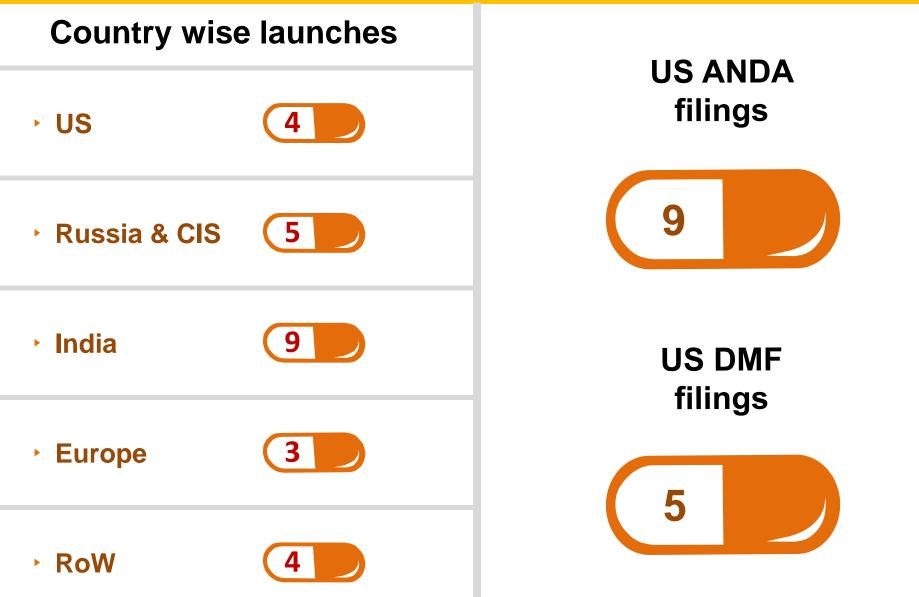




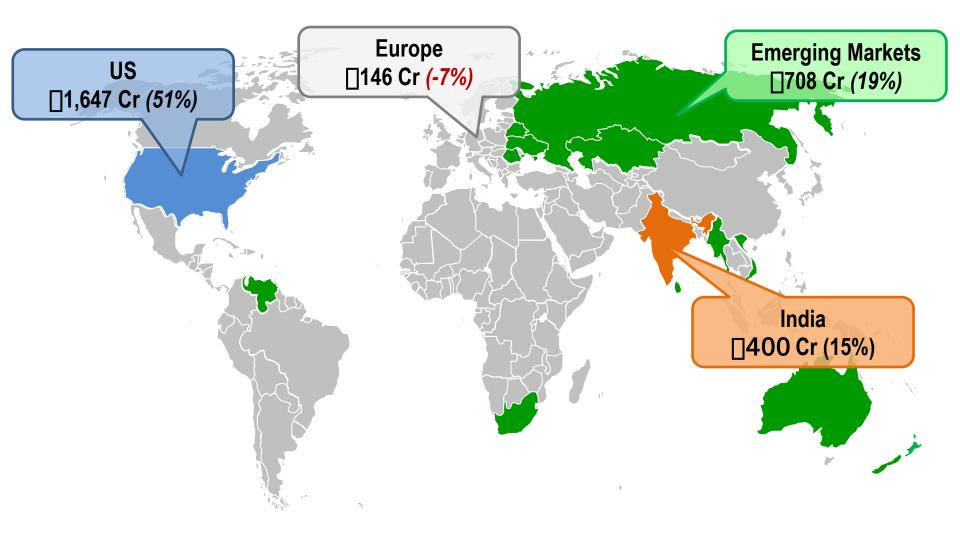


Launches & filings





Global Generics: []2,900 Cr (32% YoYGr)



PRESS MEET

Q1 FY15

Global Generics: US

PRESS MEET Q1 FY15

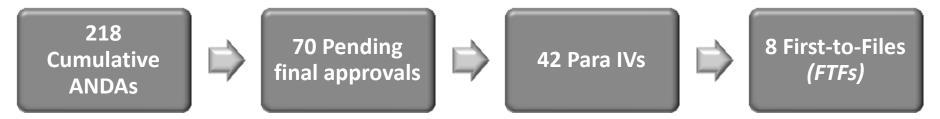


Market Share – Key Products

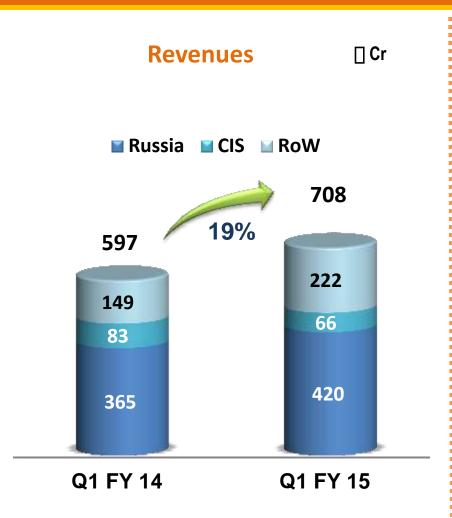
Product	March	May
Decitabine	58%	66%
Azacitidine	44%	44%
Zoledronic acid (5mg/100ml)	60%	62%
Ziprasidone	20%	38%
Metoprolol	16%	17%
Divalproex ER	9%	11%

Source: IMS total market share

ANDA Pipeline



Global Generics: Emerging markets



RUSSIA

- IMS YTD May: Growth faster than the market, both in unit and value terms: Improved by 1 rank, from 17th to 16th
- IMS OTC YTD May: 3rd fastest growing OTC company in Top 25 (volume wise) with a growth rate of 24% against a market growth of 1.5%
- OTC revenues grew 22.3% YoY

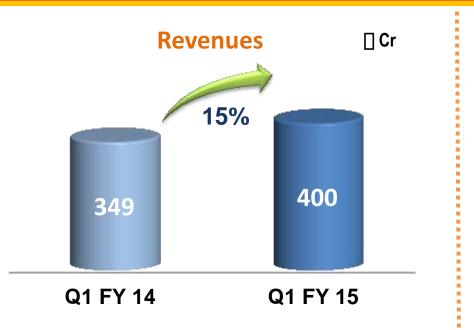
RoW

 Venezuela: Revenues grew by 107% YoY in constant currency (76% unit growth against market growth of 7%)

PRESS MEET

Q1 FY15

Global Generics: India



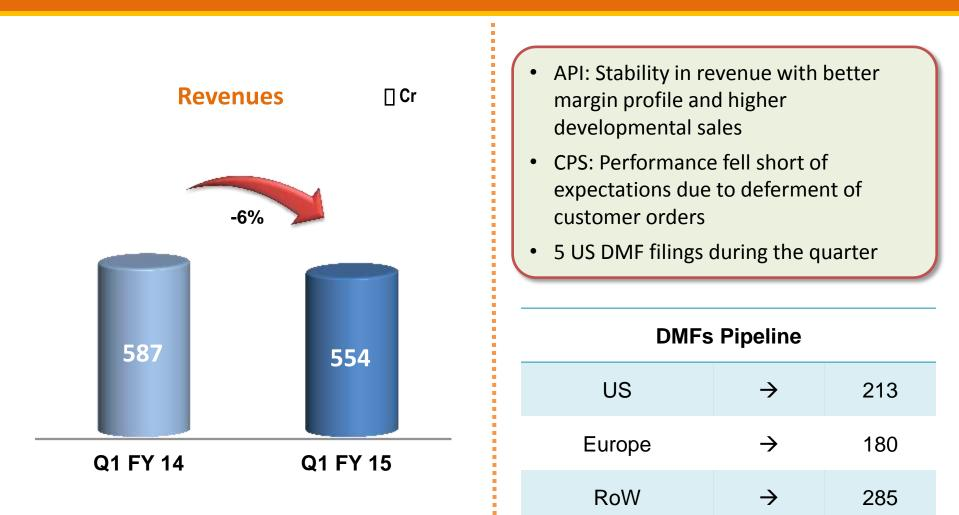
- Second successive quarter of encouraging above industry growth
- Healthy volume expansion in our focus brands
- IMS MAT June 2014 growth of 9.6% vs IPM growth of 9.4%
- 9 new products launched in the quarter

Key Product launches



PSAI

PRESS MEET Q1 FY15



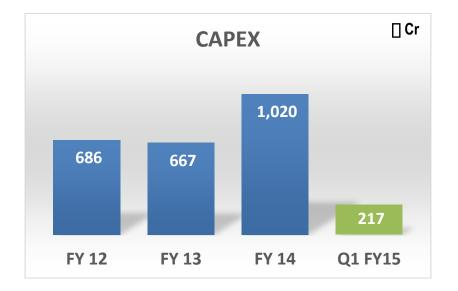
Cumulative

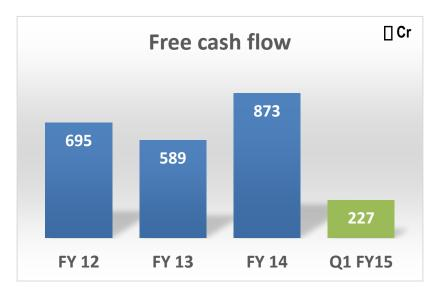
 \rightarrow

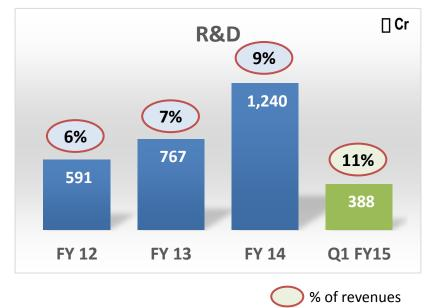
678

CAPEX, R&D & Free cash-flows

PRESS MEET Q1 FY15







Net Debt/Equity ratio (June 2014)





P&L – Q1 FY 15

			□ Cr
Particulars	Q1 FY15	Q1 FY14	Gr%
Revenues	3,518	2,845	24%
Gross Profit	2,084	1,502	39%
% to revenues	59.3%	52.8%	
SG&A	1,068	879	21%
% to revenues	30.4%	30.9%	
R&D	388	243	59%
% to revenues	11.0%	8.5%	
EBITDA	888	569	56%
% to revenues	25.2%	20.0%	
PAT	550	361	52%
% to revenues	15.6%	12.7%	

©2014 Dr. Reddy's Laboratories Limited. All Rights Reserved.

Key Balance Sheet Items

		🛛 Cr
Particulars	Jun'14	Mar'14
Cash, cash equivalents & other investments	3,295	3,353
Trade & other receivables	3,611	3,304
Inventories	2,532	2,399
Property, plant & equipment	4,535	4,442
Loans & borrowings (current & non current)	4,182	4,474
Trade & other payables	1,064	1,050
Equity	9,673	9,080





LIFE.RESEARCH.HOPE

THANK YOU

©2014 Dr. Reddy's Laboratories Limited. All Rights Reserved.