

10 November 2021

Corporate Service Department	The Listing Department
BSE Limited	National Stock Exchange of India Ltd
25 th Floor, Phiroze Jeejeebhoy Towers,	Exchange Plaza, Plot no. C/1, G Block,
Dalal Street, Mumbai 400 001	Bandra-Kurla Complex, Bandra (E)
	Mumbai 400 051
Scrip: Equity 500135.	Trading Symbol: EPL
NCDs 960308, 960310 & 960311.	

Ref.: EPL Limited

Sub.: Investors notes/updates with respect to the Unaudited Financial Results for the quarter and half year ended 30 September 2021.

Dear Sirs,

Please find attached copy of the Investors notes/updates as mentioned in the subject line.

We request you to kindly take note of the aforesaid and acknowledge receipt.

Thanking You

Yours faithfully For EPL Limited




Suresh Savaliya SVP - Legal & Company Secretary

Encl.: As above

Filed Online

Registered Office P.O. Vasind, Taluka Shahapur, Dist. Thane 421604, Maharashtra Tel: +91 9673333971/9882 CIN: L74950MH1982PLC028947 complianceofficer@eplglobal.com







(Formerly known as Essel Propack Limited) Q2FY22 Earnings Presentation



Safe Harbour

Certain statements in this presentation concerning our future growth prospects are forward-looking statements. The Company cautions that, by their nature, forward-looking statements involve risks and uncertainties that could cause actual results to differ materially from those in such forward-looking statements. The risks and uncertainties relating to these statements include, but are not limited to, risks and uncertainties regarding fluctuations in earnings, our ability to manage growth, intense competition in packaging industry including those factors which may affect our cost advantage, wage increases, our ability to attract and retain highly skilled professionals, time and cost overruns on fixed-price, fixed-time frame contracts, client concentration, industry segment concentration, our ability to manage our operations, reduced demand for packaging products in our key focus areas, our ability to successfully complete and integrate potential acquisitions, liability for damages on our service contracts, the success of the companies in which is EPL (Formerly known as Essel Propack Limited) has made strategic investments, withdrawal of governmental fiscal incentives, political instability and regional conflicts, legal restrictions on raising capital or acquiring companies, and unauthorized use of our intellectual property and general economic conditions affecting our industry. The Company does not undertake to update any forward-looking statements that may be made from time to time by or on behalf of the Company.



EPL 2.0

Market <u>Leading</u> Revenue <u>Growth</u> and <u>Capital Efficient, Consistent</u> Earnings <u>Growth</u>



EPL - Executive summary Q2FY22

- **1** Double digit revenue growth of 12.8% y-o-y contributed by AMESA, EAP and Americas.
- 2 Delivered sequential margin expansion by 20 bps, despite pressure on RM prices and supply chain challenges.
- 3 Continued supply chain disruption, with raw material and freight costs hardening.
- **EPL partners with Oral MNC in Asia for supply of tubes using 100% recyclable Platina laminate.**





(INR million)

Q2FY22 Consolidated Financial Highlights

Revenue from Operations EBITDA and EBITDA Margins EBIT and EBIT Margins 14.2% 8,701 21.7% 18.3% 11.2% 1,092 7,713 972 1,670 1.594 -4.6% -11.0% 12.8% -3.8% Q2FY21 Q2FY22 Q2FY21 **Q2FY22 Q2FY21** Q2FY22 PAT¹ and EPS (INR) Net Debt and Net Debt/ LTM EBITDA ROCE² 2.12 0.39x 0.59x 1.61 21.4% 3,569 670 19.7% 507 2,332 -24.3% -173 bps -12.2% Q2FY22 **Q2FY21 Q2FY22** Q2FY21 Q2FY21 **Q2FY22** Adjusted growth % Includes INR 1675 mm of cash proceeds paid for Creative

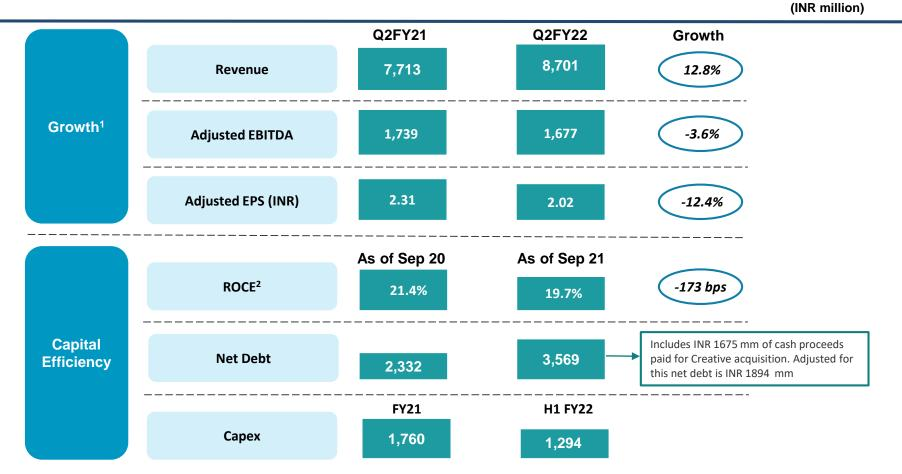
- **Delivered 12.8% revenue growth y-o-y. Comparable revenue growth at 10.0%**
- **EBITDA** margin and growth lower vs PY due to steep increase in raw material prices and freight cost increase.

acquisition. Adjusted for this, net debt is INR 1894 mm

⁽¹⁾ Excluding exceptional items (2) Return on Capital Employed, defined as EBIT / Average Capital Employed, on a trailing twelve month basis and adjusted for INR 160 mn in Sep 21 (INR 160 mn for Sep 20) of Transition Services Agreement (TSA) related expense and INR 166 mn for Sep 21 (INR 29 mn for Sep 20) of ESOP related expenses.





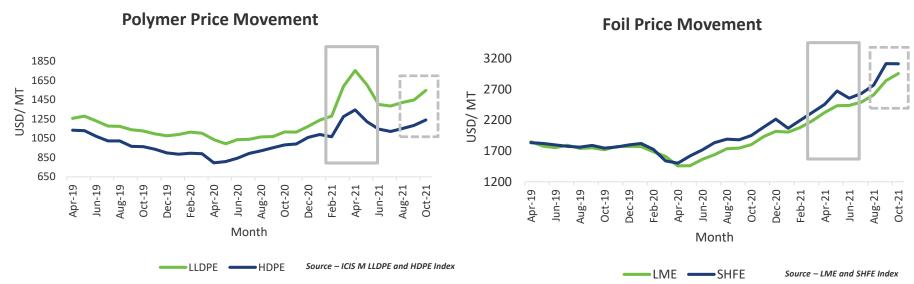


(1) Refer page 25 for details on Adjusted EBITDA and Adjusted EPS

(2) Excluding exceptional items (2) Return on Capital Employed, defined as EBIT / Average Capital Employed, on a trailing twelve month basis and adjusted for INR 160 mn in Sep 21 (INR 160 mn for Sep 20) of Transition Services Agreement (TSA) related expense and INR 166 mn for Sep 21 (INR 29 mn for Sep 20) of ESOP related expenses.



Raw Material prices remain high and volatile



Increase in RM Prices

	Q2FY22 vs Q2FY21
LLDPE	34%
HDPE	25%
LME	55%
SHFE	52%

- Overall continued increase in key RM prices:
 - Price increase driven by shipping challenges
 - Shipping constraints caused a few polymer plants across the globe to shut down, creating supply-demand mismatch
 - India-specific issues due to regulatory changes in polymer imports resulted in further price increases



Comprehensive mitigation plan to combat input inflationary pressures

Judicious Price Increases

- Contractual pass-through in long term contracts has a 3-month lag
- > Price corrections being negotiated across geographies to offset the raw material price increase

2 Cost Productivity Initiatives: Project Phoenix

- "Modern Times": Improving manufacturing efficiency through automation
- Increased in-house manufacturing of caps and closures
- Scrap and wastage reduction
- Rationalization of energy consumption

3 Mix Improvement

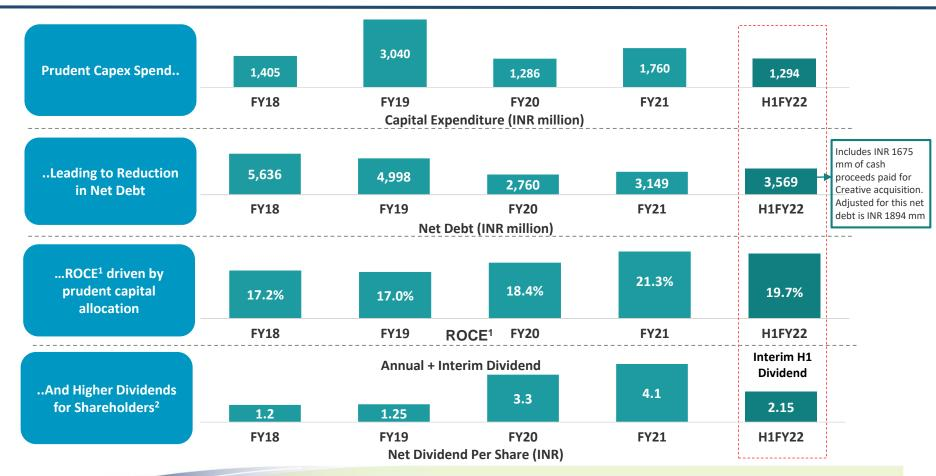
Focus on higher-profit segments and value-added offerings



Delivered sequential margin expansion by <u>20 bps</u>, despite RM and freight inflation



Continued Focus on Capital Efficiency



(1) Excluding exceptional items (2) Return on Capital Employed, defined as EBIT / Average Capital Employed, on a trailing twelve-month basis and adjusted for INR 160 mn in Sep 21 (INR 160 mn for Sep 20) of Transition Services Agreement (TSA) related expense and INR 166 mn for Sep 21 (INR 29 mn for Sep 20) of ESOP related expenses.



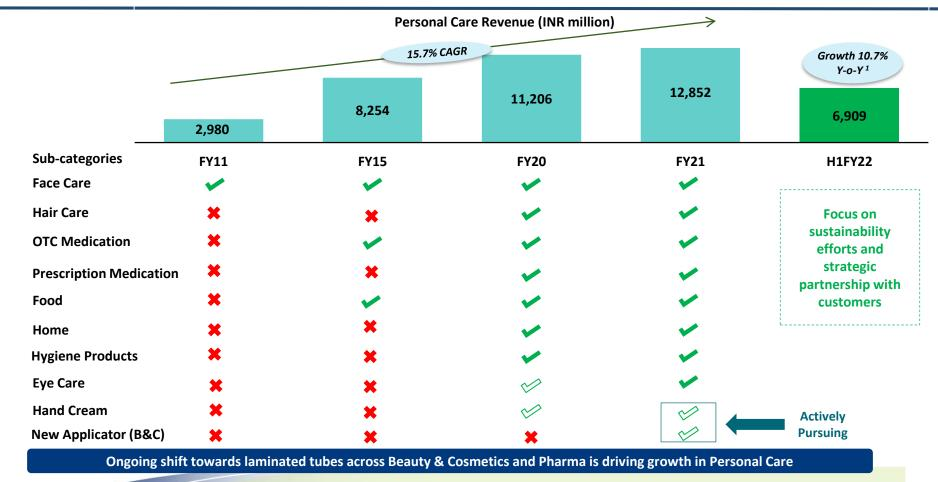
Delivered strong progress across all our identified levers

- Accelerated growth in Personal Care
- Continued leadership in Oral Care
- Improved Performance in Europe
- Industry leadership in eco-friendly solutions





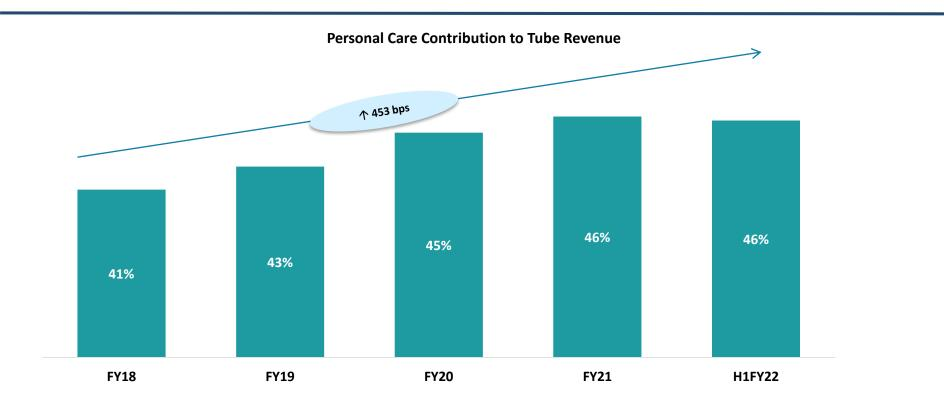
Personal Care has grown at a 15.7% CAGR Over the Last Ten Years and Continues to be the Growth Driver for EPL



(1) Growth pro-forma for shutdown of Russia manufacturing operations



Personal Care Contribution stood at 46% in H1FY22



Personal care contribution held in H1FY22.



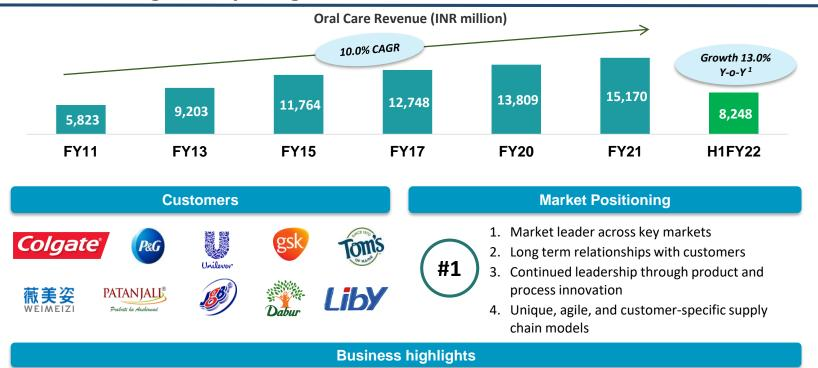
Delivered strong progress across all our identified levers

- Accelerated growth in Personal Care
- Continued leadership in Oral Care
- Improved Performance in Europe
- Industry leadership in eco-friendly solutions





EPL has Established Global Leadership in Oral Care with the Segment Demonstrating Steady Long-Term Revenue Growth at a CAGR of 10.0%



- 1. Wallet share gain with marquee global consumer companies. Global major added in Europe.
- 2. Market share gain from regional players in China.
- 3. Travel and sample tubes recovery leading to Oral care growth in Americas.
- 4. Converted and commercialized two brands with sustainable Platina Tubes for biggest partner in India.



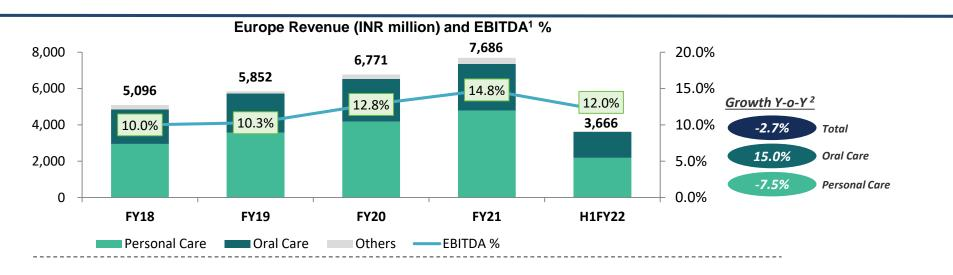
Delivered strong progress across all our identified levers

- Accelerated growth in Personal Care
- Continued leadership in Oral Care
- Improved Performance in Europe
- Industry leadership in eco-friendly solutions





Europe: strong growth in Oral Care; offset by temporary challenges in Personal Care



- Strong Oral Care growth driven by recent key customer wins in Europe. EPL now serves all major Oral Care players in the region.
- Europe Personal Care category revenue temporarily impacted by Covid; no wallet share loss.
- Sequentially revenue grew by 5.5%.
- Raw material inflation, labor absenteeism and lower revenue impacted margins.
- Business development pipeline is strong.

Adjusted for ESOP Cost
 Growth pro-forma for shutdown of Russia manufacturing operations



Delivered strong progress across all our identified levers

- Accelerated growth in Personal Care
- Continued leadership in Oral Care
- Improved Performance in Europe
- Industry leadership in eco-friendly solutions





Sustainability: An Intrinsic Value at EPL



Platina laminated tubes fully recyclable in HDPE bottle stream

- Recognized and certified by APR / RecyClass / Cyclos
- Widest thickness range of tubes offering: 220u 350u
- Designed to incorporate > 50% Green "Sustainably Sourced PE"
- Designed to incorporate > 30% PCR resins







Sustainability : "Leading the Pack"

<u>Platina Pro</u> – Next-gen sustainable laminated tubes

- Fully recyclable tubes in HDPE bottle stream approved by APR and RecyClass
- Enhanced haptics
- Enhanced chemical resistance
- Enhanced flavor barrier

Etain tubes with **Post Consumer Recycled** (PCR) resin content

- Eco-friendly tube from EPL with up to 30%
 PCR content in the tube wins the prestigious
 ETMA "Tube of the Year" Award 2020
- Successfully launched laminated tubes with up to 50% PCR content

Building a portfolio through industry-leading pipeline

- Platina vision
- Platina me
- ▶ Platina shine
- Platina pcrmax
- Platina biomax









Platina Success Story with CP



20

EPL Partners With Colgate-Palmolive

Colgate

Vedshåkti

Ahmedabad, EPL Limited (formerly Known as Essel This innovation was enabled Propack Limited), the world's via EPL's Association of Plastic largest specialty packaging Recyclers,

company, today announced that they have partnered with Colgate-Palmolive India, one of the largest oral care brands to produce Recyclable Platina Toothpaste Tubes in India, This first set of recyclable tubes is the starting point for converting to 100% recyclable tubes for Colgate-Palmolive.

EPL, market leader in the tube packaging sector, is committed to bringing world-class packaging tube

innovation to address growing requirements of customers on sustainability. EPL has innovated the first-of-its-kind Recyclable Platina Tubes for Colgate-Palmolive, keeping in mind superior functionality and no-compromise on key product attributes and efficacies. EPL is grateful to partner with Colgate-Palmolive which is the first oral care brand in India to launch such an initiative nationally USA(APR)

approved 100% recyclable and fully recyclable Platina Tubes to pack Colgate Active Salt and Colgate Vedshakti, with other brands in the portfolio to follow. Speaking on this occasion, Deepak Ganjoo, President AMESA, EPL Limited, said, "We are proud partners to Colgate-Palmolive India for many decades and the relationship has enabled us to create path-breaking firsts which are visible via

such first-ever conversions to recyclable tubes. (19-8)



Platina Success Story with CP

	Key Customer Challenges	EPL Offered A Better Product	Impact
Committed Partner of Colgate Palmolive to drive their sustainability agenda	 To meet CP's sustainability commitment of driving 100% conversion to recyclable packaging format Requirement of meeting the functional properties using thinner webs 	 EPL's Platina solution allows CP to pack its wide flavoured products in an optimal and safe packaging Ensuring necessary barrier properties are maintained throughout the entire life cycle of the product 	Improved confidence and higher conversions to recyclable formats by other brands



Colgate Active Salt

EPL partners with Colgate-Palmolive to create first-ever recyclable toothpaste tubes

ANI | Updated: Sep 01, 2021 13:58 IST

"EPL, market leader in the tube packaging sector, is committed to bringing world-class tube packaging innovation to address growing requirements of customers on sustainability. EPL has innovated the firstof-its-kind Recyclable Platina Tubes for Colgate-Palmolive, keeping in mind superior functionality and no-compromise on key product attributes and efficacies."



Corporate Social Responsibility

Our Vision: Greening Lives



🎢 Focus area:

EPL's CSR Strategy is focused on Sustainability and Sustainable Development with core values of Prosperity, Balance & Harmony, Vitality, Regeneration & Renewal, and Invigoration

Q.

Governance:

CSR Board Committee reviews all the activities. In addition to this all the CSR activities are governed by a 5 member CSR Governing Council comprising senior leaders of EPL

1. Green communities:

EPL has initiated waste management program to encourage and facilitate cleaner and greener environment. Pilot project initiated in Vasind

2. Skill Development Program:

EPL has initiated a skill development program to train apprentice with diverse skillset thereby improving their employability



Looking Ahead

- 1 Committed to deliver double-digit revenue growth for second consecutive year.
- 2 Input inflation notably, key raw materials and freight costs continue to harden and remain a concern. Prioritizing services to customers over cost.
- 3 A comprehensive mitigation plan underway including further price increases, product mix improvement and cost optimization initiatives.
- 4 Sustainability is core and central to our strategy. It is the biggest source of competitive advantage.
- 5 We are committed to delivering market-leading revenue growth and capital-efficient, consistent earnings growth.







Appendix



Q2FY22: Adjusted EBITDA declined 3.6% & Adjusted PAT declined 12.3% Y-o-Y

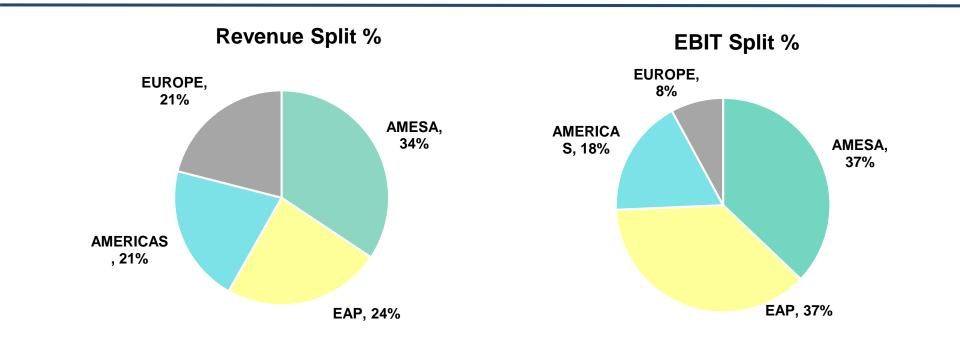
(INR million)

Adjustments	EBITDA	PAT ¹
Reported Q2FY22 numbers	1,594	507
TSA ² related expenses	+40	+30
ESOP related cost	+39	+39
One off asset revaluation / write down by Associate company	-	+59
One time acquisition/ merger related costs	+4	+4
Adjusted Q2FY22 numbers	1,677	639
Reported Q2FY21 numbers	1,670	670
• TSA ² related expenses	+40	+30
ESOP related cost	+29	+29
Adjusted Q2FY21 numbers	1,739	729
Like for Like Y-o-Y Growth (%)	-3.6%	-12.3%

(1) PAT excluding exceptional items; 2) Transition Services Agreement



Q2FY22 Regional Performance – 1/2



- Revenue grew by 12.8% Y-o-Y, majorly driven by AMESA, EAP and AMERICAS.
- Strong business pipeline across regions to enable continued growth momentum
- Operating margin impacted due to steep increase in raw material prices and freight cost increase



(INR million)

Q2FY22 Regional Performance – 2/2

YoY Growth Revenue **EBITDA**¹ Margin AMESA 3,075 18.3% 679 22.1% EAP 2,136 11.9% 476 22.3% Americas 1,860 21.6% 284 15.3% Europe 1,882 -2.9% 206 10.9%

(1) EBITDA is adjusted for ESOP cost for all the regions and also TSA related cost for AMESA



Q2FY22 Performance – AMESA and EAP

(INR million)

	AM	IESA	
Particulars	Q2FY22	Q2FY21	% change
Revenue	3,075	2,599	18.3%
EBITDA	679	686	-1.0%
EBITDA %	22.1%	26.4%	
EBIT	421	447	-5.8%
EBIT %	13.7%	17.2%	
	E/	AP	
Particulars	Q2FY22	Q2FY21	% change
Revenue	2,136	1,908	11.9%
EBITDA	476	509	-6.5%
EBITDA %	22.3%	26.7%	
EBIT	352	395	-10.9%
EBIT %	16.5%	20.7%	

EBITDA and EBIT is adjusted for ESOP cost for all the regions and also TSA related cost for AMESA



Q2FY22 Performance – Americas and Europe

(INR million)


Americas			
Particulars	Q2FY22	Q2FY21	% change
Revenue	1,860	1,529	21.6%
EBITDA	284	258	9.9%
EBITDA %	15.3%	16.9%	
EBIT	172	157	9.2%
EBIT %	9.2%	10.3%	
Europe			
Particulars	Q2FY22	Q2FY21	% change
Particulars Revenue			% change -2.9%
	Q2FY22	Q2FY21	
Revenue	Q2FY22 1,882	Q2FY21 1,939	-2.9%
Revenue EBITDA	Q2FY22 1,882 206	Q2FY21 1,939 285	-2.9%

EBITDA and EBIT is adjusted for ESOP cost for all the regions.



H1FY22 Consolidated Financial Highlights

(INR million)

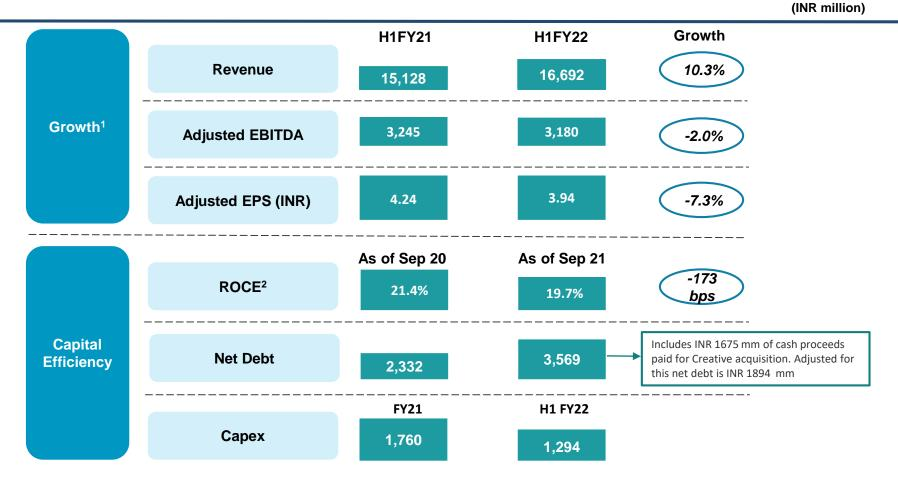


- > Delivered 10.3% revenue growth y-oy with demand outlook looks good post pandemic. Comparable revenue growth at 8.4%
- **EBITDA** margin and growth lower vs PY due to steep increase in raw material prices and freight cost increase.

⁽¹⁾ Excluding exceptional-items (2) Return on Capital Employed, defined as EBIT / Average Capital Employed, on a trailing twelve-month basis and adjusted for INR 160 mn in Sep 21 (INR 160 mn for Sep 20) of Transition Services Agreement (TSA) related expense and INR 166 mn for Sep 21 (INR 29 mn for Sep 20) of ESOP related expenses.







(1) Refer page 32 for details on Adjusted EBITDA and Adjusted EPS

⁽²⁾ Excluding exceptional items (2) Return on Capital Employed, defined as EBIT / Average Capital Employed, on a trailing twelve month basis and adjusted for INR 160 mn in Sep 21 (INR 160 mn for Sep 20) of Transition Services Agreement (TSA) related expense and INR 166 mn for Sep 21 (INR 29 mn for Sep 20) of ESOP related expenses.



H1FY22: Adjusted EBITDA declined 2.0% & Adjusted PAT declined 7.2% Y-o-Y

(INR million)

Adjustments	EBITDA	PAT ¹
Reported H1FY22 numbers	3,043	1,086
China Tax refund	-	-20
TSA ² related expenses	+80	+60
ESOP related cost	+50	+50
One off asset revaluation / write down by Associate company	-	+59
One time acquisition/ merger related costs	+7	+7
Adjusted H1FY22 numbers	3,180	1,242
Reported H1FY21 numbers	3,136	1,275
China Tax refund	-	-25
• TSA ² related expenses	+80	+60
ESOP related cost	+29	+29
Adjusted H1FY21 numbers	3,245	1,339
Like for Like Y-o-Y Growth (%)	-2.0%	-7.2%

(1) PAT excluding exceptional items; 2) Transition Services Agreement





About EPL

(Formerly known as Essel Propack Limited)




EPL: Company Overview



Note: Numbers on this page are as of 31 March, 2021. ROCE on trailing twelve month basis; adjusted for INR 160 mn of Transition Services Agreement (TSA) related expense and INR 144 mn of ESOP related expenses.



EPL Caters to Marquee Customers Across Trillion Dollar Categories





About EPL

EPL is the largest global specialty packaging company, manufacturing laminated plastic tubes catering to the FMCG and Pharma space. Employing over 3,366 people representing over 25 different nationalities, EPL functions in nine countries through 20 state of the art facilities, and is continuing to grow every year.

EPL is the world's largest laminated tube manufacturer with units operating across countries such as USA, Mexico, Colombia, Poland, Germany, Egypt, China, Philippines and India. These facilities cater to diverse categories that include brands in Oral Care, Beauty & Cosmetics, Pharma & Health, Food, and Home, offering customized solutions through continuously pioneering first-inclass innovations in materials, technology and processes.

EPL (Formerly known as Essel Propack Limited) CIN: L74950MH1982PLC028947

For further information contact: Amit Jain amit.jain@eplglobal.com













(Formerly known as Essel Propack Limited)

Top Floor, Times Tower, Kamala City Senapati Bapat Marg, Lower Parel Mumbai - 400 013, India